Yucko⁹S Dogipot Product Catalog



Product Details, Spec Sheets And Order Forms

Your Order Will Usually Be Shipped From Either Orlando, Florida Or Phoenix, Arizona Orders Processed By 10:30 AM CST Will Usually Be Shipped Out That Day Or By The Next Business Day

> We Strive To Always Process And Ship Your Order As Quickly As Possible All Orders Will Be Verified With Customer Before Order Is Shipped Product Prices Exclude Shipping

Orders Over 250 Lbs. Must Be Quoted
Orders Outside Continental USA Must Be Quoted
Clients Are Responsible For All Brokerage Fees And Custom Charges
Seller Not Responsible For Customs Delays
All Returns Are Subject To 20% Restocking Fee And All Shipping Paid By Purchaser



Yucko's, Inc

Sales: (314) 770-1500

Fax: (314) 291-7667

Email: yuckos@yuckos.com

Website: www.yuckos.com





Product Directory

Bags	3
Smart Litter Pickup Bags (Rolled) #1402	
Smart Litter Pickup Bags (Header Paks) #1402HP	
Retail Pak #1409 And Welcome Sample Pak #1408	
Smart Liner Trash Bags 10-15 Gallon Size #1404	
Smart Liner Trash Bags 33 Gallon And 55 Gallon Sizes #1404M, #1404XL	
Pet Stations	9
Aluminum Junior Pet Station With Aluminum Trash Receptacle #1003A-L	
Aluminum Junior Pet Station With Steel Trash Receptacle #1003-L	
Aluminum Mini Junior Pet Station With Aluminum Trash Receptacle	
Aluminum Mini Junior Pet Station With Steel Trash Receptacle	
Aluminum Header Pak Junior Pet Station With Aluminum Trash Receptacle #1003HPA-L	
Aluminum Header Pak Junior Pet Station With Steel Trash Receptacle #1003HP-L	
Poly Junior Pet Station #1010	
Pet Stations Without Trash Receptacles	36
Aluminum Junior Pet Station Without Trash Receptacle #1003 W	
Aluminum Mini Junior Pet Station Without Trash Receptacle #1003M W	
Aluminum Header Pak Junior Pet Station Without Trash Receptacle #1003HP W	
Poly Junior Pet Station Without Trash Receptacle #1010 W	
DogValets	44
Aluminum DogValet #1001-2	
Poly DogValets #1005-2 Forest Green, #1006-2 Sand Beige	
Junior Dispensers	51
Aluminum Junior Dispenser #1002-2	<u> </u>
Aluminum Mini Junior Dispenser #1002M-2	
Aluminum Header Pak Junior Dispenser #1002HP-2	
Poly Junior Dispenser #1007-2	
Accessories And Replacement Parts	66
Accessories And Replacement Parts	00
Trash Receptacles #1206A-L Aluminum, #1206-L Steel, #1208 Poly	
Posts #1301-P, #1302, #1304	
Single Roll Dispensers #1004-1 Aluminum, #1008-1 Poly	
Pet Signs #1203 On Leash, #1204 Off Leash	
Conversion Kit #1002HP-CK	
Pet Products	78
Bunkhouse #1703-L, #1703-XL	70
Two-In-One Table Crate #1702-M, #1702-L	
Adjustable Diner #1704-S, #1704-M, #1704-L	
Dog Bowl #1701-L	
Artificial Dog Poop #1901	
FAQ, Warranty, Terms And Conditions	80
may traitely, terms min conditions	30





DOGIPOT® Smart Litter Pickup Bags (Rolled)



#1402

DOGIPOT® SMART LITTER PICKUP BAGS™ ON A ROLL

- Item #1402
- Fits All Roll Dispensers
- 200 Bags Per Roll
- Each Roll Is In Individual Box
- Can Be Ordered In Cases Of 10, 20, Or 30 Rolls
- Clearly Printed Instructions On Each Box
- Perforated Bag Separation





Aluminum Junior #1002-2



Mini Aluminum Junior #1002M-2



Poly Junior #1007-2



Aluminum DogValet #1001-1



Sand Beige Poly DogValet #1006-2



Forest Green Poly DogValet #1005-2

Most Competitors Have Modeled Their Dispensers And Products After DOGIPOT® Products
Thus, DOGIPOT® Litter Bags Fit In All Major Brand Rolled Dispensers

Approximate Shelf Life: 1 Year Storage Recommendations:

- Keep In Original Packaging
- Keep In A Controlled Environment
- Do Not Exceed 86 °F (30 °C)
- Do Not Store In Direct Sunlight
- Use Prior To Use-By Date





#1002M-2

DOGIPOT® SMART LITTER PICKUP BAGS™ (HEADER PAKS)



DOGIPOT® SMART LITTER PICKUP BAGS™ HEADER PAK

- Item #1402HP
- Fits ANY Dispenser
- 100 bags per Header Pak
- 20 Header Paks per case
- Clearly printed instructions on each Header Pak
- Perforated tear away bag

PRODUCT DETAILS: Item #1402HP

Bag Size: 8"W x 13"L

• Thickness: 0.8 mil / 20 microns

• Bag Color: Opaque Green



Aluminum Header Pak Junior Dispenser #1002HP-4

Approximate Shelf Life: 1 Year Storage Recommendations[†]:

- Keep In Original Packaging
- Keep In A Controlled Environment
- Do Not Exceed 86 °F (30 °C)
- Do Not Store In Direct Sunlight
- Use Prior To Use-By Date

Most Competitors Have Modeled Their Dispensers And Products After DOGIPOT® Products
Thus, DOGIPOT® Litter Bags Fit In All Major Brand Hanging Dispensers

Aluminum Junior Dispensers Can Be Converted From Dispensing Rolled Litter Bags To Dispensing Header Paks!















Retail Pak #1409 And Welcome Sample Pak #1408



The Retail Pak #1409

There Are 40 Retail Paks Per Case Each Retail Pak Contains 50 Litter Bags (2,000 Litter Bags Per Case)

Retail Paks Can Be Purchased Individually

Recommended For Retail Sale Or Home Use

- In Any Retail Setting, Such As Campground Or RV Convenience Stores
- At Any Business Dog Owners Frequent, Such As Vet Offices Or Pet Stores



The Welcome Sample Pak #1408

There Are 100 Sample Paks Per Case Each Sample Pak Contains 20 Litter Bags (2,000 Litter Bags Per Case)

These Are Great Reminders Or Give-A-Ways

- In New Resident Welcome Packs
- Guests At Dog-Friendly Hotels Or Campgrounds
- Fund Raising Events
- Any Dog-Related Event



The Welcome Sample Pak



Back View Of The Retail Pak Or Welcome Sample Pak

HOW TO USE DOGIPOT® SMART LITTER PICK UP BAGS™



1. Pull the bag over your hand just like a glove.



2. Pick up your dog's waste



3. Reverse the bag



4. Tie a knot in bag and dispose of it in any trash or DOGIPOT® receptacle

Litter Bag Specifications:

- 8" Wide x 13" Tall
- Opaque Green
- .8 Mil / 20 Micron Thickness

Approximate Shelf Life: 1 Year Storage Recommendations[‡]:

- Keep In Original Packaging
- Keep In A Controlled Environment
- Do Not Exceed 86 °F (30 °C)
- Do Not Store In Direct Sunlight
- Use Prior To Use-By Date





DOGIPOT® SMART LINER TRASH BAGS™ (BOXED ROLLS)



DOGIPOT® SMART LINER TRASH BAGS™ (50 Bags In Each Box)

- Item #1404
- Standard 10-15 gallon
- Individually boxed 50 overleafed bags
- Easy closing draw tape

PRODUCT DETAILS:

Bag Size: 27.5"W x 29"L
Box Size: 4" x 4" x 14"

Thickness: 1.8 mil / 46 micronsBag Color: Opaque Black



#1404

For Use In All DOGIPOT® Trash Receptacles And DogValets



Aluminum/Steel Trash



Poly Trash Receptacle



Aluminum DogValet's



Sand Beige Poly DogValet's



Forest Green Poly DogValet's

Most Competitors Have Modeled Their Dispensers And Products After DOGIPOT® Products
Thus, DOGIPOT® Litter Bags Fit In All Major Brand Rolled Dispensers

Approximate Shelf Life: 1 Year Storage Recommendations[‡]:

- Keep In Original Packaging
- Keep In A Controlled Environment
- Do Not Exceed 86 °F (30 °C)
- Do Not Store In Direct Sunlight
- Use Prior To Use-By Date





Smart Liner Trash Bags (Medium And XL)

Box Of 1404M Bags

DOGINPOT UNER TRASH BAGS 33 GALLON 1004

Medium Smart Liner Trash Bags #1404M

33 Gallon Liner Trash Bags There Are 25 Liner Trash Bags Per Box

- 33 Gallons
- Opaque Green
- 1.8 Mil / 46 Micron Thickness
- Star-Seal Bottom For Extra Strength

Box Dimensions: 6" x 6" x 10"

Weight: 5 lbs

Box Of 1404XL Bags



XL Smart Liner Trash Bags #1404XL

55 Gallon Liner Trash Bags There Are 25 Liner Trash Bags Per Box

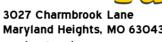
- 55 Gallons
- Opaque Green
- 1.8 Mil / 46 Micron Thickness
- Star-Seal Bottom For Extra Strength

Box Dimensions: 6" x 6" x 11"

Weight: 8 lbs

Approximate Shelf Life: 1 Year Storage Recommendations[‡]:

- Keep In Original Packaging
- Keep In A Controlled Environment
- Do Not Exceed 86 °F (30 °C)
- Do Not Store In Direct Sunlight
- Use Prior To Use-By Date



Maryland Heights, MO 63043 yuckos@yuckos.com

Tel: 314-770-1500 Fax: 314-291-7667





Client Information Shipping Address:

To 20% Restocking Fee And

All Shipping Paid By Purchaser

Bags Order Form

Orders Outside Continental USA Must Be Quoted

Seller Not Responsible For Customs Delays

Clients Are Responsible For All Brokerage Fees And Custom Charges

	bags Graci i orri	•				
	Smart Litter Pick Up Bags - Rolled 200) Bags Per R	oll		Billing Address: (If Diff	ferent)
Model#	Product Name	Price Ea	Quantity	Total		
1402-S	Single Roll	\$10.95		\$		
1402-10	10 Roll Case Of Litter Bags	\$81.00		\$		
1402-20	20 Roll Case Of Litter Bags	\$152.00		\$		
1402-30	30 Roll Case (Quantity 1-4 Cases)	\$216.00		\$		
1402-30	30 Roll Case (Quantity 5-10 Cases)	\$189.00		\$	Email Address:	
1402-30	30 Roll Case (Quantity 11-29 Cases)	\$177.00		\$		
1402-30	30 Roll Case (Quantity 30+ Cases)	\$168.00		\$		
	Header Pak Litter Bags 2,000 Bags				Contact Number:	
Model#	Product Name	Price Ea	Quantity	Total		
1402HP	Header Pak Case (Quantity 1-6 Cases)	\$100.00	` '	\$		
1402HP	Header Pak Case (Quantity 7-12 Cases)	\$89.00		\$	Payment M	ethod:
1402HP	Header Pak Case (Quantity 13-89 Cases)	\$78.00		\$	Check Number	
1402HP	Header Pak Case (Quantity 90+ Cases)	\$68.00		\$		
1402111	Retail Pak 2,000 Individual Bags P.			14	Card Number	
Model #	Product Name	Price Ea	Quantity	Total	- Cara Namber	
1409-S	Single Retail Pak	\$4.99	Quartity	\$	Exp Date:	CVS Code:
1409-3	Retail Pak Case (40 Paks)	\$149.00		\$	LAP Date.	CV3 Code.
1405	Welcome Sample Pak 2,000 Individual		<u> </u>	ļγ	+	
Model#	Product Name	Price Ea	Quantity	Total	Notes:	
1408		\$105.00	Quantity	\$	- Notes.	
1406	Welcome Sample Pak Case (100 Paks)	<u> </u>		ļ>	-	
	10-15 Gallon Trash Liners 50 Bags	_	la	T =	4	
Model #	Product Name	Price Ea	Quantity	Total		
1404	Trash Liner Bags (Quantity 1-7 Cases)	\$17.50		\$		
1404	Trash Liner Bags (Quantity 8-15 Cases)	\$16.25		\$	4	
1404	Trash Liner Bags (Quantity 16+ Cases)	\$15.00		\$	4	
	33 Gallon Trash Liners 25 Bags F	Per Box				
Model #	Product Name	Price Ea	Quantity	Total	Shipping	
1404M	Medium Trash Liner Bags (Quantity 1-7 Cases)	\$20.95		\$	Over 250 Lbs Mus	t Be Quoted
1404M	Medium Trash Liner Bags (Quantity 8-15 Cases)	\$19.50		\$	Purchasing \$	Shipping
1404M	Medium Trash Liner Bags (Quantity 16+ Cases)	\$18.00		\$	\$0 To \$10	\$3.
	55 Gallon Trash Liners 25 Bags P	Per Box			\$10.01 To \$23	\$7.
Model#	Product Name	Price Ea	Quantity	Total	\$23.01 To \$100	\$12.
1404XL	XL Trash Liner Bags (Quantity 1-7 Cases)	\$23.95		\$	\$100.01 To \$220	\$29.
1404XL	XL Trash Liner Bags (Quantity 8-15 Cases)	\$22.25		\$	\$220.01 To \$300	\$40.
1404XL	XL Trash Liner Bags (Quantity 16+ Cases)	\$20.50		\$	\$300.01 To \$350	\$45.
			n Subtotal:		\$350.01 To \$400	\$55.
0001	Shipp	ing (Use Ch			\$400.01 To \$450	\$60.
D DOWN	MO Salas Tay	• .	•	•	\$450.01 To \$500	\$70.
200	GIS POT		Total:	\$	\$500.01 To \$600	\$80.
The Smi	PICKUP BAGS		2 2 2 3 1 1		\$600.01 To \$700	\$90
			T		\$700.01 To \$800	\$95
	An think find to be Signature to the Sig	DOT 50	DOGROPOT	DOGWOOT	\$800.01 To \$900	\$100
2	DOGI POT DOG	HEAGS PROPERTY CAME	UNER TRASH BAGS SSCALLON	1000	\$900.01 To \$1000	\$110
DOGI POT	The Similation Copy Publish Th	DOGISPOT			\$1000.01 To \$1100	\$135
- FOR CLEANER	Double's State Late Double	LINEA TRAIN BAGE			Over \$1100.01	\$160.
THAMASTER YOUR	**************************************		DOGRAPOT		5 VC1 91100.01	7100.
LITTER PICKA	Singe Procine Made		UNERTRACH BAGS	DOG 407	All Returns Are	a Subject
	-		ceron	1000	All Neturns Are	

Aluminum Junior Pet Station Aluminum Trash Receptacle #1003A-L







Comes With A Choice Of 'On Leash' Or 'Off Leash' Signage



On Leash #1203

DOGIO POT

LEASE CLEAN UP AFTER YOUR DOO

Signage

- 18-Gauge Aluminum
- Reflective
- 18" High By 11.5" Wide



Off Leash #1204

DOGIGROT

PLEASE CLEAN UP AFTER YOUR DOG!

Aluminum Junior Dispenser

- #1002-2
- 12 Gauge Aluminum
- **Powder Coated Aluminum**
- Forest Green
- **Locking Access Panel**
- **Clear Instructions Posted**
- Easy & Versatile Installation
- Measures 15.5" x 9.4" x 3.25"

2 Rolls Of Litter Bags

- #1402
- 200 Bags Per Roll (400 Bags)
- 8" Wide x 13" Tall
- Perforated Bag Separation
- Opaque Green

Set Of 2 Keys

#1102



1 Box Of Trash Liner Bags

50 Bags Per Box

#1404

#1105



Aluminum Trash Receptacle

- #1206A-L
- 23" Tall 11.5" Diameter
- 10 Gallon
- 11 Gauge
- **Powdered Coated**
- Forest Green



8' Telescoping Galvanized Steel Post

- #1301-P
- 2" W x 2" D x 4'-8' H



Available Replacements:

Heavy-Duty, 10-15 Gallons

- Cover For Dispenser With Decal, Lock And Set Of Two Keys #1002-L
- Lock With Set Of Two Keys #1105
- Set Of Two Keys #1102
- Junior Dispenser Decal 9" W X 8.25" H
- Maintenance Spray Paint #1619









ALL ALUMINUM DOGIPOT® PET STATION (ITEM #1003A-L)

SPECIFICATION, INSTALLATION AND OPERATION SHEET



YOUR ALL ALUMINUM DOGIPOT® PET STATION INCLUDES:

- Aluminum DOGIPOT® Pet Sign, with mounting hardware (two (2) 2¼" x ¼" tap bolts, washers and locknuts)
- Aluminum DOGIPOT® JUNIOR Bag Dispenser (ITEM #1002-2), with mounting hardware (two (2) 2½" x ¼" bolts, washers and locknuts)
- Two (2) keys for Dispenser bottom locking access panel
- Two (2) rolls of DOGIPOT® Smart Litter Pick Up Bags™ (ITEM #1402) (200 count per roll), installed in DOGIPOT® JUNIOR Bag Dispenser
- 10 Gallon Aluminum Trash Receptacle (ITEM #1206A-L) with attached hinged lid and trash liner bag retainer bands, with mounting hardware (one (1) 2½" x ¼" and (1) 2¾" x ¼" bolts, washers and locknuts)
- One (1) box DOGIPOT® Smart Liner Trash Bags™ (ITEM #1404) (50 count)

SEPARATE SHIPPING BOX

• 2" x 2" x 4' - 8' Galvanized Steel Telescopic Mounting Post, with installation hardware (two (2) carriage bolts (2½" x 5/16"), washers and locknuts)

PLEASE CHECK THE ABOVE INVENTORY AND CALL YOUR DISTRIBUTOR IF ANY PARTS ARE MISSING.

INSTALLATION AND OPERATION INSTRUCTIONS

- 1. Select a good visible spot in your community or park where you want to install the All Aluminum **DOGIPOT®** Pet Station.
- 2. Prior to installation, remove the 1¾" x 1¾" x 4' portion of the mounting post from the 2" x 2" x 4' portion of the mounting post before cementing. Insert the larger portion of the mounting post (2" x 2" x 4') approximately 14"

into an 18" deep by 8" diameter hole filled with a 40 lb. bag of "ready to use" concrete mix. To stabilize the post while cementing, place a rod, bolt or other device through the two bottom holes, prior to inserting into the ground and cementing. Level the post in a straight vertical position and let concrete dry for at least 12 hours.

- 3. After the concrete is dry, insert the smaller portion of the post (1¾" x 1¾" x 4') into the larger cemented portion of the post (2' x 2' x 4') until the the first 4 holes are lined up between the two posts. Use two (2) carriage bolts, washers and locknuts to fix the telescopic post in position, the upper bolt in the top overlapping hole, pointing from right to left and the lower bolt in the bottom overlapping hole, pointing from front to back. The total height above ground with both post parts should now be approximately 6"6".
- 4. Start by installing the **DOGIPOT®** Pet Sign on top of the 1¾" post, with the upper hole matching the most upper hole in the square post using the enclosed 2¼" bolts, washers and locknuts. Continue installing the Aluminum **DOGIPOT®** JUNIOR Bag Dispenser according to the mounting instructions enclosed with the Dispenser, ensuring that he upper edge of the Dispenser is approximately **1" below** the lower edge of the **DOGIPOT®** Pet Sign.
- 5. Install the Aluminum **DOGIPOT®** Trash Receptacle through the pre-drilled top oval holes in the back wall of the receptacle and through the square post with the remaining bolts, washers and locknuts, using the 2¾ bolt on top and the 2½ bolt below. **The upper edge of the trash receptacle must be approximately 12½" below the lower end of your Aluminum DOGIPOT® JUNIOR Bag Dispenser so that the lid may completely open. The upper back wall of the trash receptacle is supposed to touch the head of the lower post carriage bolt, which creates some space between the post and the receptacle, allowing the receptacle lid to open from left to right, without touching the post.**
- 6. Insert one of the enclosed **DOGIPOT®** Smart Liner Trash Bags™ into the trash receptacle, folding it over the interior retainer bands. Proper installation and general maintenance will help expand the life of the trash receptacle and dispenser unit. **DOGIPOT®** offers Product Maintenance Paint to help cover any paint chips which may occur in the powder coating during the life of the product.

7. ENJOY WATCHING PET OWNERS PICK UP AFTER THEIR DOGS!





ALL ALUMINUM DOGIPOT® PET STATION (ITEM #1003A-L)

SPECIFICATION, INSTALLATION AND OPERATION SHEET

(A) DOGIPOT® PET SIGN (ITEM #1203 / 1204) • H: 18" x W: 11.5" • 14 gauge reflective aluminum LEASH AND CLEAN • Weight: 1.35 lbs. • Forest green on white (B ALUMINUM DOGIPOT® JUNIOR BAG DISPENSER (ITEM #1002-2) • H: 15'5" x W: 9.4" x D: 3.25" • 12 gauge powder coated forest green aluminum • Weight: 7 lbs. 400 bag capacity • Two diamond shaped bag dispenser slots • Front locking access panel Clearly posted instructions (C) ALUMINUM TRASH RECEPTACLE WITH LID (ITEM #1206A-L) • H: 23" x 11.5" diameter • 11 gauge powder coated forest green aluminum • Weight: 9 lbs. • 10 gallon capacity with interior trash liner bag retainer bands Attached aluminum hinged lid • One (1) box 50 count **DOGIPOT®** Smart Liner Trash Bags™ (ITEM #1404) included (5 lbs.) (D) TELESCOPIC GALVANIZED STEEL MOUNTING POST (ITEM #1301-P) • 2" x 2" x 8' • 11 gauge galvanized steel • Weight: 15 lbs. TOTAL HEIGHT FROM ABOVE GROUND: • 6'.6" SPACE BETWEEN DISPENSER AND SIGN: • 1.0" SPACE BETWEEN RECEPTACLE AND DISPENSER: • 12.5" SPACE BETWEEN GROUND AND RECEPTACLE: • 8.0" HOLE: • D: 18.0" x W: 8.0"

TOTAL SHIP WEIGHT: 45 LBS. (MOUNTING HARDWARE INCLUDED)

• Fill with 40 lbs. "ready to use" cement

Aluminum Junior Pet Station Steel Trash Receptacle #1003-L







Comes With A Choice Of 'On Leash' Or 'Off Leash' Signage



On Leash #1203

DOGIO POT

Signage

- 18-Gauge Aluminum
- Reflective
- 18" High By 11.5" Wide



Off Leash #1204

DOGIGROT

PLEASE CLEAN UP AFTER YOUR DOG!

Aluminum Junior Dispenser

- #1002-2
- 12 Gauge Aluminum
- **Powder Coated Aluminum**
- Forest Green
- **Locking Access Panel**
- **Clear Instructions Posted**
- Easy & Versatile Installation
- Measures 15.5" x 9.4" x 3.25"

2 Rolls Of Litter Bags

- #1402
- 200 Bags Per Roll (400 Bags)
- 8" Wide x 13" Tall
- Perforated Bag Separation
- **Opaque Green**

LEASE CLEAN UP AFTER YOUR DOO

Set Of 2 Keys

#1102

Lock

1 Box Of Trash Liner Bags

50 Bags Per Box

#1404

#1105



Steel Trash Receptacle

- #1206-L
- 23" Tall 11.5" Diameter
- 10 Gallon
- 16 Gauge
- **Powdered Coated**
- Forest Green



8' Telescoping Galvanized Steel Post

- #1301-P
- 2" W x 2" D x 4'-8' H



Available Replacements:

Heavy-Duty, 10-15 Gallons

- Cover For Dispenser With Decal, Lock And Set Of Two Keys #1002-L
- Lock With Set Of Two Keys #1105
- Set Of Two Keys #1102
- Junior Dispenser Decal 9" W X 8.25" H
- Maintenance Spray Paint #1619











DOGIPOT® PET STATION (ITEM #1003-L)

SPECIFICATION, INSTALLATION AND OPERATION SHEET



YOUR ALUMINUM DOGIPOT® PET STATION INCLUDES:

- Aluminum DOGIPOT® Pet Sign, with mounting hardware (two (2) 2¼" X ¼" tap bolts, washers and locknuts)
- Aluminum DOGIPOT® JUNIOR Bag Dispenser (ITEM #1002-2), with mounting hardware (two (2) 2½" X ¼" bolts, washers and locknuts)
- Two (2) keys for Dispenser locking front access panel
- Two (2) rolls of DOGIPOT® Smart Litter Pick Up Bags™ (ITEM #1402) (200 count per roll), installed in DOGIPOT® JUNIOR Bag Dispenser
- 10 Gallon Steel Trash Receptacle (ITEM #1206-L) with attachable lid and trash liner bag retainer bands, with mounting hardware (one (1) 2½" x ¼" and (1) 2¾" x ¼" bolts, washers and locknuts)
- One (1) box DOGIPOT® Smart Liner Trash Bags™ (ITEM #1404) (50 count)

SEPARATE SHIPPING BOX

• 2" x 2" x 4' - 8' Galvanized Steel Telescopic Mounting Post, with installation hardware (two (2) carriage bolts (2½" x 5/16"), washers and locknuts)

PLEASE CHECK THE ABOVE INVENTORY AND CALL YOUR DISTRIBUTOR IF ANY PARTS ARE MISSING.

INSTALLATION AND OPERATION INSTRUCTIONS

- 1. Select a good visible spot in your community or park where you want to install the Aluminum **DOGIPOT®** Pet Station.
- 2. Prior to installation, remove the 1¾" x 1¾" x 4' portion of the mounting post from the 2" x 2" x 4' portion of the mounting post before cementing. Insert the larger portion of the mounting post (2" x 2" x 4') approximately 14"

into an 18" deep by 8" diameter hole filled with a 40 lb. bag of "ready to use" concrete mix. To stabilize the post while cementing, place a rod, bolt or other device through the two bottom holes, prior to inserting into the ground and cementing. Level the post in a straight vertical position and let concrete dry for at least 12 hours.

- 3. After the concrete is dry, insert the smaller portion of the post ($1\frac{3}{4}$ " x $1\frac{3}{4}$ " x
- 4. Start by installing the **DOGIPOT®** Pet Sign on top of the 1¾" post, with the upper hole matching the most upper hole in the square post using the enclosed 2¼" bolts, washers and locknuts. Continue installing the Aluminum **DOGIPOT®** JUNIOR Bag Dispenser according to the mounting instruction enclosed with the Dispenser, ensuring that he upper edge of the Dispenser is approximately **1" below** the lower edge of the **DOGIPOT®** Pet Sign.
- 5. Install the Steel **DOGIPOT®** Trash Receptacle through the pre-drilled top oval holes in the back wall of the receptacle and through the square post with the remaining bolts, washers and locknuts, using the 2¾ bolt on top and the 2½ bolt below. **The upper edge of the trash receptacle must be approximately 12½" below the lower end of your Aluminum DOGIPOT® JUNIOR Bag Dispenser so that the lid may completely open.** The upper back wall of the trash receptacle is supposed to touch the head of the lower post carriage bolt, which creates some space between the post and the receptacle, allowing the receptacle lid to open from left to right, without touching the post.
- 6. Insert one of the enclosed **DOGIPOT®** Smart Liner Trash Bags™ into the trash receptacle, folding it over the interior retainer bands. As with any powder coated steel product constantly exposed to the elements, proper installation and general maintenance will help prevent and minimize corrosion and expand the life of the steel trash receptacle (can be upgraded to aluminium (ITEM #1206A-L) for an additional charge). **DOGIPOT®** offers Product Maintenance Paint to help cover any paint chips which may occur in the powder coating during the life of the product.

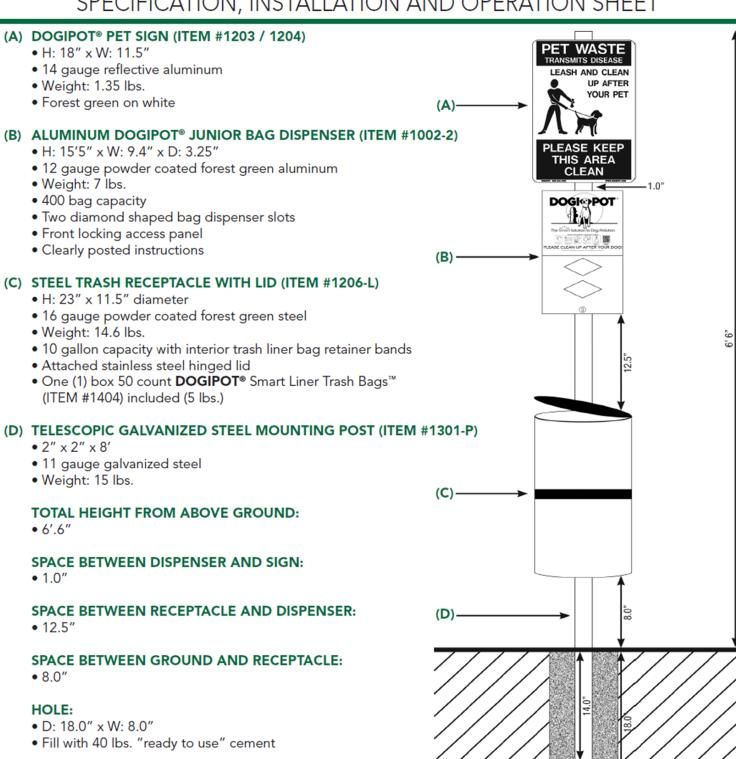
7. ENJOY WATCHING PET OWNERS PICK UP AFTER THEIR DOGS!





DOGIPOT® PET STATION (ITEM #1003-L)

SPECIFICATION, INSTALLATION AND OPERATION SHEET



TOTAL SHIP WEIGHT: 45 LBS.

(MOUNTING HARDWARE INCLUDED)



3027 Charmbrook Lane Maryland Heights, MO 63043 yuckos@yuckos.com

Tel: 314-770-1500 Fax: 314-291-7667



Client Information Shipping Address:

Aluminum Ju	ınior Pet	Station	Order Form
-------------	-----------	---------	------------

1	<u> Aluminum Junior Pet Sta</u>	<u>tion Order</u>	Form				
	Aluminum Junior Pet Station With Alu	minum Trash Rec	eptacle			Billing Address: (If Diff	erent)
Model #	Product Name	Price Ea	Quantity		Total		
1003AL-On	On Leash Pet Station Quantity Of 1-7	\$369.00		\$			
1003AL-On	On Leash Pet Station Quantity Of 8-15	\$359.00		\$			
	On Leash Pet Station Quantity Of 16+	\$349.00		\$			
1003AL-Off	Off Leash Pet Station Quantity Of 1-7	\$369.00		\$			
1003AL-Off	Off Leash Pet Station Quantity Of 8-15	\$359.00		\$		Email Address:	
1003AL-Off	Off Leash Pet Station Quantity Of 16+	\$349.00		\$			
	Aluminum Junior Pet Station With S	teel Trash Recep	tacle				
Model#	Product Name	Price Ea	Quantity		Total	Contact Number:	
1003L-On	On Leash Pet Station Quantity Of 1-7	\$359.00		\$			
1003L-On	On Leash Pet Station Quantity Of 8-15	\$349.00		\$			
1003L-On	On Leash Pet Station Quantity Of 16+	\$339.00		\$		Payment M	ethod:
1003L-Off	Off Leash Pet Station Quantity Of 1-7	\$359.00		\$		Check Number	
1003L-Off	Off Leash Pet Station Quantity Of 8-15	\$349.00		\$			
1003L-Off	Off Leash Pet Station Quantity Of 16+	\$339.00		\$		Card Number	
	Replacement Parts And A	Accessories					
Model#	Product Name	Price Ea	Quantity		Total	Exp Date:	CVS Code:
1102	Set Of 2 Keys	\$3.00	,	\$		·	
1105	Replacement Lock With 2 Keys	\$12.00		\$			
1203	On Leash Sign	\$25.00		\$		Notes:	
1204	Off Leash Sign	\$25.00		\$		PET WASTE	
1301-P	8' Galvanized Steel Telescopic Post	\$69.95		\$		Table Re Calab	
1206A-L	Aluminum Trash Receptacle Quantity Of 1-3			\$		PLEASE REEP THE AREA CLEAN	
1206A-L	Aluminum Trash Receptacle Quantity Of 31-			\$		eo Han	
1206A-L	Aluminum Trash Receptacle Quantity Of 61+			\$			
1206-L	Steel Trash Receptacle Quantity Of 1-30	\$179.00		\$			
1206-L	Steel Trash Receptacle Quantity Of 31-60	\$169.00		\$			
1206-L	Steel Trash Receptacle Quantity Of 61+	\$159.00		\$			
DECAL J	Junior Dispenser Decal 9" W X 8.25" H	\$5.95		\$			
1002-L	Replacemet Lid W/Decal, Lock And Set Of 2			\$			
1619	Maintenance Spray Paint	\$5.95		\$		Shipping	Cost
1002-2	Aluminum Jr Dispenser Quantity Of 1-14	\$99.00		\$		Over 250 Lbs Mus	
1002-2	Aluminum Jr Dispenser Quantity Of 15-25	\$89.00		\$		Purchasing \$	Shipping \$
1002-2	Aluminum Jr Dispenser Quantity Of 26-49	\$79.00		\$		\$0 To \$10	\$3.00
1002-2	Aluminum Jr Dispenser Quantity Of 50+	\$75.00		\$		\$10.01 To \$23	\$7.00
	Smart Litter Pick Up Bags - Rolle	d 200 Bags Per Rol	i I			\$23.01 To \$100	\$12.00
Model #	Product Name	Price Ea	Quantity		Total	\$100.01 To \$220	\$29.00
1402-S	Single Roll	\$10.95	,,	\$		\$220.01 To \$300	\$40.00
1402-10	10 Roll Case Of Litter Bags	\$81.00		\$		\$300.01 To \$350	\$45.00
1402-20	20 Roll Case Of Litter Bags	\$152.00		\$		\$350.01 To \$400	\$55.00
1402-20	30 Roll Case (Quantity 1-4 Cases)	\$216.00		\$		\$400.01 To \$450	\$60.00
1402-30	30 Roll Case (Quantity 5-10 Cases)	\$189.00		\$		\$450.01 To \$500	\$70.00
1402-30	30 Roll Case (Quantity 11-29 Cases)	\$177.00		\$		\$500.01 To \$600	\$80.00
1402-30	30 Roll Case (Quantity 30+ Cases)	\$168.00		\$		\$600.01 To \$700	\$90.00
00	Trash Liners 50 Bags F			_		\$700.01 To \$800	\$95.00
1404	Trash Liner Bags (Quantity 1-7 Cases)	\$17.50	I	\$		\$800.01 To \$900	\$100.00
1404	Trash Liner Bags (Quantity 1-7 Cases) Trash Liner Bags (Quantity 8-15 Cases)	\$17.50		\$ \$		\$900.01 To \$1000	\$100.00
1404	Trash Liner Bags (Quantity 6-13 Cases)	\$15.00		\$		\$1000.01 To \$1100	\$135.00
	ntinental USA Must Be Quoted		I n Subtotal:	-		Over \$1100.01	\$160.00
		Shipping (Use Cha		_		All Returns Are	
· ·	sible For Customs Delays MO Sa	snipping (Ose Cha les Tax, If Applicabl	•			To 20% Restocki	
•	usible For All Brokerage Fees And MO Sa Sustom Charges	ies rax, ii Applicabl				All Shipping Paid E	•
			Total:	Ą		An Shirbhing Faig E	y ruiulasei

Aluminum Mini Junior Pet Station Aluminum Trash Receptacle











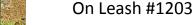




- 18-Gauge Aluminum
- Reflective
- 18" High By 11.5" Wide



Off Leash #1204



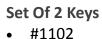
Aluminum Mini Junior Dispenser

- #1002M-2
- 14 Gauge Aluminum
- **Powder Coated Aluminum**
- Forest Green
- Front Locking Access Panel
- Clear Instructions Posted
- Easy & Versatile Installation
- Measures 12.5" x 9" x 3.5"
- Front Panel Hinged To Bottom

2 Rolls Of Litter Bags

- #1402
- 200 Bags Per Roll (400 Bags)
- 8" Wide x 13" Tall
- Perforated Bag Separation





Lock

#1105



Aluminum Trash Receptacle

- #1206A-L
- 23" Tall 11.5" Diameter
- 10 Gallon
- 11 Gauge
- **Powdered Coated**
- Forest Green



1 Box Of Trash Liner Bags

- #1404
- 50 Bags Per Box
- Heavy-Duty, 10-15 Gallons



8' Telescoping Galvanized Steel Post

- #1301-P
- 2" W x 2" D x 4'-8' H

Available Replacements:

- Lock With Set Of Two Keys #1105
- Set Of Two Keys #1102
- Maintenance Spray Paint #1619



Replacement Keys, Locks, And Other Parts Available





ALUMINUM DOGIPOT® MINI JUNIOR BAG DISPENSER (ITEM #1002M-2)

SPECIFICATION, INSTALLATION AND OPERATION SHEET



YOUR ALUMINUM DOGIPOT® MINI JUNIOR BAG DISPENSER INCLUDES:

- Aluminum DOGIPOT® MINI JUNIOR Bag Dispenser
- Mounting hardware for $1\frac{3}{4}$ " x $1\frac{3}{4}$ " to 2" x 2" square or channel post, (two (1) $2\frac{1}{2}$ " x $\frac{1}{4}$ " bolts, washers and locknuts)
- Two (2) keys for dispenser locking front access panel
- Two (2) rolls of DOGIPOT® Smart Litter Pick Up Bags™ (ITEM #1402)
 (200 count per roll), installed in DOGIPOT® MINI JUNIOR Bag Dispenser

PLEASE CHECK THE ABOVE INVENTORY AND CALL YOUR DISTRIBUTOR IF ANY PARTS ARE MISSING.

INSTALLATION AND OPERATION INSTRUCTIONS

1. Select a good visible spot in your community or park where you want to install the Aluminum **DOGIPOT®** *MINI* JUNIOR Bag Dispenser, such as on a post, building wall, tree, fence post, street sign post, etc. The recommended

installation height of the Aluminum **DOGIPOT®** MINI JUNIOR Bag Dispenser is 60" (5').

- 2. Remove the two keys from the back of the dispenser. Insert key into the universal cam lock on the front access panel and turn one quarter to the right or left. Pull the front access panel towards you and lower from the body of the Dispenser.
- 3. The Dispenser has two pre-drilled holes through the back wall. These two holes and the mounting hardware included match with the holes of every standard channel or square telescopic mounting post.
- 4. To refill the Dispenser with **DOGIPOT®** Smart Litter Pick Up Bags[™], take two (2) boxed rolls, and tear off the perforated seal from each box. Place the two boxes on top of each other on the shelf in the body of the Dispenser with the opening of the boxes facing the front. Close the front locking access panel and lock with the cam lock key.
- 5. Reach through the two diamond shaped openings and find the raw edge of the first bag through each of the slots and pull until the **DOGIPOT®** logo is visible.
- 6. ENJOY WATCHING PET OWNERS PICK UP AFTER THEIR DOGS!





ALL ALUMINUM DOGIPOT® PET STATION (ITEM #1003A-L)

SPECIFICATION, INSTALLATION AND OPERATION SHEET



YOUR ALL ALUMINUM DOGIPOT® PET STATION INCLUDES:

- Aluminum DOGIPOT® Pet Sign, with mounting hardware (two (2) 2¼" x ¼" tap bolts, washers and locknuts)
- Aluminum DOGIPOT® JUNIOR Bag Dispenser (ITEM #1002-2), with mounting hardware (two (2) 2½" x ¼" bolts, washers and locknuts)
- Two (2) keys for Dispenser bottom locking access panel
- Two (2) rolls of DOGIPOT[®] Smart Litter Pick Up Bags[™] (ITEM #1402) (200 count per roll), installed in DOGIPOT[®] JUNIOR Bag Dispenser
- 10 Gallon Aluminum Trash Receptacle (ITEM #1206A-L) with attached hinged lid and trash liner bag retainer bands, with mounting hardware (one (1) 2½" x ¼" and (1) 2¾" x ¼" bolts, washers and locknuts)
- One (1) box DOGIPOT® Smart Liner Trash Bags™ (ITEM #1404) (50 count)

SEPARATE SHIPPING BOX

• 2" x 2" x 4' - 8' Galvanized Steel Telescopic Mounting Post, with installation hardware (two (2) carriage bolts (2½" x 5/16"), washers and locknuts)

PLEASE CHECK THE ABOVE INVENTORY AND CALL YOUR DISTRIBUTOR IF ANY PARTS ARE MISSING.

INSTALLATION AND OPERATION INSTRUCTIONS

- 1. Select a good visible spot in your community or park where you want to install the All Aluminum **DOGIPOT®** Pet Station.
- 2. Prior to installation, remove the 1¾" x 1¾" x 4' portion of the mounting post from the 2" x 2" x 4' portion of the mounting post before cementing. Insert the larger portion of the mounting post (2" x 2" x 4') approximately 14"

into an 18" deep by 8" diameter hole filled with a 40 lb. bag of "ready to use" concrete mix. To stabilize the post while cementing, place a rod, bolt or other device through the two bottom holes, prior to inserting into the ground and cementing. Level the post in a straight vertical position and let concrete dry for at least 12 hours.

- 3. After the concrete is dry, insert the smaller portion of the post (1¾" x 1¾" x 4') into the larger cemented portion of the post (2' x 2' x 4') until the the first 4 holes are lined up between the two posts. Use two (2) carriage bolts, washers and locknuts to fix the telescopic post in position, the upper bolt in the top overlapping hole, pointing from right to left and the lower bolt in the bottom overlapping hole, pointing from front to back. The total height above ground with both post parts should now be approximately 6"6".
- 4. Start by installing the **DOGIPOT®** Pet Sign on top of the 1¾" post, with the upper hole matching the most upper hole in the square post using the enclosed 2¼" bolts, washers and locknuts. Continue installing the Aluminum **DOGIPOT®** JUNIOR Bag Dispenser according to the mounting instructions enclosed with the Dispenser, ensuring that he upper edge of the Dispenser is approximately **1" below** the lower edge of the **DOGIPOT®** Pet Sign.
- 5. Install the Aluminum **DOGIPOT®** Trash Receptacle through the pre-drilled top oval holes in the back wall of the receptacle and through the square post with the remaining bolts, washers and locknuts, using the 2¾ bolt on top and the 2½ bolt below. **The upper edge of the trash receptacle must be approximately 12½" below the lower end of your Aluminum DOGIPOT® JUNIOR Bag Dispenser so that the lid may completely open.** The upper back wall of the trash receptacle is supposed to touch the head of the lower post carriage bolt, which creates some space between the post and the receptacle, allowing the receptacle lid to open from left to right, without touching the post.
- 6. Insert one of the enclosed **DOGIPOT®** Smart Liner Trash Bags™ into the trash receptacle, folding it over the interior retainer bands. Proper installation and general maintenance will help expand the life of the trash receptacle and dispenser unit. **DOGIPOT®** offers Product Maintenance Paint to help cover any paint chips which may occur in the powder coating during the life of the product.

7. ENJOY WATCHING PET OWNERS PICK UP AFTER THEIR DOGS!





ALL ALUMINUM DOGIPOT® PET STATION (ITEM #1003A-L)

SPECIFICATION, INSTALLATION AND OPERATION SHEET

(A) DOGIPOT® PET SIGN (ITEM #1203 / 1204) • H: 18" x W: 11.5" • 14 gauge reflective aluminum LEASH AND CLEAN • Weight: 1.35 lbs. • Forest green on white (B ALUMINUM DOGIPOT® JUNIOR BAG DISPENSER (ITEM #1002-2) • H: 15'5" x W: 9.4" x D: 3.25" • 12 gauge powder coated forest green aluminum • Weight: 7 lbs. 400 bag capacity • Two diamond shaped bag dispenser slots • Front locking access panel Clearly posted instructions (C) ALUMINUM TRASH RECEPTACLE WITH LID (ITEM #1206A-L) • H: 23" x 11.5" diameter • 11 gauge powder coated forest green aluminum • Weight: 9 lbs. • 10 gallon capacity with interior trash liner bag retainer bands Attached aluminum hinged lid • One (1) box 50 count **DOGIPOT®** Smart Liner Trash Bags™ (ITEM #1404) included (5 lbs.) (D) TELESCOPIC GALVANIZED STEEL MOUNTING POST (ITEM #1301-P) • 2" x 2" x 8' • 11 gauge galvanized steel • Weight: 15 lbs. TOTAL HEIGHT FROM ABOVE GROUND: • 6'.6" SPACE BETWEEN DISPENSER AND SIGN: • 1.0" SPACE BETWEEN RECEPTACLE AND DISPENSER: • 12.5" SPACE BETWEEN GROUND AND RECEPTACLE: • 8.0" HOLE: • D: 18.0" x W: 8.0"

TOTAL SHIP WEIGHT: 45 LBS. (MOUNTING HARDWARE INCLUDED)

• Fill with 40 lbs. "ready to use" cement

Aluminum Mini Junior Pet Station Steel Trash Receptacle













Signage

- 18-Gauge Aluminum
- Reflective
- 18" High By 11.5" Wide



Off Leash #1204

Aluminum Mini Junior Dispenser

- #1002M-2
- 14 Gauge Aluminum
- **Powder Coated Aluminum**
- Forest Green
- Front Locking Access Panel
- Clear Instructions Posted
- Easy & Versatile Installation
- Measures 12.5" x 9" x 3.5"
- Front Panel Hinged To Bottom

2 Rolls Of Litter Bags

- #1402
- 200 Bags Per Roll (400 Bags)
- 8" Wide x 13" Tall
- Perforated Bag Separation



Set Of 2 Keys #1102



1 Box Of Trash Liner Bags

50 Bags Per Box

#1404

#1105



Steel Trash Receptacle

- #1206-L
- 23" Tall 11.5" Diameter
- 10 Gallon
- 16 Gauge
- **Powdered Coated**



8' Telescoping Galvanized Steel Post

- #1301-P
- 2" W x 2" D x 4'-8' H



Available Replacements:

Heavy-Duty, 10-15 Gallons

- Lock With Set Of Two Keys #1105
- Set Of Two Keys #1102
- Maintenance Spray Paint #1619











ALUMINUM DOGIPOT® MINI JUNIOR BAG DISPENSER (ITEM #1002M-2)

SPECIFICATION, INSTALLATION AND OPERATION SHEET



YOUR ALUMINUM DOGIPOT® MINI JUNIOR BAG DISPENSER INCLUDES:

- Aluminum DOGIPOT® MINI JUNIOR Bag Dispenser
- Mounting hardware for $1\frac{3}{4}$ " x $1\frac{3}{4}$ " to 2" x 2" square or channel post, (two (1) $2\frac{1}{2}$ " x $\frac{1}{4}$ " bolts, washers and locknuts)
- Two (2) keys for dispenser locking front access panel
- Two (2) rolls of DOGIPOT® Smart Litter Pick Up Bags™ (ITEM #1402)
 (200 count per roll), installed in DOGIPOT® MINI JUNIOR Bag Dispenser

PLEASE CHECK THE ABOVE INVENTORY AND CALL YOUR DISTRIBUTOR IF ANY PARTS ARE MISSING.

INSTALLATION AND OPERATION INSTRUCTIONS

1. Select a good visible spot in your community or park where you want to install the Aluminum **DOGIPOT®** *MINI* JUNIOR Bag Dispenser, such as on a post, building wall, tree, fence post, street sign post, etc. The recommended

installation height of the Aluminum **DOGIPOT®** MINI JUNIOR Bag Dispenser is 60" (5').

- 2. Remove the two keys from the back of the dispenser. Insert key into the universal cam lock on the front access panel and turn one quarter to the right or left. Pull the front access panel towards you and lower from the body of the Dispenser.
- 3. The Dispenser has two pre-drilled holes through the back wall. These two holes and the mounting hardware included match with the holes of every standard channel or square telescopic mounting post.
- 4. To refill the Dispenser with **DOGIPOT®** Smart Litter Pick Up Bags[™], take two (2) boxed rolls, and tear off the perforated seal from each box. Place the two boxes on top of each other on the shelf in the body of the Dispenser with the opening of the boxes facing the front. Close the front locking access panel and lock with the cam lock key.
- 5. Reach through the two diamond shaped openings and find the raw edge of the first bag through each of the slots and pull until the **DOGIPOT®** logo is visible.
- 6. ENJOY WATCHING PET OWNERS PICK UP AFTER THEIR DOGS!





DOGIPOT® PET STATION (ITEM #1003-L)

SPECIFICATION, INSTALLATION AND OPERATION SHEET



YOUR ALUMINUM DOGIPOT® PET STATION INCLUDES:

- Aluminum DOGIPOT® Pet Sign, with mounting hardware (two (2) 2¼" X ¼" tap bolts, washers and locknuts)
- Aluminum DOGIPOT® JUNIOR Bag Dispenser (ITEM #1002-2), with mounting hardware (two (2) 2½" X ¼" bolts, washers and locknuts)
- Two (2) keys for Dispenser locking front access panel
- Two (2) rolls of DOGIPOT® Smart Litter Pick Up Bags™ (ITEM #1402) (200 count per roll), installed in DOGIPOT® JUNIOR Bag Dispenser
- 10 Gallon Steel Trash Receptacle (ITEM #1206-L) with attachable lid and trash liner bag retainer bands, with mounting hardware (one (1) 2½" x ¼" and (1) 2¾" x ¼" bolts, washers and locknuts)
- One (1) box DOGIPOT® Smart Liner Trash Bags™ (ITEM #1404) (50 count)

SEPARATE SHIPPING BOX

• 2" x 2" x 4' - 8' Galvanized Steel Telescopic Mounting Post, with installation hardware (two (2) carriage bolts (2½" x 5/16"), washers and locknuts)

PLEASE CHECK THE ABOVE INVENTORY AND CALL YOUR DISTRIBUTOR IF ANY PARTS ARE MISSING.

INSTALLATION AND OPERATION INSTRUCTIONS

- 1. Select a good visible spot in your community or park where you want to install the Aluminum **DOGIPOT®** Pet Station.
- 2. Prior to installation, remove the 1¾" x 1¾" x 4' portion of the mounting post from the 2" x 2" x 4' portion of the mounting post before cementing. Insert the larger portion of the mounting post (2" x 2" x 4') approximately 14"

into an 18" deep by 8" diameter hole filled with a 40 lb. bag of "ready to use" concrete mix. To stabilize the post while cementing, place a rod, bolt or other device through the two bottom holes, prior to inserting into the ground and cementing. Level the post in a straight vertical position and let concrete dry for at least 12 hours.

- 3. After the concrete is dry, insert the smaller portion of the post ($1\frac{3}{4}$ " x $1\frac{3}{4}$ " x
- 4. Start by installing the **DOGIPOT®** Pet Sign on top of the 1¾" post, with the upper hole matching the most upper hole in the square post using the enclosed 2¼" bolts, washers and locknuts. Continue installing the Aluminum **DOGIPOT®** JUNIOR Bag Dispenser according to the mounting instruction enclosed with the Dispenser, ensuring that he upper edge of the Dispenser is approximately **1" below** the lower edge of the **DOGIPOT®** Pet Sign.
- 5. Install the Steel **DOGIPOT®** Trash Receptacle through the pre-drilled top oval holes in the back wall of the receptacle and through the square post with the remaining bolts, washers and locknuts, using the 2¾ bolt on top and the 2½ bolt below. **The upper edge of the trash receptacle must be approximately 12½" below the lower end of your Aluminum DOGIPOT® JUNIOR Bag Dispenser so that the lid may completely open.** The upper back wall of the trash receptacle is supposed to touch the head of the lower post carriage bolt, which creates some space between the post and the receptacle, allowing the receptacle lid to open from left to right, without touching the post.
- 6. Insert one of the enclosed **DOGIPOT®** Smart Liner Trash Bags™ into the trash receptacle, folding it over the interior retainer bands. As with any powder coated steel product constantly exposed to the elements, proper installation and general maintenance will help prevent and minimize corrosion and expand the life of the steel trash receptacle (can be upgraded to aluminium (ITEM #1206A-L) for an additional charge). **DOGIPOT®** offers Product Maintenance Paint to help cover any paint chips which may occur in the powder coating during the life of the product.

7. ENJOY WATCHING PET OWNERS PICK UP AFTER THEIR DOGS!





9am-4pm Mon-Fri

DOGIPOT® PET STATION (ITEM #1003-L)

SPECIFICATION, INSTALLATION AND OPERATION SHEET

(A) DOGIPOT® PET SIGN (ITEM #1203 / 1204) PET WASTE • H: 18" x W: 11.5" • 14 gauge reflective aluminum LEASH AND CLEAN UP AFTER • Weight: 1.35 lbs. Forest green on white (B) ALUMINUM DOGIPOT® JUNIOR BAG DISPENSER (ITEM #1002-2) • H: 15'5" x W: 9.4" x D: 3.25"

- 12 gauge powder coated forest green aluminum
- Weight: 7 lbs.
- 400 bag capacity
- Two diamond shaped bag dispenser slots
- Front locking access panel
- Clearly posted instructions

(C) STEEL TRASH RECEPTACLE WITH LID (ITEM #1206-L)

- H: 23" x 11.5" diameter
- 16 gauge powder coated forest green steel
- Weight: 14.6 lbs.
- 10 gallon capacity with interior trash liner bag retainer bands
- Attached stainless steel hinged lid
- One (1) box 50 count DOGIPOT® Smart Liner Trash Bags™ (ITEM #1404) included (5 lbs.)

(D) TELESCOPIC GALVANIZED STEEL MOUNTING POST (ITEM #1301-P)

- 2" x 2" x 8'
- 11 gauge galvanized steel
- Weight: 15 lbs.

TOTAL HEIGHT FROM ABOVE GROUND:

• 6'.6"

SPACE BETWEEN DISPENSER AND SIGN:

• 1.0"

SPACE BETWEEN RECEPTACLE AND DISPENSER:

• 12.5"

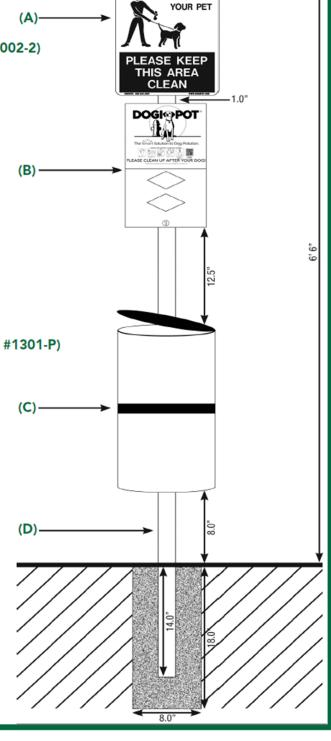
SPACE BETWEEN GROUND AND RECEPTACLE:

• 8.0"

HOLE:

- D: 18.0" x W: 8.0"
- Fill with 40 lbs. "ready to use" cement

TOTAL SHIP WEIGHT: 45 LBS. (MOUNTING HARDWARE INCLUDED)





3027 Charmbrook Lane Maryland Heights, MO 63043 yuckos@yuckos.com

Tel: 314-770-1500 Fax: 314-291-7667





Client Information Shipping Address:

Aluminum	Mini Junior	Pet Station	Order Fori
Alullillulli	IVIIIII JUIIIOI	rei Station	Oldel F

Alu	ıminum Mini Junior Pet Statio	on Ord	ler For	m			
Aluminum Mini Junior Pet Station With Aluminum Trash Receptacle						Billing Address: (If Dif	ferent)
Model #	Product Name	Price Ea	Quantity		Гotal	1	
Mini A On	On Leash Pet Station Quantity Of 1-7	\$349.00		\$			
Mini A On	On Leash Pet Station Quantity Of 8-15	\$339.00		\$			
Mini A On	On Leash Pet Station Quantity Of 16+	\$329.00		\$		1	
Mini A Off	Off Leash Pet Station Quantity Of 1-7	\$349.00		\$			
Mini A Off	Off Leash Pet Station Quantity Of 8-15	\$339.00		\$		Email Address:	
Mini A Off	Off Leash Pet Station Quantity Of 16+	\$329.00		\$		1	
	Aluminum Mini Junior Pet Station With Steel	Trash Rec				1	
Model#	Product Name	Price Ea	Quantity	-	Гotal	Contact Number:	
Mini S On	On Leash Pet Station Quantity Of 1-7	\$339.00	,	\$		1	
Mini S On	On Leash Pet Station Quantity Of 8-15	\$329.00		\$		1	
Mini S On	On Leash Pet Station Quantity Of 16+	\$319.00		Ś		Payment M	ethod:
Mini S Off	Off Leash Pet Station Quantity Of 1-7	\$339.00		\$		Check Number	
Mini S Off	Off Leash Pet Station Quantity Of 8-15	\$329.00		\$			
Mini S Off	Off Leash Pet Station Quantity Of 16+	\$319.00		\$		Card Number	
	Replacement Parts And Accesso					1	
Model #	Product Name	Price Ea	Quantity		Гotal	Exp Date:	CVS Code:
1102	Set Of 2 Keys	\$3.00		\$		1	
1105	Replacement Lock With 2 Keys	\$12.00		\$			
1203	On Leash Sign	\$25.00		\$		Notes:	
1204	Off Leash Sign	\$25.00		\$		PET WASTE	
1301-P	8' Galvanized Steel Telescopic Post	\$69.95		\$		date and Class of area	
1206A-L	Aluminum Trash Receptacle Quantity Of 1-30	\$199.00		\$		PLEASE REEP THIS WIFE A	
1206A-L	Aluminum Trash Receptacle Quantity Of 31-60	\$189.00		\$			
1206A-L	Aluminum Trash Receptacle Quantity Of 61+	\$179.00		\$			
1206-L	Steel Trash Receptacle Quantity Of 1-30	\$179.00		\$			
1206-L	Steel Trash Receptacle Quantity Of 31-60	\$169.00		\$			
1206-L	Steel Trash Receptacle Quantity Of 61+	\$159.00		\$			
1619	Maintenance Spray Paint	\$5.95		\$			
1002M-2	Aluminum Mini Jr Dispenser Quantity Of 1-14	\$89.00		\$			
1002M-2	Aluminum Mini Jr Dispenser Quantity Of 15-25	\$80.00		\$		Shipping (Cost
1002M-2	Aluminum Mini Jr Dispenser Quantity Of 26-49	\$75.00		\$		Over 250 Lbs Mus	
1002M-2	Aluminum Mini Jr Dispenser Quantity Of 50+	\$70.00		\$		Purchasing \$	Shipping \$
	Smart Litter Pick Up Bags - Rolled 200 B	ags Per Rol				\$0 To \$10	\$3.00
Model #	Product Name	Price Ea			Total	\$10.01 To \$23	\$7.00
1402-S	Single Roll	\$10.95		\$		\$23.01 To \$100	\$12.00
1402-10	10 Roll Case Of Litter Bags	\$81.00		\$		\$100.01 To \$220	\$29.00
1402-20	20 Roll Case Of Litter Bags	\$152.00		\$		\$220.01 To \$300	\$40.00
1402-20	30 Roll Case (Quantity 1-4 Cases)	\$216.00		\$		\$300.01 To \$350	\$45.00
1402-30	30 Roll Case (Quantity 5-10 Cases)	\$189.00		\$		\$350.01 To \$400	\$55.00
1402-30	30 Roll Case (Quantity 11-29 Cases)	\$177.00		\$		\$400.01 To \$450	\$60.00
1402-30	30 Roll Case (Quantity 30+ Cases)	\$168.00		\$		\$450.01 To \$500	\$70.00
1402-30	Trash Liners 50 Bags Per Box	\$100.00		٦		\$500.01 To \$600	\$80.00
Model #	Product Name	Price Ea	Quantity	-	Γotal	\$600.01 To \$700	\$90.00
1404	Trash Liner Bags (Quantity 1-7 Cases)	\$17.50	Quantity	\$	Jul	\$700.01 To \$800	\$95.0
1404	Trash Liner Bags (Quantity 8-15 Cases)	\$16.25		\$		\$800.01 To \$900	\$100.0
1404	Trash Liner Bags (Quantity 16+ Cases)	\$15.00		Ś		\$900.01 To \$1000	\$110.0
	tinental USA Must Be Quoted		n Subtotal:	Ś		\$1000.01 To \$1100	\$135.0
		ng (Use Cha		_		Over \$1100.01	\$160.00
PEHEL MOT VESPOUS	iole For eastorns belays SITIPPI	(OJE CIIC	CII LEILI	I۳		10.00 91100.01	1 7100.00
•	nsible For All Brokerage Fees And MO Sales Tax,	If Applicable	•	\$		All Returns Are Subject To 20%	Rostocking Foo And A

Aluminum Header Pak Junior Pet Station **Aluminum Trash Receptacle** #1003HPA-L

314-770-1500







Comes With A Choice Of 'On Leash' Or 'Off Leash' Signage



On Leash #1203

Signage

- 18-Gauge Aluminum
- Reflective
- 18" High By 11.5" Wide



Off Leash #1204

Aluminum Header Pak Junior Dispenser

- #1002HP-4
- 12 Gauge Aluminum
- **Powder Coated Aluminum**
- Forest Green
- **Locking Access Panel**
- **Clear Instructions Posted**
- Easy & Versatile Installation
- Measures 15.5" x 9.4" x 3.25"

2 Header Pak Litter Bag Cards

- #1402HP
- 200 Bags Per Card (400 Bags)
- 8" Wide x 13" Tall
- Perforated Bag Separation
- **Opaque Green**

Set Of 2 Keys #1102



#1111



Aluminum Trash Receptacle

- #1206A-L
- 23" Tall 11.5" Diameter
- 10 Gallon
- 11 Gauge
- **Powdered Coated**
- Forest Green



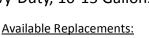
8' Telescoping Galvanized Steel Post

- #1301-P
- 2" W x 2" D x 4'-8' H

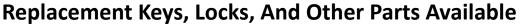


1 Box Of Trash Liner Bags

- #1404
- 50 Bags Per Box
- Heavy-Duty, 10-15 Gallons



- Header Pak Replacement Lid With Decal, Lock And Two Keys #1002HP-L
- 3-Prong Bag Holder #1002HP-H
- Lock With Set Of Two Keys #1111
- Set Of Two Keys #1102
- Header Pak Junior Dispenser Decal 9" W X 7.5" H
- Maintenance Spray Paint #1619







ALUMINUM DOGIPOT® HEADER PAK PET STATION (ITEM #1003HPA-L)

SPECIFICATION, INSTALLATION AND OPERATION SHEET



YOUR ALUMINUM DOGIPOT® HEADER PAK PET STATION INCLUDES:

- Aluminum DOGIPOT® Pet Sign, with mounting hardware (two (2) 2¼" x ¼" tap bolts, washers and locknuts)
- Aluminum DOGIPOT® HEADER PAK Bag Dispenser (ITEM #1002HP-4), with mounting hardware (two (2) 2½" x ¼
 bolts, washers and locknuts)
- Two (2) keys for Dispenser locking front access panel
- Four (4) HEADER PAKS OF **DOGIPOT®** Smart Litter Pick Up Bags™ (100 count per pak), installed in **DOGIPOT®** HEADER PAK JUNIOR Bag Dispenser
- 10 Gallon Aluminum Trash Receptacle (ITEM #1206A-L) with attached hinged lid and trash liner bag retainer bands, with mounting hardware (one (1) 2½" x ¼" and (1) 2¾" x ¼" bolts, washers and locknuts)
- One (1) box DOGIPOT® Smart Liner Trash Bags™ (ITEM #1404) (50 Count)

SEPARATE SHIPPING BOX

• 2" x 2" x 4' - 8' Galvanized Steel Telescopic Mounting Post, with installation hardware (two (2) carriage bolts (2½" x 5/16"), washers and locknuts)

PLEASE CHECK THE ABOVE INVENTORY AND CALL YOUR DISTRIBUTOR IF ANY PARTS ARE MISSING.

INSTALLATION AND OPERATION INSTRUCTIONS

- 1. Select a good visible spot in your community or park where you want to install the Aluminum **DOGIPOT®** HEADER PAK Pet Station.
- 2. Prior to installation, remove the 1¾" x 1¾" x 4' portion of the mounting post from the 2" x 2" x 4' portion of the mounting post before cementing. Insert the larger portion of the mounting post (2" x 2" x 4') approximately 14"

into an 18" deep by 8" diameter hole filled with a 40 lb. bag of "ready to use" concrete mix. To stabilize the post while cementing, place a rod, bolt or other device through the two bottom holes, prior to inserting into the ground and cementing. Level the post in a straight vertical position and let concrete dry for at least 12 hours.

- 3. After the concrete is dry, insert the smaller portion of the post ($1\frac{3}{4}$ " x $4\frac{7}{4}$) into the larger cemented portion of the post (2' x 2' x 4') until the first 4 holes are lined up between the two posts. Use two (2) carriage bolts, washers and locknuts to fix the telescopic post in position, the upper bolt in the top overlapping hole, pointing from right to left and the lower bolt in the bottom overlapping hole, pointing from front to back. The total height above ground with both post parts should now be approximately 6" 6".
- 4. Start by installing the **DOGIPOT®** Pet Sign on top of the 1¾" post, with the upper hole matching the most upper hole in the square post using the enclosed 2¼" bolts, washers and locknuts. Continue installing the Aluminum **DOGIPOT®** HEADER PAK JUNIOR Bag Dispenser according to the mounting instruction enclosed with the Dispenser, ensuring that he upper edge of the Dispenser is approximately **1" below** the lower edge of the **DOGIPOT®** Pet Sign.
- 5. Install the Aluminum **DOGIPOT®** Trash Receptacle through the pre-drilled top oval holes in the back wall of the receptacle and through the square post with the remaining bolts, washers and locknuts, using the 2¾ bolt on top and the 2½ bolt below. **The upper edge of the trash receptacle must be approximately 12½" below the lower end of your Aluminum DOGIPOT® HEADER PAK JUNIOR Bag Dispenser so that the lid may completely open.** The upper back wall of the trash receptacle is supposed to touch the head of the lower post carriage bolt, which creates some space between the post and the receptacle, allowing the receptacle lid to open from left to right, without touching the post.
- 6. Insert one of the enclosed **DOGIPOT®** Smart Liner Trash Bags™ into the trash receptacle, folding it over the interior retainer bands. Proper installation and general maintenance will help prevent and minimize corrosion and expand the life of the aluminum trash receptacle and dispenser unit. **DOGIPOT®** offers Product Maintenance Paint to help cover any paint chips which may occur in the powder coating during the life of the product.
- 7. ENJOY WATCHING PET OWNERS PICK UP AFTER THEIR DOGS!





ALUMINUM DOGIPOT® HEADER PAK PET STATION (ITEM #1003HPA-L)

SPECIFICATION, INSTALLATION AND OPERATION SHEET

(A) DOGIPOT® PET SIGN (ITEM #1203 / 1204)

- H: 18" x W: 11.5"
- 14 gauge reflective aluminum
- Weight: 1.35 lbs.
- Forest green on white

(B) ALUMINUM DOGIPOT® HEADER PAK JUNIOR BAG **DISPENSER (ITEM #1002HP-4)**

- H: 15'5" x W: 9.4" x D: 3.25"
- 12 gauge powder coated forest green aluminum
- Weight: 7 lbs.
- 400 bag capacity
- One bag dispenser slot
- Front locking access panel
- Clearly posted instructions

(C) ALUMINUM TRASH RECEPTACLE WITH LID (ITEM #1206A-L)

- H: 23" x 11.5" diameter
- 16 gauge powder coated forest green aluminum
- Weight: 14.6 lbs.
- 10 gallon capacity with interior trash liner bag retainer bands
- Attached aluminum hinged lid
- One (1) box 50 count **DOGIPOT®** Smart Liner Trash Bags™ (ITEM #1404) included (5 lbs.)

(D) TELESCOPIC GALVANIZED STEEL MOUNTING POST (ITEM #1301-P)

- 2" x 2" x 8'
- 11 gauge galvanized steel
- Weight: 15 lbs.

TOTAL HEIGHT FROM ABOVE GROUND:

• 6'.6"

SPACE BETWEEN DISPENSER AND SIGN:

• 1.0"

SPACE BETWEEN RECEPTACLE AND DISPENSER:

• 12.5"

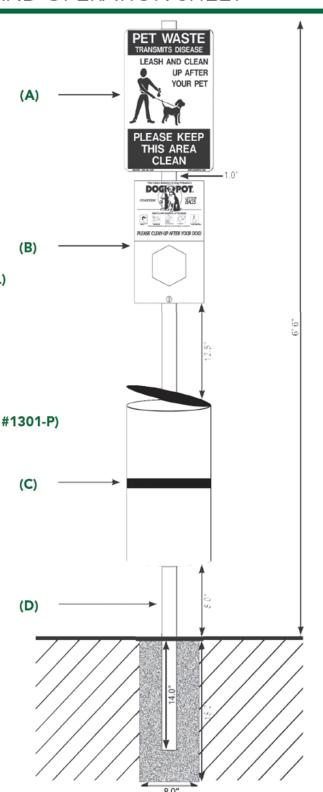
SPACE BETWEEN GROUND AND RECEPTACLE:

• 8.0"

HOLE:

- D: 18.0" x W: 8.0"
- Fill with 40 lbs. "ready to use" cement

TOTAL SHIP WEIGHT: 45 LBS. (MOUNTING HARDWARE INCLUDED)

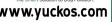


Aluminum Header Pak Junior Pet Station **Steel Trash Receptacle** #1003HP-L

314-770-1500









Comes With A Choice Of 'On Leash' Or 'Off Leash' Signage



On Leash #1203

Signage

- 18-Gauge Aluminum
- Reflective
- 18" High By 11.5" Wide



Off Leash #1204

Aluminum Header Pak Junior Dispenser

- #1002HP-4
- 12 Gauge Aluminum
- **Powder Coated Aluminum**
- Forest Green
- **Locking Access Panel**
- **Clear Instructions Posted**
- Easy & Versatile Installation
- Measures 15.5" x 9.4" x 3.25"

2 Header Pak Litter Bag Cards

- #1402HP
- 200 Bags Per Card (400 Bags)
- 8" Wide x 13" Tall
- Perforated Bag Separation
- **Opaque Green**

Set Of 2 Keys #1102



#1111



Steel Trash Receptacle

- #1206-L
- 23" Tall 11.5" Diameter
- 10 Gallon
- 16 Gauge
- **Powdered Coated**
- Forest Green



8' Telescoping Galvanized Steel Post

- #1301-P
- 2" W x 2" D x 4'-8' H



1 Box Of Trash Liner Bags

- #1404
- 50 Bags Per Box



Available Replacements:

- Header Pak Replacement Lid With Decal, Lock And Two Keys #1002HP-L
- 3-Prong Bag Holder #1002HP-H
- Lock With Set Of Two Keys #1111
- Set Of Two Keys #1102
- Header Pak Junior Dispenser Decal 9" W X 7.5" H
- Maintenance Spray Paint #1619







ALUMINUM DOGIPOT® HEADER PAK PET STATION (ITEM #1003HP-L)

SPECIFICATION, INSTALLATION AND OPERATION SHEET



YOUR ALUMINUM DOGIPOT® HEADER PAK PET STATION INCLUDES:

- Aluminum DOGIPOT® Pet Sign, with mounting hardware (two (2) 2¼" x ¼" tap bolts, washers and locknuts)
- Aluminum DOGIPOT® HEADER PAK Bag Dispenser (ITEM #1002HP-4), with mounting hardware (two (2) 2½" x ¼
 bolts, washers and locknuts)
- Two (2) keys for Dispenser locking front access panel
- Four (4) HEADER PAKS OF **DOGIPOT®** Smart Litter Pick Up Bags™ (100 count per pak), installed in **DOGIPOT®** HEADER PAK JUNIOR Bag Dispenser
- 10 Gallon Steel Trash Receptacle (ITEM #1206-L) with attached hinged lid and trash liner bag retainer bands, with mounting hardware (one (1) 2½" x ¼" and (1) 2¾" x ¼" bolts, washers and locknuts)
- One (1) box DOGIPOT® Smart Liner Trash Bags™ (ITEM #1404) (50 Count)

SEPARATE SHIPPING BOX

• 2" x 2" x 4' - 8' Galvanized Steel Telescopic Mounting Post, with installation hardware (two (2) carriage bolts (2½" x 5/16"), washers and locknuts)

PLEASE CHECK THE ABOVE INVENTORY AND CALL YOUR DISTRIBUTOR IF ANY PARTS ARE MISSING.

INSTALLATION AND OPERATION INSTRUCTIONS

- 1. Select a good visible spot in your community or park where you want to install the Aluminum **DOGIPOT®** HEADER PAK Pet Station.
- 2. Prior to installation, remove the 1¾" x 1¾" x 4' portion of the mounting post from the 2" x 2" x 4' portion of the mounting post before cementing. Insert the larger portion of the mounting post (2" x 2" x 4') approximately 14"

into an 18" deep by 8" diameter hole filled with a 40 lb. bag of "ready to use" concrete mix. To stabilize the post while cementing, place a rod, bolt or other device through the two bottom holes, prior to inserting into the ground and cementing. Level the post in a straight vertical position and let concrete dry for at least 12 hours.

- 3. After the concrete is dry, insert the smaller portion of the post $(1\frac{3}{4}\text{"} \times 1\frac{3}{4}\text{"} \times 4\text{"})$ into the larger cemented portion of the post $(2\text{'} \times 2\text{'} \times 4\text{'})$ until the first 4 holes are lined up between the two posts. Use two (2) carriage bolts, washers and locknuts to fix the telescopic post in position, the upper bolt in the top overlapping hole, pointing from right to left and the lower bolt in the bottom overlapping hole, pointing from front to back. The total height above ground with both post parts should now be approximately 6"6".
- 4. Start by installing the **DOGIPOT®** Pet Sign on top of the 1¾" post, with the upper hole matching the most upper hole in the square post using the enclosed 2¼" bolts, washers and locknuts. Continue installing the Aluminum **DOGIPOT®** HEADER PAK JUNIOR Bag Dispenser according to the mounting instruction enclosed with the Dispenser, ensuring that he upper edge of the Dispenser is approximately **1" below** the lower edge of the **DOGIPOT®** Pet Sign.
- 5. Install the Steel **DOGIPOT®** Trash Receptacle through the pre-drilled top oval holes in the back wall of the receptacle and through the square post with the remaining bolts, washers and locknuts, using the 2¾ bolt on top and the 2½ bolt below. The upper edge of the trash receptacle must be approximately 12½" below the lower end of your Aluminum DOGIPOT® HEADER PAK JUNIOR Bag Dispenser so that the lid may completely open. The upper back wall of the trash receptacle is supposed to touch the head of the lower post carriage bolt, which creates some space between the post and the receptacle, allowing the receptacle lid to open from left to right, without touching the post.
- 6. Insert one of the enclosed **DOGIPOT®** Smart Liner Trash Bags™ into the trash receptacle, folding it over the interior retainer bands. As with any powder coated steel product constantly exposed to the elements, proper installation and general maintenance will help prevent and minimize corrosion and expand the life of the steel trash receptacle (can be upgraded to aluminium (ITEM #1206A-L) for an additional charge). **DOGIPOT®** offers Product Maintenance Paint to help cover any paint chips which may occur in the powder coating during the life of the product.

7. ENJOY WATCHING PET OWNERS PICK UP AFTER THEIR DOGS!





ALUMINUM DOGIPOT® HEADER PAK PET STATION (ITEM #1003HP-L)

SPECIFICATION, INSTALLATION AND OPERATION SHEET

(A) DOGIPOT® PET SIGN (ITEM #1203 / 1204)

- H: 18" x W: 11.5"
- 14 gauge reflective aluminum
- Weight: 1.35 lbs.
- Forest green on white

(B) ALUMINUM DOGIPOT® HEADER PAK JUNIOR BAG DISPENSER (ITEM #1002-2)

- H: 15'5" x W: 9.4" x D: 3.25"
- 12 gauge powder coated forest green aluminum
- Weight: 7 lbs.
- 400 bag capacity
- One bag dispenser slot
- Front locking access panel
- Clearly posted instructions

(C) STEEL TRASH RECEPTACLE WITH LID (ITEM #1206-L)

- H: 23" x 11.5" diameter
- 16 gauge powder coated forest green steel
- Weight: 14.6 lbs.
- 10 gallon capacity with interior trash liner bag retainer bands
- · Attached stainless steel hinged lid
- One (1) box 50 count **DOGIPOT®** Smart Liner Trash Bags[™] (ITEM #1404) included (5 lbs.)

(D) TELESCOPIC GALVANIZED STEEL MOUNTING POST (ITEM #1301-P)

- 2" x 2" x 8'
- 11 gauge galvanized steel
- Weight: 15 lbs.

TOTAL HEIGHT FROM ABOVE GROUND:

• 6'.6"

SPACE BETWEEN DISPENSER AND SIGN:

• 1 0"

SPACE BETWEEN RECEPTACLE AND DISPENSER:

• 12.5"

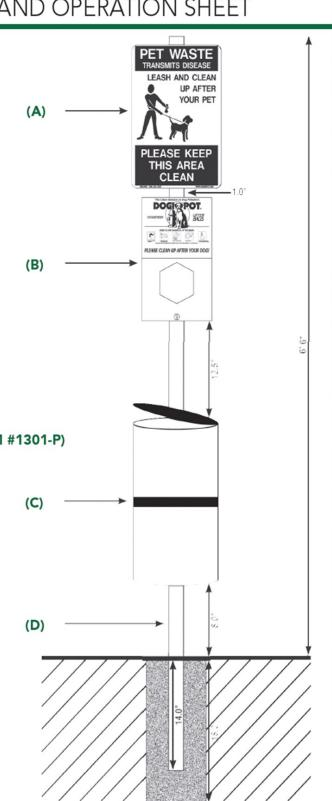
SPACE BETWEEN GROUND AND RECEPTACLE:

• 8.0"

HOLE:

- D: 18.0" x W: 8.0"
- Fill with 40 lbs. "ready to use" cement

TOTAL SHIP WEIGHT: 45 LBS.
(MOUNTING HARDWARE INCLUDED)





3027 Charmbrook Lane Maryland Heights, MO 63043 yuckos@yuckos.com

Tel: 314-770-1500 Fax: 314-291-7667





Client Information Shipping Address:

Aluminum Header Pak Pet Station Order Form

Alι	<u>ıminum Header Pak P</u>	et Station	<u>ı Orde</u>	r Forr	n			
Aluminum Junior Header Pak Pet Station With Aluminum Trash Receptac							Billing Address: (If Di	fferent)
Model #	Product Name		Price Ea	Quantity		Total		
1003HPAL-On	On Leash Pet Station Quantity Of 1-7		\$379.00		\$			
1003HPAL-On	On Leash Pet Station Quantity Of 8-15		\$369.00		\$			
1003HPAL-On	On Leash Pet Station Quantity Of 16+		\$359.00		\$			
1003HPAL-Off	Off Leash Pet Station Quantity Of 1-7		\$379.00		\$			
1003HPAL-Off	Off Leash Pet Station Quantity Of 8-15		\$369.00		\$		Email Address:	
1003HPAL-Off	Off Leash Pet Station Quantity Of 16+		\$359.00		\$			
Α	Aluminum Junior Header Pak Pet Station With Steel Trash Receptacle							
Model #	Product Name		Price Ea	Quantity	_	Total	Contact Number:	
1003HPL-On	On Leash Pet Station Quantity Of 1-7		\$359.00		\$			
1003HPL-On	On Leash Pet Station Quantity Of 8-15		\$349.00		\$			
1003HPL-On	On Leash Pet Station Quantity Of 16+		\$339.00		\$		Payment Me	thod:
1003HPL-Off	Off Leash Pet Station Quantity Of 1-7		\$359.00		\$		Check Number	
1003HPL-Off	Off Leash Pet Station Quantity Of 8-15		\$349.00		\$			
1003HPL-Off	Off Leash Pet Station Quantity Of 16+		\$339.00		\$		Card Number	
	Replacement Parts	And Accessories	s					
Model #	Product Name		Price Ea	Quantity		Total	Exp Date:	CVS Code:
1102	Set Of 2 Keys		\$3.00		\$			
1111	Replacement Lock With 2 Keys		\$12.00		\$			
1203	On Leash Sign		\$25.00		\$		Notes:	
1204	Off Leash Sign		\$25.00		\$		PET RASTE	
1301-P	8' Galvanized Steel Telescopic Post		\$69.95		\$		A A	
1206A-L	Aluminum Trash Receptacle Quantity (Of 1-30	\$199.00		\$		PLEASE AREP THIS AREA CLAIM	
1206A-L	Aluminum Trash Receptacle Quantity (\$187.00		\$		- Harrison	
1206A-L	Aluminum Trash Receptacle Quantity (\$179.00		\$			
1206-L	Steel Trash Receptacle Quantity Of 1-3		\$179.00		\$			
1206-L	Steel Trash Receptacle Quantity Of 31-		\$169.00		\$			
1206-L	Steel Trash Receptacle Quantity Of 61-		\$159.00		\$			
1002HP-4	Header Pak Jr Dispenser Quantity Of 1		\$119.00		\$			
1002HP-4	Header Pak Jr Dispenser Quantity Of 1		\$109.00		\$		Shipping C	ost
1002HP-4	Header Pak Jr Dispenser Quantity Of 2		\$99.00		\$		Over 250 Lbs Must	
1002HP-4	Header Pak Jr Dispenser Quantity Of 5		\$95.00		\$		Purchasing \$	Shipping \$
DECAL HP	Junior Header Pak Dispenser Decal 9" \		\$5.95		\$		\$0 To \$10	\$3.00
1002HP-L	Replacemet Lid W/Decal, Lock And Set		\$44.00		\$		\$10.01 To \$23	\$7.00
1002HP-H	Replacement 3-Prong Bag Holder	•	\$44.00		\$		\$23.01 To \$100	\$12.00
1002HP-CK	Header Pak Bag Dispener Conversion K	(it	\$65.00		\$		\$100.01 To \$220	\$29.00
1619	Maintenance Spray Paint		\$5.95		\$		\$220.01 To \$300	\$40.00
	Header Pak Litter Bags	2,000 Bags Per C	Case				\$300.01 To \$350	\$45.00
Model #	Product Name		Price Ea	Quantity		Total	\$350.01 To \$400	\$55.00
1402HP	Header Pak Case (Quantity 1-6 Cases)		\$100.00		\$		\$400.01 To \$450	\$60.00
1402HP	Header Pak Case (Quantity 7-12 Cases	3)	\$89.00		\$		\$450.01 To \$500	\$70.00
1402HP	Header Pak Case (Quantity 13-89 Case	es)	\$78.00		\$		\$500.01 To \$600	\$80.00
1402HP	Header Pak Case (Quantity 90+ Cases)		\$68.00		\$		\$600.01 To \$700	\$90.00
	Trash Liners 50	Bags Per Box					\$700.01 To \$800	\$95.00
1404	Trash Liner Bags (Quantity 1-7 Cases)		\$17.50		\$		\$800.01 To \$900	\$100.00
1404	Trash Liner Bags (Quantity 8-15 Cases)		\$16.25		\$		\$900.01 To \$1000	\$110.00
1404	Trash Liner Bags (Quantity 16+ Cases)		\$15.00		\$		\$1000.01 To \$1100	\$135.00
Orders Outside Contin	ental USA Must Be Quoted		Item	Subtotal:	\$		Over \$1100.01	\$160.00
Clients Are Responsibl	e For All Brokerage Fees And Custom Charges	Shipping	g (Use Char	t On Left)	\$		All Returns Are S	Subject
Seller Not Responsible	e For Customs Delays	MO Sales Tax, If	Applicable	(7.613%)	\$		To 20% Restocking	Fee And

Total: \$

All Shipping Paid By Purchaser

Poly Junior Pet Station #1010









Comes With A Choice Of 'On Leash' Or 'Off Leash' Signage



On Leash #1203

Signage

- 18-Gauge Aluminum
- Reflective
- 18" High By 11.5" Wide



Off Leash #1204

Poly Junior Dispenser

- #1007-2
- 2.5 mm ABS/PP Polyethylene
- Forest Green
- Bottom Locking Access Panel
- Clear Instructions Posted
- Easy & Versatile Installation
- Measures 17" x 9.4" x 3.25"

2 Rolls Of Litter Bags

- #1402
- 200 Bags Per Roll (400 Bags)
- 8" Wide x 13" Tall
- Perforated Bag Separation
- Opaque Green

Poly Trash Receptacle

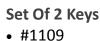
- #1208-L
- 10 Gallon
- 21" x 13" x 12"
- A Snap-On Lid Holds Trash Liner In Place
- Not Meant For Channel Posts

(Voids Warranty If Attached To Channel Post)









Lock

#1107





1 Box Of Trash Liner Bags

- #1404
- 50 Bags Per Box
- Heavy-Duty, 10-15 Gallons





8' Telescoping Composite Green Post

- #1304
- 2" W x 2" D x 4'-8' H

Available Replacements:

- Poly Junior Outer Shell Only #1007-0
- Poly Junior Insert With Lock And Set Of Two Keys #1007-I
- Lock With Set Of Two Keys #1107
- Set Of Two Keys #1109
- Lid For New Style Trash Receptacle #1210-N
- Lid For Old Style Trash Receptacle (Pre-2008) #1210-O

Replacement Keys, Locks, And Other Parts Available





POLY DOGIPOT® PET STATION (ITEM #1010)

SPECIFICATION, INSTALLATION AND OPERATION SHEET



YOUR POLY DOGIPOT® PET STATION INCLUDES:

- Poly DOGIPOT® Pet Sign, with mounting hardware (two (2) 2¼" x ¼" bolts, washers and locknuts)
- Poly DOGIPOT® Junior Bag Dispenser (ITEM #1007-2), with mounting hardware (one (1) 2¼" x ¼" shoulder bolt and one (1) 2½" x ¼" bolt, washers and locknuts)
- Two (2) keys for Dispenser bottom locking access tray /insert
- Two (2) rolls of DOGIPOT® Smart Litter Pick Up Bags™ (ITEM #1402) (200 count per roll), installed in DOGIPOT® Junior Bag Dispenser
- 10 gallon Poly Trash Receptacle (ITEM #1208-L) with attachable lid with mounting hardware (two (2) 2¾" x ¼" bolts, washers, fender washers and locknuts)
- One (1) box DOGIPOT® Smart Liner Trash Bags™ (ITEM #1404) (50 Count)

SEPARATE SHIPPING BOX

• 2" x 2" x 4' - 8' Poly Telescopic Mounting Post, with installation hardware (two (2) carriage bolts ($2\frac{1}{2}$ " x 5/16"), washers and locknuts)

PLEASE CHECK THE ABOVE INVENTORY AND CALL YOUR DISTRIBUTOR IF ANY PARTS ARE MISSING.

INSTALLATION AND OPERATION INSTRUCTIONS

- 1. Select a good visible spot in your community or park where you want to install the Poly **DOGIPOT®** Pet Station.
- 2. Prior to installation, remove the 1¾" x 1¾" x 4' portion of the mounting post from the 2" x 2" x 4' portion of the mounting post before cementing. Insert the larger portion of the mounting post (2" x 2" x 4') approximately 14"

into an 18" deep by 8" diameter hole filled with a 40 lb. bag of "ready to use" concrete mix. To stabilize the post while cementing, place a rod, bolt or other device through the two bottom holes, prior to inserting into the ground and cementing. Level the post in a straight vertical position and let concrete dry for at least 12 hours. (NOTE: the three holes 1½" apart indicate the top of the 2" portion of the post).

- 3. After the concrete is dry, insert the smaller portion of the post (1¾" x 1¾" x 4') into the larger cemented portion of the post (2' x 2' x 4') until the bottom two holes of the 1¾" post are aligned with the upper two holes of the 2" post. (NOTE: the two holes 1½" apart indicate the bottom of the 1¾" post). Insert the two (2) 2½" x 5/16" carriage bolts through the aligned post holes from front to back and affix the washers and locknuts to fix the telescopic post in position. The total height above ground with both post parts should now be approximately 6'6". (NOTE: the 4th hole down from the top of the 2" post is for installation of the Poly DOGIPOT® Trash receptacle).
- 4. Start by installing the **DOGIPOT®** Pet Sign on top of the 1¾" post, with the upper hole matching the most upper hole in the square post using the enclosed 2½" bolts, washers and locknuts. **Continue installing the Poly DOGIPOT® Junior Bag Dispenser according to the mounting instructions enclosed with the Dispenser,** ensuring that the upper edge of the Dispenser is approximately 1" **below** the lower edge of the **DOGIPOT®** Pet Sign. (NOTE: the 2¼" x ¼" shoulder bolt is to be installed with an exterior washer in the top mounting hole of the **Dispenser**. **DO NOT OVER-TIGHTEN TO AVOID POSSIBLE CRACKING OF DISPENSER UNIT**).
- 5. Install the Poly **DOGIPOT®** Trash Receptacle through the pre-drilled holes in the back wall of the receptacle and through the square post with the remaining bolts, washers and locknuts. **ATTACH THE LID TO THE WASTE RECEPTACLE PRIOR TO MOUNTING**. Use the 2" fender washers for installation on the inside of the receptacle. The upper edge of the trash receptacle must be approximately 11.5" below the lower end of your Poly **DOGIPOT®** Junior Bag Dispenser. The trash receptacle lid will open to a pre-determined angle to prevent it from being over extended. The receptacle lid will hit the post when it is fully opened.
- 6. Insert one of the enclosed **DOGIPOT®** Smart Liner Trash Bags™ into the trash receptacle, folding it over the edge of the receptacle and close the trash receptacle lid.
- 7. ENJOY WATCHING PET OWNERS PICK UP AFTER THEIR DOGS!





POLY DOGIPOT® PET STATION (ITEM #1010)

SPECIFICATION, INSTALLATION AND OPERATION SHEET

(A) DOGIPOT® PET SIGN (ITEM #1203 / 1204)

- H: 18" x W: 11.5"
- 14 gauge reflective aluminum
- Weight: 1.35 lbs.
- Forest green on white

(B) POLY DOGIPOT® JUNIOR BAG DISPENSER (ITEM #1007-2)

- H: 17" x W: 10" x D: 3"
- 2.5 mm ABS / PP forest green polyethylene
- Weight: 5 lbs.
- 400 bag capacity
- Two diamond shaped bag dispenser slots
- Bottom locking access tray / insert
- Clearly posted instructions

(C) POLY TRASH RECEPTACLE WITH LID (ITEM #1208-L)

- H: 21" x W: 13" x D: 12"
- 2.5 mm ABS / PP forest green polyethylene
- Weight: 4 lbs.
- 10 gallon capacity
- Attachable hinged lid (ITEM #1210-N)
- One (1) box 50 count **DOGIPOT®** Smart Liner Trash Bags™ (ITEM #1404) included (5 lbs.)

(D) TELESCOPIC POLY MOUNTING POST (ITEM #1304)

- 2" x 2" x 8'
- .125 gauge fiberglass
- Weight: 8 lbs.

TOTAL HEIGHT FROM ABOVE GROUND:

• 6'.6"

SPACE BETWEEN DISPENSER AND SIGN:

• 1.0"

SPACE BETWEEN RECEPTACLE AND DISPENSER:

• 11.5"

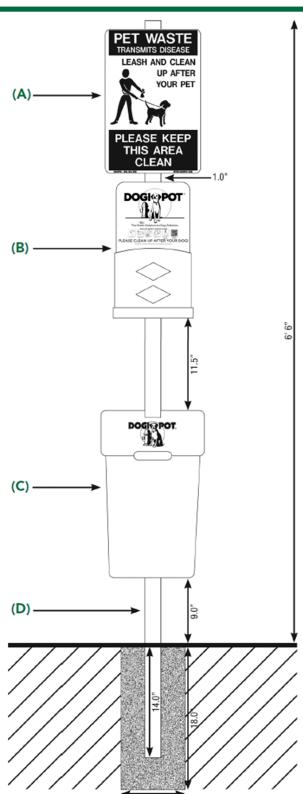
SPACE BETWEEN GROUND AND RECEPTACLE:

• 9.0"

HOLE:

- D: 18.0" x W: 8.0"
- Fill with 40 lbs. "ready to use" cement

TOTAL SHIP WEIGHT: 36 LBS.
(MOUNTING HARDWARE INCLUDED)





3027 Charmbrook Lane Maryland Heights, MO 63043 yuckos@yuckos.com







Client Information Shipping Address:

Over \$1100.01

\$160.00

Poly Pet Station Order Form

Clients Are Responsible For All Brokerage Fees And Custom Charges

	Poly Pet Station Orde	er Form					
Р	Poly Pet Station With Poly Trash Receptacle And Composite Green Post					Billing Address: (If Di	fferent)
Model #	Product Name	Price Ea	Quantity		Гotal	7	
1010-On	On Leash Pet Station Quantity Of 1-7	\$265.00		\$			
1010-On	On Leash Pet Station Quantity Of 8-15	\$255.00		\$			
1010-On	On Leash Pet Station Quantity Of 16+	\$245.00		\$			
1010-Off	Off Leash Pet Station Quantity Of 1-7	\$265.00		\$			
1010-Off	Off Leash Pet Station Quantity Of 8-15	\$255.00		\$		Email Address:	
1010-Off	Off Leash Pet Station Quantity Of 16+	\$245.00		\$		7	
	Replacement Parts And Acces	ssories		•			
Model #	Product Name	Price Ea	Quantity		Гotal	Contact Number:	
1109	Set Of 2 Keys	\$3.00		\$			
1107	Replacement Lock With 2 Keys	\$12.00		\$			
1203	On Leash Sign	\$25.00		\$		Payment Me	ethod:
1204	Off Leash Sign	\$25.00		\$		Check Number	
1304	8' Composite Green Telescopic Post	\$69.95		\$			
1208	Poly Trash Receptacle Quantity Of 1-30	\$85.00		\$			
1208	Poly Trash Receptacle Quantity Of 31-60	\$75.00		\$		Card Number	
1208	Poly Trash Receptacle Quantity Of 61+	\$65.00		\$			
1210-N	Lid For New Style Trash Receptacle (Has Notch)	\$15.00		\$			
1210-O	Lid For Old Style Trash Receptacle (No Notch)	\$15.00		\$		Exp Date:	CVS Code:
1007-2	Poly Junior Dispenser Quantity Of 1-14	\$79.00		\$			
1007-2	Poly Junior Dispenser Quantity Of 15-25	\$75.00		\$		Notes:	
1007-2	Poly Junior Dispenser Quantity Of 26-49	\$70.00		\$			
1007-2	Poly Junior Dispenser Quantity Of 50+	\$65.00		\$			
1007-O	Poly Junior Outer Shell Only	\$25.00		\$			
1007-I	Poly Junior Insert With Lock And Set Of 2 Keys	\$44.00		\$			
	Smart Litter Pick Up Bags - Rolled 20	0 Bags Per Ro	oll				
Model #	Product Name	Price Ea	Quantity		Total		
1402-S	Single Roll	\$10.95		\$			
1402-10	10 Roll Case Of Litter Bags	\$81.00		\$			
1402-20	20 Roll Case Of Litter Bags	\$152.00		\$		_	
1402-30	30 Roll Case (Quantity 1-4 Cases)	\$216.00		\$		4	
1402-30	30 Roll Case (Quantity 5-10 Cases)	\$189.00		\$			
1402-30	30 Roll Case (Quantity 11-29 Cases)	\$177.00		\$		Shipping (
1402-30	30 Roll Case (Quantity 30+ Cases)	\$168.00		\$		Over 250 Lbs Mus	
	Trash Liners 50 Bags Per B					Purchasing \$	Shipping \$
Model #	Product Name	Price Ea	Quantity		Total	\$0 To \$10	\$3.00
1404	Trash Liner Bags (Quantity 1-7 Cases)	\$17.50		\$		\$10.01 To \$23	\$7.00
1404	Trash Liner Bags (Quantity 8-15 Cases)	\$16.25		\$		\$23.01 To \$100	\$12.00
1404	Trash Liner Bags (Quantity 16+ Cases)	\$15.00		\$		\$100.01 To \$220	\$29.00
			n Subtotal:			\$220.01 To \$300	\$40.00
STATE OF THE PARTY OF	Control of the contro	ping (Use Cha	•			\$300.01 To \$350	\$45.00
	MO Sales Ta	x, If Applicabl				\$350.01 To \$400	\$55.00
			Total:	\$		\$400.01 To \$450	\$60.00
						\$450.01 To \$500	\$70.00
(-)						\$500.01 To \$600	\$80.00
						\$600.01 To \$700	\$90.00
J.						\$700.01 To \$800	\$95.00
						\$800.01 To \$900 \$900.01 To \$1000	\$100.00
	All Returns Are Subject To 20% Restocking Fee And All Shipping Paid By Purchaser Orders Outside Continental USA Must Be Quoted - Seller Not Responsible For Customs Delays						\$110.00
Oraers (Outside Continental USA Must Be Quoted - Seller No	•		ns De	idys	\$1000.01 To \$1100	\$135.00

Aluminum Junior Pet Station Without Trash Receptacle









Comes With A Choice Of 'On Leash' Or 'Off Leash' Signage



On Leash #1203

Signage

- 18-Gauge Aluminum
- Reflective
- 18" High By 11.5" Wide



Off Leash #1204

Aluminum Junior Dispenser

- #1002-2
- 12 Gauge Aluminum
- Powder Coated Aluminum
- Forest Green
- Locking Access Panel
- Clear Instructions Posted
- Easy & Versatile Installation
- Measures 15.5" x 9.4" x 3.25"





2 Rolls Of Litter Bags

- #1402
- 200 Bags Per Roll (400 Bags)
- 8" Wide x 13" Tall
- Perforated Bag Separation
- Opaque Green



Set Of 2 Keys

• #1102

Lock

• #1105



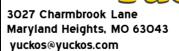
8' Telescoping Galvanized Steel Post

- #1301-P
- 2" W x 2" D x 4'-8' H

Available Replacements:

- Cover For Dispenser With Decal, Lock And Set Of Two Keys #1002-L
- Lock With Set Of Two Keys #1105
- Set Of Two Keys #1102
- Junior Dispenser Decal 9" W X 8.25" H
- Maintenance Spray Paint #1619

Replacement Keys, Locks, And Other Parts Available



Tel: 314-770-1500 Fax: 314-291-7667





Client Information Shipping Address:

Aluminum Junior Pet Station Without Trash Receptacle Order Form

Billing Address: (If Different)

	Aluminum Junior Pet Station Without Tra				
Model #	Product Name	Price Ea	Quantity	Total]
1003-On W	On Leash Pet Station NT Quantity Of 1-7	\$210.00		\$	
1003-On W	On Leash Pet Station NT Quantity Of 8-15	\$205.00		\$	
1003-On W	On Leash Pet Station NT Quantity Of 16+	\$195.00		\$	
1003-Off W	Off Leash Pet Station NT Quantity Of 1-7	\$210.00		\$	Email Address:
1003-Off W	Off Leash Pet Station NT Quantity Of 8-15	\$205.00		\$	
1003-Off W	Off Leash Pet Station NT Quantity Of 16+	\$195.00		\$	
	Replacement Parts And Accesso	ries			Contact Number:
Model #	Product Name	Price Ea	Quantity	Total	
1102	Set Of 2 Keys	\$3.00		\$	
1105	Replacement Lock With 2 Keys	\$12.00		\$	Payment Method:
1203	On Leash Sign	\$25.00		\$	Check Number
1204	Off Leash Sign	\$25.00		\$	
1301-P	8' Galvanized Steel Telescopic Post	\$69.95		\$	Card Number
DECAL J	Junior Dispenser Decal 9" W X 8.25" H	\$5.95		\$	
1002-L	Replacemet Lid W/Decal, Lock And Set Of 2 Keys	\$44.00		\$	Exp Date: CVS Code:
1619	Maintenance Spray Paint	\$5.95		\$	
1002-2	Aluminum Jr Dispenser Quantity Of 1-14	\$99.00		\$	
1002-2	Aluminum Jr Dispenser Quantity Of 15-25	\$89.00		\$	Notes:
1002-2	Aluminum Jr Dispenser Quantity Of 26-49	\$79.00		\$	
1002-2	Aluminum Jr Dispenser Quantity Of 50+	\$75.00		\$	
	Smart Litter Pick Up Bags - Rolled 200 Bags Per Roll]
Model #	Product Name	Price Ea	Quantity	Total	1
1402-S	Single Roll	\$10.95		\$	
1402-10	10 Roll Case Of Litter Bags	\$81.00		\$]

\$152.00

\$216.00

\$189.00

\$177.00

\$168.00



1402-20

1402-30

1402-30

1402-30

1402-30



20 Roll Case Of Litter Bags

30 Roll Case (Quantity 1-4 Cases)

30 Roll Case (Quantity 5-10 Cases)

30 Roll Case (Quantity 11-29 Cases)

Item Subtotal:	\$ Purchasing \$
Shipping (Use Chart On Left)	\$ \$0 To \$10
MO Sales Tax, If Applicable (7.613%)	\$ \$10.01 To \$23
Total:	\$ \$23.01 To \$100
	\$100.01 To \$220
	\$220.01 To \$300
	\$300.01 To \$350

\$

\$

Orders Outside Continental USA Must Be Quoted
Seller Not Responsible For Customs Delays
Clients Are Responsible For All Brokerage Fees And Custom Charges

All Returns Are Subject To 20% Restocking Fee And All Shipping Paid By Purchaser

Shipping Cost

Over 250 Lbs Must Be Quoted

\$350.01 To \$400

\$400.01 To \$450

\$450.01 To \$500

\$500.01 To \$600

\$600.01 To \$700

\$700.01 To \$800

\$800.01 To \$900

Over \$1100.01

\$900.01 To \$1000

\$1000.01 To \$1100

\$3.00 \$7.00 \$12.00 \$29.00 \$40.00

\$55.00

\$60.00

\$70.00

\$80.00

\$90.00

\$95.00

\$100.00

\$110.00

\$135.00

\$160.00

Aluminum Mini Junior Pet Station Without Trash Receptacle 314-770-1500











Comes With A Choice Of 'On Leash' Or 'Off Leash' Signage



On Leash #1203

Signage

- 18-Gauge Aluminum
- Reflective
- 18" High By 11.5" Wide



Off Leash #1204

Aluminum Mini Junior Dispenser

- #1002M-2
- 14 Gauge Aluminum
- Powder Coated Aluminum
- Forest Green
- Front Locking Access Panel
- Clear Instructions Posted
- Easy & Versatile Installation
- Measures 12.5" x 9" x 3.5"
- Front Panel Hinged To Bottom





2 Rolls Of Litter Bags

- #1402
- 200 Bags Per Roll (400 Bags)
- 8" Wide x 13" Tall
- **Perforated Bag Separation**
- Opaque Green



Set Of 2 Keys

- #1102
- Lock
- #1105





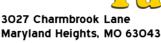
8' Telescoping Galvanized Steel Post

- #1301-P
- 2" W x 2" D x 4'-8' H

Available Replacements:

- Lock With Set Of Two Keys #1105
- Set Of Two Keys #1102
- Maintenance Spray Paint #1619

Replacement Keys, Locks, And Other Parts Available



Maryland Heights, MO 63043 yuckos@yuckos.com







Client Information Shipping Address:

Billing Address: (If Different)

Payment Method:

CVS Code:

\$3.00

\$7.00

\$12.00

Email Address:

Aluminum Mini Junior Pet Station Without Trash Receptacle Order Form

Aluminum Mini Junior Pet Station Without Trash Receptacle							
Model #	Product Name	Price Ea	Quantity	Total			
Mini A On W	On Leash Pet Station NT Quantity Of 1-7	\$200.00		\$			
Mini A On W	On Leash Pet Station NT Quantity Of 8-15	\$195.00		\$			
Mini A On W	On Leash Pet Station NT Quantity Of 16+	\$185.00		\$			
Mini A Off W	Off Leash Pet Station NT Quantity Of 1-7	\$200.00		\$			
Mini A Off W	Off Leash Pet Station NT Quantity Of 8-15	\$195.00		\$			
Mini A Off W	Off Leash Pet Station NT Quantity Of 16+	\$185.00		\$			
	Renlacement Parts And Accessories						

	Contact Number:				
Model #	Product Name	Price Ea	Quantity	Total	1
1102	Set Of 2 Keys	\$3.00		\$	1
1105	Replacement Lock With 2 Keys	\$12.00		\$	Payment
1203	On Leash Sign	\$25.00		\$	Check Number
1204	Off Leash Sign	\$25.00		\$	
1301-P	8' Galvanized Steel Telescopic Post	\$69.95		\$	Card Number
1619	Maintenance Spray Paint	\$5.95		\$	
1002M-2	Aluminum Mini Jr Dispenser Quantity Of 1-14	\$89.00		\$	Exp Date:
1002M-2	Aluminum Mini Jr Dispenser Quantity Of 15-25	\$80.00		\$	
1002M-2	Aluminum Mini Jr Dispenser Quantity Of 26-49	\$75.00		\$	
1002M-2	Aluminum Mini Jr Dispenser Quantity Of 50+	\$70.00		\$	Notes:

Smart Litter Pick Up Bags - Rolled 200 Bags Per Roll						
Model #	Product Name	Price Ea	Quantity	Total		
1402-S	Single Roll	\$10.95		\$		
1402-10	10 Roll Case Of Litter Bags	\$81.00		\$		
1402-20	20 Roll Case Of Litter Bags	\$152.00		\$		
1402-30	30 Roll Case (Quantity 1-4 Cases)	\$216.00		\$		
1402-30	30 Roll Case (Quantity 5-10 Cases)	\$189.00		\$		
1402-30	30 Roll Case (Quantity 11-29 Cases)	\$177.00		\$		
1402-30	30 Roll Case (Quantity 30+ Cases)	\$168.00		\$		

	9100.00		Ψ			
Item Subtotal:		\$	Shipping Cost			
Shippir	ng (Use Cha	rt On Left)	\$	Over 250 Lbs Must	Be Quoted	
MO Sales Tax, I	f Applicable	e (7.613%)	\$	Purchasing \$	Shipping \$	
		Total:	\$	\$0 To \$10	\$3.00	





\$100.01 To \$220 \$29.00 \$220.01 To \$300 \$40.00 \$300.01 To \$350 \$45.00 \$350.01 To \$400 \$55.00 \$400.01 To \$450 \$60.00 \$450.01 To \$500 \$70.00 \$500.01 To \$600 \$80.00 \$600.01 To \$700 \$90.00 \$700.01 To \$800 \$95.00 \$800.01 To \$900 \$100.00 \$900.01 To \$1000 \$110.00 \$1000.01 To \$1100 \$135.00 Over \$1100.01 \$160.00 All Returns Are Subject

\$10.01 To \$23

\$23.01 To \$100

Orders Outside Continental USA Must Be Quoted Seller Not Responsible For Customs Delays Clients Are Responsible For All Brokerage Fees And Custom Charges

To 20% Restocking Fee And All Shipping Paid By Purchaser

Aluminum Header Pak Junior Pet Station Without Trash Receptacle









Comes With A Choice Of 'On Leash' Or 'Off Leash' Signage



On Leash #1203

Signage

- 18-Gauge Aluminum
- Reflective
- 18" High By 11.5" Wide



Off Leash #1204

Aluminum Header Pak Junior Dispenser

- #1002HP-4
- 12 Gauge Aluminum
- Powder Coated Aluminum
- Forest Green
- Locking Access Panel
- Clear Instructions Posted
- Easy & Versatile Installation
- Measures 15.5" x 9.4" x 3.25"







2 Header Pak Litter Bag Cards

- #1402HP
- 200 Bags Per Card (400 Bags)
- 8" Wide x 13" Tall
- Perforated Bag Separation
- Opaque Green



Set Of 2 Keys
• #1102

Lock

• #1111



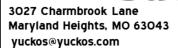
8' Telescoping Galvanized Steel Post

- #1301-P
- 2" W x 2" D x 4'-8' H

Available Replacements:

- Header Pak Replacement Lid With Decal, Lock And Two Keys #1002HP-L
- 3-Prong Bag Holder #1002HP-H
- Lock With Set Of Two Keys #1111
- Set Of Two Keys #1102
- Header Pak Junior Dispenser Decal 9" W X 7.5" H
- Maintenance Spray Paint #1619

Replacement Keys, Locks, And Other Parts Available



Tel: 314-770-1500 Fax: 314-291-7667





Client Information
Shipping Address:

Aluminum Header Pak Pet Station Without Trash Receptacle Order Form

Billing Address: (If Different)

	without Trash Receptacle O	ruer ro	1111			
,	Aluminum Junior Header Pak Pet Station Withou	ıt Trash Rec	eptacle		1	
Model #	Product Name	Price Ea	Quantity	Total	1	
1003HP-On W	On Leash Pet Station NT Quantity Of 1-7	\$230.00		\$		
1003HP-On W	On Leash Pet Station NT Quantity Of 8-15	\$220.00		\$		
1003HP-On W	On Leash Pet Station NT Quantity Of 16+	\$210.00		\$	Email Address:	
1003HP-Off W	Off Leash Pet Station NT Quantity Of 1-7	\$230.00		\$		
1003HP-Off W	Off Leash Pet Station NT Quantity Of 8-15	\$220.00		\$		
1003HP-Off W	Off Leash Pet Station NT Quantity Of 16+	\$210.00		\$	Contact Number:	
	Replacement Parts And Accessor	ries				
Model #	Product Name	Price Ea	Quantity	Total		
1102	Set Of 2 Keys	\$3.00		\$	Payment Me	thod:
1111	Replacement Lock With 2 Keys	\$12.00		\$	Check Number	
1203	On Leash Sign	\$25.00		\$		
1204	Off Leash Sign	\$25.00		\$	Card Number	
1301-P	8' Galvanized Steel Telescopic Post	\$69.95		\$		
1002HP-4	Header Pak Jr Dispenser Quantity Of 1-14	\$119.00		\$	Exp Date:	CVS Code:
1002HP-4	Header Pak Jr Dispenser Quantity Of 15-25	\$109.00		\$		
1002HP-4	Header Pak Jr Dispenser Quantity Of 26-49	\$99.00		\$		
1002HP-4	Header Pak Jr Dispenser Quantity Of 50+	\$95.00		\$	Notes:	
DECAL HP	Junior Header Pak Dispenser Decal 9" W X 7.5" H	\$5.95		\$		
1002HP-L	Replacemet Lid W/Decal, Lock And Set Of 2 Keys	\$44.00		\$		
1002HP-H	Replacement 3-Prong Bag Holder	\$44.00		\$		
1002HP-CK	Header Pak Bag Dispener Conversion Kit	\$65.00		\$	_	
1619	Maintenance Spray Paint	\$5.95		\$		
	Header Pak Litter Bags 2,000 Bags Pe	er Case				
Model #	Product Name	Price Ea	Quantity	Total]	
1402HP	Header Pak Case (Quantity 1-6 Cases)	\$100.00		\$		
1402HP	Header Pak Case (Quantity 7-12 Cases)	\$89.00		\$	Shipping Co	ost
1402HP	Header Pak Case (Quantity 13-89 Cases)	\$78.00		\$	Over 250 Lbs Must	Be Quoted
1402HP	Header Pak Case (Quantity 90+ Cases)	\$68.00		\$	Purchasing \$	Shipping \$
			n Subtotal:	•	\$0 To \$10	\$3.00
	Shipp	ing (Use Cha	rt On Left)	Ś	\$10.01 To \$23	\$7.00





Shipping (Use Chart On Left) \$ \$10.01 To \$23 \$7.00 MO Sales Tax, If Applicable (7.613%) \$ \$23.01 To \$100 \$12.00 Total: \$ \$100.01 To \$220 \$29.00 \$220.01 To \$300 \$40.00 \$300.01 To \$350 \$45.00 \$350.01 To \$400 \$55.00 \$400.01 To \$450 \$60.00 \$450.01 To \$500 \$70.00 \$500.01 To \$600 \$80.00 \$600.01 To \$700 \$90.00 \$95.00 \$700.01 To \$800 \$800.01 To \$900 \$100.00 \$900.01 To \$1000 \$110.00 \$1000.01 To \$1100 \$135.00 Over \$1100.01 \$160.00

Orders Outside Continental USA Must Be Quoted - Seller Not Responsible For Customs Delays Clients Are Responsible For All Brokerage Fees And Custom Charges All Returns Are Subject
To 20% Restocking Fee And
All Shipping Paid By Purchaser

Poly Junior Pet Station Without Trash Receptacle









Comes With A Choice Of 'On Leash' Or 'Off Leash' Signage



On Leash #1203

Signage

- 18-Gauge Aluminum
- Reflective
- 18" High By 11.5" Wide



Off Leash #1204

Poly Junior Dispenser

- #1007-2
- 2.5 mm ABS/PP Polyethylene
- Forest Green
- Bottom Locking Access Panel
- Clear Instructions Posted
- Easy & Versatile Installation
- Measures 17" x 9.4" x 3.25"





2 Rolls Of Litter Bags

- #1402
- 200 Bags Per Roll (400 Bags)
- 8" Wide x 13" Tall
- Perforated Bag Separation
- Opaque Green



Set Of 2 Keys

• #1109



• #1107



8' Telescoping Composite Green Post

- #1304
- 2" W x 2" D x 4'-8' H

Available Replacements:

- Poly Junior Outer Shell Only #1007-0
- Poly Junior Insert With Lock And Set Of Two Keys #1007-I
- Lock With Set Of Two Keys #1107
- Set Of Two Keys #1109
- Lid For New Style Trash Receptacle #1210-N
- Lid For Old Style Trash Receptacle (Pre-2008) #1210-O

Replacement Keys, Locks, And Other Parts Available



3027 Charmbrook Lane Maryland Heights, MO 63043 yuckos@yuckos.com

Tel: 314-770-1500 Fax: 314-291-7667





Client Information Shipping Address:

Poly Pet Station Without Trash Receptacle

Billing Address: (If Different)

Pol	y Pet Station Without Trash Receptacle And W	ith Compos	ite Green	Post	
Model #	Product Name	Price Ea	Quantity	Total]
1010-On W	On Leash Pet Station NT Quantity Of 1-7	\$190.00		\$	
1010-On W	On Leash Pet Station NT Quantity Of 8-15	\$180.00		\$	
1010-On W	On Leash Pet Station NT Quantity Of 16+	\$17.00		\$	
1010-Off W	Off Leash Pet Station NT Quantity Of 1-7	\$190.00		\$	Email Address:
1010-Off W	Off Leash Pet Station NT Quantity Of 8-15	\$180.00		\$	
1010-Off W	Off Leash Pet Station NT Quantity Of 16+	\$170.00		\$	
	Replacement Parts And Acces	Contact Number:			

	Trapido Transport				
Model #	Product Name	Price Ea	Quantity	Total	
1109	Set Of 2 Keys	\$3.00		\$	
1107	Replacement Lock With 2 Keys	\$12.00		\$	Payment Method:
1203	On Leash Sign	\$25.00		\$	Check Number
1204	Off Leash Sign	\$25.00		\$	
1304	8' Composite Green Telescopic Post	\$69.95		\$	
1007-2	Poly Junior Dispenser Quantity Of 1-14	\$79.00		\$	Card Number
1007-2	Poly Junior Dispenser Quantity Of 15-25	\$75.00		\$	
1007-2	Poly Junior Dispenser Quantity Of 26-49	\$70.00		\$	
1007-2	Poly Junior Dispenser Quantity Of 50+	\$65.00		\$	Exp Date: CVS Code:
1007-O	Poly Junior Outer Shell Only	\$25.00		\$	

1007-I	Poly Junior Insert With Lock And Set Of 2 Keys	\$44.00		\$	Notes:	
Smart Litter Pick Up Bags - Rolled 200 Bags Per Roll						
N 4 I - I - M	Dona dona Allana	D . E	A .:.	T-4-I	1	

Model #	Product Name	Price Ea	Quantity	Total
1402-S	Single Roll	\$10.95		\$
1402-10	10 Roll Case Of Litter Bags	\$81.00		\$
1402-20	20 Roll Case Of Litter Bags	\$152.00		\$
1402-30	30 Roll Case (Quantity 1-4 Cases)	\$216.00		\$
1402-30	30 Roll Case (Quantity 5-10 Cases)	\$189.00		\$
1402-30	30 Roll Case (Quantity 11-29 Cases)	\$177.00		\$
1402-30	30 Roll Case (Quantity 30+ Cases)	\$168.00		\$

Item Subtotal: \$

Shipping (Use Chart On Left) \$ **Shipping Cost** MO Sales Tax, If Applicable (7.613%) \$

Total: \$

Over 250 Lbs Must Be Quoted





Shipping \$
\$3.00
\$7.00
\$12.00
\$29.00
\$40.00
\$45.00
\$55.00
\$60.00
\$70.00
\$80.00
\$90.00
\$95.00
\$100.00
\$110.00
\$135.00

\$160.00

Over \$1100.01

All Returns Are Subject To 20% Restocking Fee And All Shipping Paid By Purchaser Orders Outside Continental USA Must Be Quoted - Seller Not Responsible For Customs Delays Clients Are Responsible For All Brokerage Fees And Custom Charges

Aluminum DogValet #1001-2











Aluminum DogValet

- #1001-2
- 40.4" Tall x 17" Wide x 10.6" Deep
- Front Locking Access Lid
- 13 Gauge Aluminum
- **Powder Coated Forest Green**
- **Clear Instructions On Top**

2 Rolls Of Litter Bags

- #1402
- 200 Bags Per Roll (400 Bags)
- 8" Wide x 13" Tall
- Perforated Bag Separation
- **Opaque Green**






#1102

Lock

#1106



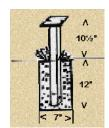
1 Box Of Trash Liner Bags

- #1404
- 50 Bags Per Box
- Heavy-Duty, 10-15 Gallons



Aluminum Mounting Post With Plate

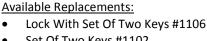
- Post 1.5" x 1.5" x 22"
- Top Plate 3" x 3.5"





- Set Of Two Keys #1102
- Pair Of Rubber Side Flaps #1509
- Aluminum DogValet Decal 16" W X 9.5" H
- Maintenance Spray Paint #1619





Replacement Keys, Locks, And Other Parts Available





ALUMINUM DOGIPOT® DOGVALET® (ITEM #1001-2)

SPECIFICATION, INSTALLATION AND OPERATION SHEET



YOUR ALUMINUM DOGIPOT® DOGVALET® INCLUDES:

- Aluminum **DOGIPOT®** DOGVALET®, forest green
- Two (2) keys for locking front access lid (same key fits all DOGIPOT® dispensers except ITEM #1007-2)
- Two (2) rolls of DOGIPOT® Smart Litter Pick Up Bags™ (ITEM #1402 (200 count per roll), installed in DOGIPOT® lid
- One (1) box DOGIPOT® Smart Trash Liner Bags™ (ITEM #1404) (50 count)
- Two (2) 2" x 5/16" bolts and lock washers
- · Aluminum mounting pillar

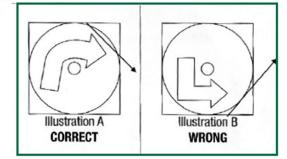
PLEASE CHECK THE ABOVE INVENTORY AND CALL YOUR DISTRIBUTOR IF ANY PARTS ARE MISSING.

INSTALLATION AND OPERATION INSTRUCTIONS

- 1. Select a good spot in your community or park where you want to install the Aluminum DOGIPOT® DOGVALET®.
- 2. Dig a 7" diameter hole, approximately 12" deep into the soft ground. Insert the aluminum mounting pillar up to marker line approximately 12" into the hole filled with a 40 lb. bag of "ready to use concrete mix". **The mounting plate should be approximately 10½" above the ground.** Level the post in a straight vertical position and let concrete dry for at lease 12 hours.
- 3. After concrete is dry, the mounting pillar should be sturdy and safe for installation. Slide the Aluminum **DOGIPOT®** DOGVALET® over the pillar, matching the holes in the mounting plate with the holes in the DOGVALET® body plate. Secure the DOGVALET® with the two (2) 5/16" bolts and lock washers using a ½" wrench.
- 4. Insert one of the enclosed **DOGIPOT®** Smart Trash Liner Bags™ into the container body (fold over the upper edge of the container.)
- 6. To replace the rolls of **DOGIPOT®** Smart Litter Pick Up Bags[™], pull out the empty box, remove the diamond shaped perforated tab from a new bag/roll box and push box in place on the lid shelf.

The lid dispenser opening should match the box opening and the lettering on the box should not be upside down. Be sure the bags will be dispensed following the upper wall of the dispenser opening (see Illustrations A and B) to ensure maximum tension when tearing off bags. The DOGIPOT® printing on the litter pick up bags will be visible when hanging out of the dispenser slots. Close the lid and pull the first bag out by finding the raw edge of the first bag through the dispenser opening.

6. ENJOY WATCHING PET OWNERS PICK UP AFTER THEIR DOGS!







ALUMINUM DOGIPOT® DOGVALET (ITEM #1001-2)

SPECIFICATION, INSTALLATION AND OPERATION SHEET

(A) ALUMINUM DOGIPOT® DOGVALET (ITEM #1001-2)

- H: 30" x W" 17" x D: 10"
- 13 gauge powder coated forest green aluminum
- · Weight: 40 lbs.
- 400 bag capacity
- Two diamond shaped bag dispenser slots
- · Locking front access lid
- One (1) box 50 count **DOGIPOT®** Smart Liner Trash Bags™ (ITEM #1404) included (5 lbs.)
- 4½" diameter square receptacle openings on each side with rubber flaps
- · Clearly posted instructions

(B) ALUMINUM MOUNTING POST WITH PLATE

- H: 22' x W" 1.5" x D: 1.5"
- 11 gauge aluminum
- Top plate 3.5" x 3.0" x ¼" with 2 5/16" tapped holes
- · Weight: 2 lbs.

TOTAL HEIGHT FROM ABOVE GROUND:

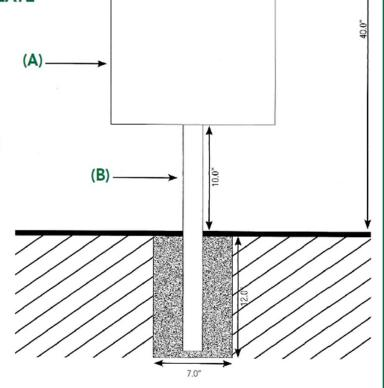
• 40"

SPACE BETWEEN GROUND AND DOGVALET:

• 10.0"

HOLE:

- D: 12.0" x W: 7.0"
- Fill with 40 lbs. "ready to use" cement



DOGI POT

Please Clean Up After Your Dog!

(1)

COURTESY

TOTAL SHIP WEIGHT: 42 LBS. (MOUNTING HARDWARE INCLUDED)

Poly DogValets

Forest Green #1005-2 Sand Beige #1006-2





JU5





- Sand Beige Color #1006-2
- Forest Green Color #1005-2
- 32.0" Tall x 19.0" Wide x 14.0" Deep
- Front Locking Access Panel
- .192 mm Rotational Molded Polyethylene
- Clearly Posted Instructions



2 Rolls Of Litter Bags

- #1402
- 200 Bags Per Roll (400 Bags)
- 8" Wide x 13" Tall
- Perforated Bag Separation
- Opaque Green





• #1102

Lock

• #1103





- 1 Box Of Trash Liner Bags
- #1404
- 50 Bags Per Box
- Heavy-Duty, 10-15 Gallons





4' Telescopic Galvanized Steel Post

- #1302T
- 2" W x 2" D x 2.5'-4' H



Available Replacement Items:

- Lock With Set Of Two Keys #1103
- Set Of Two Keys #1102

Replacement Keys, Locks, And Other Parts Available





POLY DOGIPOT® DOGVALET® (ITEM #1005-2 AND ITEM #1006-2)

SPECIFICATION, INSTALLATION AND OPERATION SHEET




YOUR POLY DOGIPOT® DOGVALET® INCLUDES:

- Poly DOGIPOT® DOGVALET®, forest green (ITEM #1005-2) or sand beige (ITEM #1006-2)
- Two (2) keys for locking front access lid (same key fits all DOGIPOT[®] dispensers except ITEM #1007-2)
- Two (2) rolls of **DOGIPOT®** Smart Litter Pick Up Bags™
 (ITEM #1402) (200 count per roll), installed in **DOGIPOT®** DOGVALET® lid
- One (1) box **DOGIPOT®** Smart Liner Trash Bags[™] (ITEM #1404)
 (50 count)
- Two (2) 3" x 5/16" bolts, washers and locknuts
- One (1) 2" x 2" x 2' telescoping galvanized steel mounting post

INSTALLATION AND OPERATION INSTRUCTIONS

- Select a good visible spot in your community or park where you want to install the Poly DOGIPOT® DOGVALET®.
- 2. Insert the smaller portion of the post (1¾") into the larger portions (2") until the first 9 holes are lined up between the posts. Using the (2) carriage bolts, washers and locknuts, install them in the 4th and 6th holes and tighten. The head of the bolts should face front to back. Over all length should be 38 inches.
- 3. Dig a 7" diameter hole, approximately 14" deep into the soft ground. Insert the smaller (1¾") smaller of the telescoping galvanized steel post approximately 12" into the hole filled with a 40 lb. bag of "ready to use concrete mix". Level the post in strait vertical position and let concrete dry for at lease 12 hours.
- 4. Slide the Poly **DOGIPOT®** DOGVALET®'s back wall inset completely over the 2" x 2" mounting post (see illustration A). Use the (2) 3" bolts, washers and locknuts, fasten the mounting post to the container through the pre-drilled holes inside the DOGVALET® body. You may have to wiggle the DOGVALET® slightly up and down on the mounting post to get the bolts through the holes in the DOGVALET® and the mounting post.
- 5. Insert one of the enclosed **DOGIPOT®** Smart Liner Trash Bags[™] into the container body (fold over the upper edge of the container) (see Illustration B).
- 6. To replace the rolls of **DOGIPOT®** Smart Litter Pick Up Bags™, pull out the empty box, remove the diamond shaped perforated tab from a new bag/roll box and push box in place on the lid shelf. The lid dispenser opening should match the box opening and the lettering on the box should not be upside down. Be sure the bags will be dispensed following the upper wall of the dispenser opening see Illustration C). Close the lid and pull the first bag out by finding the raw edge of the first bag through the dispenser opening.
- 7. ENJOY WATCHING PET OWNERS PICK UP AFTER THEIR DOGS!











POLY DOGIPOT® DOGVALET® (ITEM #1005-2 AND ITEM #1006-2)

SPECIFICATION, INSTALLATION AND OPERATION SHEET

(A) POLY DOGIPOT® DOGVALET® (ITEM #1005-2 AND ITEM #1006-2)

- H: 31" x W" 19" x D: 14"
- .192" forest green or sand beige polyethylene
- Weight: 30 lbs.
- 400 bag capacity
- Two diamond bag dispenser slots
- Locking front access lid
- One (1) box 50 count **DOGIPOT®** Smart Liner Trash Bags[™] (ITEM #1404) included (5 lbs.)
- 5" diameter round receptacle openings on each side
- Clearly posted instructions

(A)

(B) GALVANIZED TELESCOPING STEEL MOUNTING POST (ITEM #1302T)

- H: 2' x W" 2" x D: 2"
- 11 gauge galvanized steel
- Weight: 9 lbs.
- Two (2) carriage bolts / Two (2) washers & locknuts

TOTAL HEIGHT FROM ABOVE GROUND:

• 41"

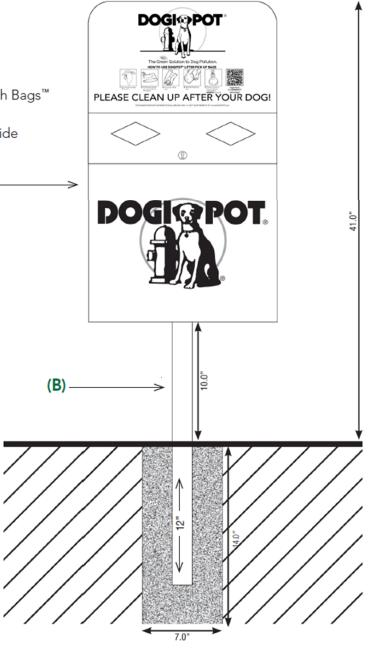
SPACE BETWEEN GROUND AND DOGVALET®:

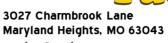
• 10.0"

HOLE:

- D: 14.0" x W: 7.0"
- Fill with 40 lbs. "ready to use" concrete

TOTAL SHIP WEIGHT: 39 LBS. (MOUNTING HARDWARE INCLUDED)





yuckos@yuckos.com







Client Information Shipping Address:

DogValet Order Form

	Dog valet Order 1						
Aluminum DogValet						Billing Address: (If Dif	ferent)
Model #	Product Name Price Ea Quantity Tota						
1001-2	Aluminum DogValet Quantity Of 1-14	\$495.00		\$			
1001-2	Aluminum DogValet Quantity Of 15-25	\$485.00		\$			
1001-2	Aluminum DogValet Quantity Of 26-49	\$475.00		\$			
1001-2	Aluminum DogValet Quantity Of 50+	\$455.00		\$			
	Poly DogValet - Forest Gre	een				Email Address:	
Model #	Product Name	Price	Quantity	То	tal		
1005-2	Poly DogValet Forest Green Quantity Of 1-14	\$275.00		\$			
1005-2	Poly DogValet Forest Green Quantity Of 15-25	\$265.00		\$		Contact Number:	
1005-2	Poly DogValet Forest Green Quantity Of 26-49	\$255.00		\$			
1005-2	Poly DogValet Foret Green Quantity Of 50+	\$245.00		\$			
	Poly DogValet - Sand Bei	ge				Payment M	lethod:
Model #	Product Name	Price	Quantity	To	tal	Check Number	
1006-2	Poly DogValet Sand Beige Quantity Of 1-14	\$275.00		\$			
1006-2	Poly DogValet Sand Beige Quantity Of 15-25	\$265.00		\$		Card Number	
1006-2	Poly DogValet Sand Beige Quantity Of 26-49	\$255.00		\$			
1006-2	Poly DogValet Sand Beige Quantity Of 50+	\$245.00		\$		Exp Date:	CVS Code:
	Replacement Parts And Aces	sories					
Model #	Product Name	Price	Quantity	To	tal		
1102	Aluminum DogValet Set Of 2 Keys	\$3.00		\$		Notes:	
1106	Aluminum DogValet Lock With 2 Keys	\$12.00		\$			
1102	Poly DogValet Set Of 2 Keys	\$3.00		\$			
1103	Poly DogValet Lock With 2 Keys	\$12.00		\$		7	
DECAL V	Aluminum DogValet Decal 16" W x 9.5" H	\$5.95		\$			
1509	Set Of Aluminum DogValet Rubber Side Flaps	\$10.00		\$			
	Smart Litter Pick Up Bags - Rolled 20	0 Bags Per R	oll				
Model #	Product Name	Price Ea	Quantity	To	tal		
1402-S	Single Roll	\$10.95		\$			
1402-10	10 Roll Case Of Litter Bags	\$81.00		\$			
1402-20	20 Roll Case Of Litter Bags	\$152.00		\$			
1402-30	30 Roll Case (Quantity 1-4 Cases)	\$216.00		\$		Shipping	Cost
1402-30	30 Roll Case (Quantity 5-10 Cases)	\$189.00		\$		Over 250 Lbs Mus	st Be Quoted
1402-30	30 Roll Case (Quantity 11-29 Cases)	\$177.00		\$		5 Or More D	
1402-30	30 Roll Case (Quantity 30+ Cases)	\$168.00		\$		Must Be C	_
	Trash Liners 50 Bags Per Box					Purchasing \$	Shipping \$
Model #	Product Name	Price Ea	Quantity	То	tal	\$0 To \$10	\$3.00
1404	Trash Liner Bags (Quantity 1-7 Cases)	\$17.50	, ,	\$		\$10.01 To \$23	\$7.00
1404	Trash Liner Bags (Quantity 8-15 Cases)	\$16.25		\$		\$23.01 To \$100	\$12.00
1404	Trash Liner Bags (Quantity 16+ Cases)	\$15.00		\$		\$100.01 To \$220	\$29.00
			m Subtotal:	\$		\$220.01 To \$300	\$40.00
	Ship	ping (Use Ch	art On Left)	\$		\$300.01 To \$350	\$45.00
	MO Sales Ta	x, If Applicab	le (7.613%)	\$		\$350.01 To \$400	\$55.00
	Total: \$					\$400.01 To \$450	\$60.00
							_

Orders Outside Continental USA Must Be Quoted Seller Not Responsible For Customs Delays

Clients Are Responsible For All Brokerage Fees And Custom Charges

All Returns Are Subject To 20% Restocking Fee And All Shipping Paid By Purchaser







\$400.01 To \$450	\$60.00
\$450.01 To \$500	\$70.00
\$500.01 To \$600	\$80.00
\$600.01 To \$700	\$90.00
\$700.01 To \$800	\$95.00
\$800.01 To \$900	\$100.00
\$900.01 To \$1000	\$110.00
\$1000.01 To \$1100	\$135.00
Over \$1100.01	\$160.00

Aluminum Junior Dispenser Yucko's

#1002-2

314-770-1500 9am-4pm Mon-Fri









Aluminum Junior Dispenser

- #1002-2
- 12 Gauge Aluminum
- **Powder Coated Aluminum**
- Forest Green
- **Locking Access Panel**
- **Clear Instructions Posted**
- Easy & Versatile Installation
- Measures 15.5" x 9.4" x 3.25"

2 Rolls Of Litter Bags

- #1402
- 200 Bags Per Roll (400 Bags)
- 8" Wide x 13" Tall
- Perforated Bag Separation
- **Opaque Green**



Set Of 2 Keys

#1102

Lock

#1105



Aluminum Junior Dispensers Can Be Converted From Dispensing Rolled Litter Bags To Dispensing Header Paks!









Available Replacements:

- Cover For Dispenser With Decal, Lock And Set Of Two Keys #1002-L
- Lock With Set Of Two Keys #1105
- Set Of Two Keys #1102
- Junior Dispenser Decal 9" W X 8.25" H
- Maintenance Spray Paint #1619

Replacement Keys, Locks, And Other Parts Available





ALUMINUM DOGIPOT® JUNIOR BAG DISPENSER (ITEM #1002-2)

SPECIFICATION, INSTALLATION AND OPERATION SHEET



YOUR ALUMINUM DOGIPOT® JUNIOR BAG DISPENSER INCLUDES:

- •Aluminum **DOGIPOT**® JUNIOR Bag Dispenser
- •Mounting hardware for $1\frac{3}{4}$ " x $1\frac{3}{4}$ " to 2" x 2" square or channel post, (two (1) $2\frac{1}{2}$ " x $\frac{1}{4}$ " bolts, washers and locknuts)
- Two (2) keys for dispenser locking front access panel
- •Two (2) rolls of **DOGIPOT**® Smart Litter Pick Up Bags™ (ITEM #1402) (200 count per roll), installed in **DOGIPOT**® JUNIOR Bag Dispenser

PLEASE CHECK THE ABOVE INVENTORY AND CALL YOUR DISTRIBUTOR IF ANY PARTS ARE MISSING.

INSTALLATION AND OPERATION INSTRUCTIONS

1. Select a good visible spot in your community or park where you want to install the Aluminum **DOGIPOT®** JUNIOR Bag Dispenser, such as on a post, building wall, tree, fence post, street sign post, etc. The recommended

installation height of the Aluminum **DOGIPOT**®JUNIOR Bag Dispenser is 60" (5').

- 2. Remove the two keys from the back of the dispenser. Insert key into the universal cam lock on the front access panel and turn one quarter to the right or left. Pull the lower part of the front access panel approximately 2" towards you and lift to release and separate the front access panel from the body of the Dispenser.
- 3. The Dispenser has two pre-drilled holes through the back wall. These two holes and the mounting hardware included match with the holes of every standard channel or square telescopic mounting post.
- 4. To refill the Dispenser with **DOGIPOT®** Smart Litter Pick Up Bags™, take two (2) boxed rolls, and tear off the perforated seal from each box. Place the two boxes on top of each other on the shelf in the body of the Dispenser with the opening of the boxes facing the front. Reinstall the front locking access panel and lock with the cam lock key.
- 5. Reach through the two diamond shaped openings and find the raw edge of the first bag through each of the slots and pull until the **DOGIPOT®** logo is visible.
- 6. ENJOY WATCHING PET OWNERS PICK UP AFTER THEIR DOGS!





ALUMINUM DOGIPOT® JUNIOR BAG DISPENSER (ITEM #1002-2)

SPECIFICATION, INSTALLATION AND OPERATION SHEET

- ALUMINUM DOGIPOT® JUNIOR BAG DISPENSER (ITEM #1002-2)
 - H: 15.5" x W: 9.4" x D: 3.25"
 - 12 gauge powder coated forest green aluminum
 - Weight: 7 lbs.
 - 400 bag capacity
 - Two diamond shaped bag dispenser slots
 - Front locking access panel
 - Clearly posted instructions
- DESIGNED TO MOUNT ON 2" X 2" STEEL SQUARE OR CHANNEL POST
 - Mounting hardware included
- CAN ALSO BE MOUNTED ON FENCE, WALL AND WOOD POST
 - Hardware not included
- TWO (2) ROLLS OF DOGIPOT® SMART LITTER PICK UP BAGS™
 - 200 count per roll

TOTAL SHIP WEIGHT: 7 LBS.



Aluminum Mini Junior Dispenser #1002M-2







Aluminum Mini Junior Dispenser

- #1002M-2
- 14 Gauge Aluminum
- Powder Coated Aluminum
- Forest Green
- Front Locking Access Panel
- Clear Instructions Posted
- Easy & Versatile Installation
- Measures 12.5" x 9" x 3.5"
- Front Panel Hinged To Bottom



2 Rolls Of Litter Bags

- #1402
- 200 Bags Per Roll (400 Bags)
- 8" Wide x 13" Tall
- Perforated Bag Separation
- Opaque Green



Set Of 2 Keys

• #1102

Lock

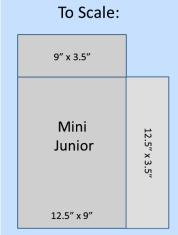
#1105

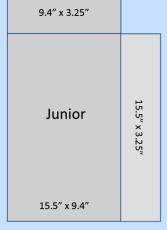


Size Comparison Of Aluminum Mini Junior And Aluminum Junior



#1002M-2







#1002-2

Available Replacements:

- Lock With Set Of Two Keys #1105
- Set Of Two Keys #1102
- Maintenance Spray Paint #1619

Replacement Keys And Locks Available





ALUMINUM DOGIPOT® MINI JUNIOR BAG DISPENSER (ITEM #1002M-2)

SPECIFICATION, INSTALLATION AND OPERATION SHEET



YOUR ALUMINUM DOGIPOT® MINI JUNIOR BAG DISPENSER INCLUDES:

- Aluminum DOGIPOT® MINI JUNIOR Bag Dispenser
- Mounting hardware for $1\frac{3}{4}$ " x $1\frac{3}{4}$ " to 2" x 2" square or channel post, (two (1) $2\frac{1}{2}$ " x $\frac{1}{4}$ " bolts, washers and locknuts)
- Two (2) keys for dispenser locking front access panel
- Two (2) rolls of DOGIPOT® Smart Litter Pick Up Bags™ (ITEM #1402)
 (200 count per roll), installed in DOGIPOT® MINI JUNIOR Bag Dispenser

PLEASE CHECK THE ABOVE INVENTORY AND CALL YOUR DISTRIBUTOR IF ANY PARTS ARE MISSING.

INSTALLATION AND OPERATION INSTRUCTIONS

1. Select a good visible spot in your community or park where you want to install the Aluminum **DOGIPOT®** *MINI* JUNIOR Bag Dispenser, such as on a post, building wall, tree, fence post, street sign post, etc. The recommended

installation height of the Aluminum **DOGIPOT®** MINI JUNIOR Bag Dispenser is 60" (5').

- 2. Remove the two keys from the back of the dispenser. Insert key into the universal cam lock on the front access panel and turn one quarter to the right or left. Pull the front access panel towards you and lower from the body of the Dispenser.
- 3. The Dispenser has two pre-drilled holes through the back wall. These two holes and the mounting hardware included match with the holes of every standard channel or square telescopic mounting post.
- 4. To refill the Dispenser with **DOGIPOT®** Smart Litter Pick Up Bags[™], take two (2) boxed rolls, and tear off the perforated seal from each box. Place the two boxes on top of each other on the shelf in the body of the Dispenser with the opening of the boxes facing the front. Close the front locking access panel and lock with the cam lock key.
- 5. Reach through the two diamond shaped openings and find the raw edge of the first bag through each of the slots and pull until the **DOGIPOT®** logo is visible.
- 6. ENJOY WATCHING PET OWNERS PICK UP AFTER THEIR DOGS!





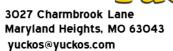
ALUMINUM DOGIPOT® MINI JUNIOR BAG DISPENSER (ITEM #1002M-2)

SPECIFICATION, INSTALLATION AND OPERATION SHEET

- ALUMINUM DOGIPOT® MINI JUNIOR BAG DISPENSER (ITEM #1002M-2)
 - H: 12.5" x W: 9" x D: 3.50"
 - 14 gauge powder coated forest green aluminum
 - Weight: 6 lbs.
 - 400 bag capacity
 - Two diamond shaped bag dispenser slots
 - Front locking access panel
 - Clearly posted instructions
- DESIGNED TO MOUNT ON 2" X 2" STEEL SQUARE OR CHANNEL POST
 - Mounting hardware included
- CAN ALSO BE MOUNTED ON FENCE, WALL AND WOOD POST
 - Hardware not included
- TWO (2) ROLLS OF DOGIPOT® SMART LITTER PICK UP BAGS™
 - 200 count per roll

TOTAL SHIP WEIGHT: 6 LBS.





Tel: 314-770-1500 Fax: 314-291-7667



Client Information Shipping Address:

\$1000.01 To \$1100

Over \$1100.01

\$135.00

\$160.00

The Smart Solution to Dog Pollu

Seller Not Responsible For Customs Delays

Clients Are Responsible For All Brokerage Fees And Custom Charges

All Returns Are Subject To 20% Restocking Fee And All Shipping Paid By Purchaser

•	Mariniani samor Dispensers	None	, Dab			
	Aluminum Mini Junior Dispens	Billing Address: (If Diffe	erent)			
Model #	Product Name	Price Ea	Quantity	Total		
1002M-2	Aluminum Mini Jr Dispenser Quantity Of 1-14	\$89.00		\$	1	
1002M-2	Aluminum Mini Jr Dispenser Quantity Of 15-25	\$80.00		\$		
1002M-2	Aluminum Mini Jr Dispenser Quantity Of 26-49	\$75.00		\$	1	
1002M-2	Aluminum Mini Jr Dispenser Quantity Of 50+	\$70.00		\$	1	
	Aluminum Junior Dispenser		•	•	Email Address:	
Model #	Product Name	Price Ea	Quantity	Total		
1002-2	Aluminum Jr Dispenser Quantity Of 1-14	\$99.00	<u> </u>	\$	1	
1002-2	Aluminum Jr Dispenser Quantity Of 15-25	\$89.00		\$	Contact Number:	
1002-2	Aluminum Jr Dispenser Quantity Of 26-49	\$79.00		\$		
1002-2	Aluminum Jr Dispenser Quantity Of 50+	\$75.00		\$	1	
	Replacement Parts And Accessor	ries		-	Payment Me	thod:
Model #	Product Name	Price Ea	Quantity	Total	Check Number	
1102	Set Of 2 Keys For Aluminum Mini Junior	\$3.00	,	\$	1	
1105	Lock With 2 Keys For Aluminum Mini Junior	\$12.00		\$	Card Number	
1102	Set Of 2 Keys For Aluminum Junior	\$3.00		\$	1	
1105	Lock With 2 Keys For Aluminum Junior	\$12.00		\$	Exp Date:	CVS Code:
1002-L	Aluminum Jr Lid W/Decal, Lock And Set Of 2 Keys	\$44.00		\$	1	
DECAL J	Junior Dispenser Decal 9" W X 8.25" H	\$5.95		\$	1	
1619	Maintenance Spray Paint	\$5.95		\$	Notes:	
1301-P	8' Galvanized Steel Telescopic Post	\$69.95		\$	1	
1304	8' Composite Green Telescopic Post	\$69.95		\$	1	
1302	4' Galvanized Steel Post	\$39.00		\$]	
1308	2" Rain Cap	\$9.95		\$		
1307	1 ³ / ₄ " Rain Cap	\$9.95		\$		
1306	Flat Concrete Post Base	\$69.00		\$	1	
1310	Mobile Mounting Base	\$359.99		\$	1	
1305	Cast Iron Pedestal Post Base	\$215.00		\$	1	
	Header Pak Conversion Kit And Pi	eces			1	
Model #	Product Name	Price Ea	Quantity	Total		
1002HP-CK	Header Pak Bag Dispener Conversion Kit	\$65.00		\$	Shipping C	ost
1002HP-H	Replacement 3-Prong Bag Holder	\$21.00		\$	Over 250 Lbs Must	Be Quoted
1002HP-L	Header Pak Jr Lid W/Decal, Lock And Set Of 2 Keys	\$44.00		\$	Purchasing \$	Shipping \$
	Smart Litter Pick Up Bags - Rolled 200 B	ags Per Roll			\$0 To \$10	\$3.00
Model #	Product Name	Price Ea	Quantity	Total	\$10.01 To \$23	\$7.00
1402-S	Single Roll	\$10.95		\$	\$23.01 To \$100	\$12.00
1402-10	10 Roll Case Of Litter Bags	\$81.00		\$	\$100.01 To \$220	\$29.00
1402-20	20 Roll Case Of Litter Bags	\$152.00		\$	\$220.01 To \$300	\$40.00
1402-30	30 Roll Case (Quantity 1-4 Cases)	\$216.00		\$	\$300.01 To \$350	\$45.00
1402-30	30 Roll Case (Quantity 5-10 Cases)	\$189.00		\$	\$350.01 To \$400	\$55.00
1402-30	30 Roll Case (Quantity 11-29 Cases)	\$177.00		\$	\$400.01 To \$450	\$60.00
1402-30	30 Roll Case (Quantity 30+ Cases)	\$168.00		\$	\$450.01 To \$500	\$70.00
4		Item	Subtotal:	\$	\$500.01 To \$600	\$80.00
DOGIOPO	Shipping	g (Use Char	t On Left)	\$	\$600.01 To \$700	\$90.00
TO SECULO	MO Sales Tax, If	Applicable	(7.613%)	\$	\$700.01 To \$800	\$95.00
PLEASE CLEAN UP AFTE	a vous poor		Total:	\$	\$800.01 To \$900	\$100.00
	Orders Outside Continental USA Must Be Qu	oted			\$900.01 To \$1000	\$110.00
1	Collar Not Despensible For Contains Delay				44000 04 7 44400	44

Aluminum Header Pak Junior Dispenser #1002HP-4









Aluminum Header Pak Junior Dispenser

- #1002HP-4
- 12 Gauge Aluminum
- Powder Coated Aluminum
- Forest Green
- Locking Access Panel
- Clear Instructions Posted
- Easy & Versatile Installation
- Measures 15.5" x 9.4" x 3.25"

2 Header Pak Litter Bag Cards

- #1402HP
- 200 Bags Per Card (400 Bags)
- 8" Wide x 13" Tall
- Perforated Bag Separation
- Opaque Green



Set Of 2 Keys

• #1102

Lock

• #1111







Available Replacements:

- Header Pak Replacement Lid With Decal, Lock And Two Keys #1002HP-L
- 3-Prong Bag Holder #1002HP-H
- Lock With Set Of Two Keys #1111
- Set Of Two Keys #1102
- Header Pak Junior Dispenser Decal 9" W X 7.5" H
- Maintenance Spray Paint #1619

Replacement Keys, Locks, And Other Parts Available





ALUMINUM DOGIPOT® HEADER PAK JUNIOR BAG DISPENSER (ITEM #1002HP-4)

SPECIFICATION, INSTALLATION AND OPERATION SHEET



YOUR ALUMINUM DOGIPOT® HEADER PAK JUNIOR BAG DISPENSER INCLUDES:

- One (1) Aluminum **DOGIPOT®** HEADER PAK JUNIOR Bag Dispenser
- Mounting hardware for 1¾" x 1¾" to 2" x 2" square or channel post, (two (2) 2½" bolts, washers and locknuts)
- Two (2) keys for dispenser locking front access panel
- Four (4) HEADER PAKS OF DOGIPOT® Smart Litter Pick Up Bags™ (100 count per pak), installed in DOGIPOT® HEADER PAK JUNIOR Bag Dispenser
- HEADER PAK 3 Prong Bag Holder

PLEASE CHECK THE ABOVE INVENTORY AND CALL YOUR DISTRIBUTOR IF ANY PARTS ARE MISSING.

INSTALLATION AND OPERATION INSTRUCTIONS

1. Select a good visible spot in your community or park where you want to install the Aluminum **DOGIPOT®** HEADER PAK JUNIOR Bag Dispenser, such as on a post, building wall, tree, fence post, street sign post, etc. The recommended installation height of the **DOGIPOT®** HEADER PAK JUNIOR Bag Dispenser is 60" (5').

- 2. Remove the two keys from the back of the Dispenser. Insert key into the universal cam lock on the bottom access panel and turn one quarter to the right or left. Carefully, pull the lower part of the front access panel approximately 2" towards you and lift to release and separate the front access panel from the body of the Dispenser.
- 3. The Dispenser has two pre-drilled holes through the back wall. These two holes and the mounting hardware included match with the holes of every standard channel or square telescopic mounting post.
- 4. Take HEADER PAK 3 prong bag holder, using one 2½" bolt, place bolt through holder and Dispenser body top hole, attach to post with 1 washer, 1 nylon insert locknut, and tighten. Use remaining bolt, washers and locknut for bottom hole for mounting to a standard channel type or square telescopic post.
- 5. Hang four (4) HEADER PAKS OF **DOGIPOT®** Smart Litter Pick Up Bags™ (100 count each per pak), with the **DOGIPOT®** logo facing front. Install the front access panel, lock it with the cam lock key. Reach in slot, pull out bag, and use to pick up dog waste. Refill with HEADER PAKS OF **DOGIPOT®** Smart Litter Pick Up Bags™ as needed.
- 6. ENJOY WATCHING PET OWNERS PICK UP AFTER THEIR DOGS!





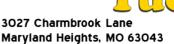
ALUMINUM DOGIPOT® JUNIOR BAG DISPENSER (ITEM #1002HP-4)

SPECIFICATION, INSTALLATION AND OPERATION SHEET

- ALUMINUM DOGIPOT® HEADER PAK JUNIOR BAG DISPENSER (ITEM #1002HP-4)
 - H: 15.5" x W: 9.4" x D: 3.25"
 - 12 gauge powder coated forest green aluminum
 - Weight: 7 lbs.
 - 400 bag capacity
 - One diamond shaped bag dispenser slot
 - Front locking access panel
 - Clearly posted instructions
- DESIGNED TO MOUNT ON 2" X 2" STEEL SQUARE OR CHANNEL POST
 - Mounting hardware included
- CAN ALSO BE MOUNTED ON FENCE, WALL AND WOOD POST
 - Hardware not included
- FOUR (4) HEADER PAKS OF DOGIPOT® SMART LITTER PICK UP BAGS™
 - 100 count per roll
- HEADER PAK 3 PRONG BAG HOLDER

TOTAL SHIP WEIGHT: 7 LBS.





yuckos@yuckos.com Tel: 314-770-1500 Fax: 314-291-7667



Client Information **Shipping Address:**

Aluminum Header Pak Junior Dispenser

Header Pak Ir Dispenser Quantity Of 1-14		Aluminum Header Pak Junior Disp	Billing Address: (If Different)			
	Model #	Product Name	Price Ea	Quantity	Total	1
Header Pak Jr Dispenser Quantity Of 26-49	1002HP-4	Header Pak Jr Dispenser Quantity Of 1-14	\$119.00		\$	
Replacement Parts And Accessories	1002HP-4	Header Pak Jr Dispenser Quantity Of 15-25	\$109.00		\$	
Replacement Parts And Accessories Model # Product Name Price Ea Quantity Total 1102 Set Of 2 Keys For Header Pak Junior Dispenser \$3.00 \$ 1111 Lock With 2 Keys For Header Pak Junior Dispenser \$12.00 \$ DECAL HP Header Pak Junior Dispenser Decal 9" W X 7.5" H \$5.95 \$ 1619 Maintenance Spray Paint \$5.95 \$ 1619 Maintenance Spray Paint \$5.95 \$ 1619 Maintenance Spray Paint \$5.95 \$ 1619 Model # Composite Green Telescopic Post \$69.95 \$ 1304 4" Galvanized Steel Telescopic Post \$39.00 \$ 1308 2" Rain Cap \$9.95 \$ 1308 2" Rain Cap \$9.95 \$ 1307 13/4" Rain Cap \$9.95 \$ 1306 Flat Concrete Post Base \$69.00 \$ 1310 Mobile Mounting Base \$359.99 \$ 1300 Cast Iron Pedestal Post Base \$215.00 \$ Header Pak Conversion Kit And Pieces Model # Product Name Price Ea Quantity Total OU2HP-CK Header Pak Bag Dispener Conversion Kit \$65.00 \$ Header Pak Itid W/Decal, Lock And Set Of 2 Keys \$44.00 \$ Header Pak Litter Bags 2,000 Bags Per Case	1002HP-4	Header Pak Jr Dispenser Quantity Of 26-49	\$99.00		\$	
Model # Product Name Price Ea Quantity Total	1002HP-4	Header Pak Jr Dispenser Quantity Of 50+	\$89.00		\$	
1102 Set Of 2 Keys For Header Pak Junior Dispenser \$3.00 \$		Replacement Parts And Accesso	ories			Email Address:
1111 Lock With 2 Keys For Header Pak Junior Dispenser \$12.00 \$ Contact Number:	Model #	Product Name	Price Ea	Quantity	Total	
Second Header Pak Junior Dispenser Decal 9" W X 7.5" H \$5.95 \$ \$	1102	Set Of 2 Keys For Header Pak Junior Dispenser	\$3.00		\$	
1619 Maintenance Spray Paint \$5.95 \$ 1301-P 8' Galvanized Steel Telescopic Post \$69.95 \$ 1304 8' Composite Green Telescopic Post \$69.95 \$ 1302 4' Galvanized Steel Post \$39.00 \$ 1308 2" Rain Cap \$9.95 \$ 1307 1³/₄" Rain Cap \$9.95 \$ 1310 Mobile Mounting Base \$69.00 \$ 1310 Mobile Mounting Base \$359.99 \$ 1305 Cast Iron Pedestal Post Base \$215.00 \$	1111	Lock With 2 Keys For Header Pak Junior Dispenser	\$12.00		\$	Contact Number:
1301-P 8' Galvanized Steel Telescopic Post \$69.95 \$ Payment Method: 1304 8' Composite Green Telescopic Post \$69.95 \$ 1302 4' Galvanized Steel Post \$39.00 \$ 1308 2" Rain Cap \$9.95 \$ 1307 1³/₄" Rain Cap \$9.95 \$ 1308 Flat Concrete Post Base \$69.00 \$ 1310 Mobile Mounting Base \$359.99 \$ 1305 Cast Iron Pedestal Post Base \$215.00 \$ 1305 Product Name Price Ea Quantity Total 1306 Flat Concrete Post Base \$65.00 \$ 1306 Reader Pak Bag Dispener Conversion Kit \$65.00 \$ 1307 1³/₄" Rain Cap \$9.95 \$ 1308 Exp Date: CVS Code: 1310 Cover televate CVS Cod	DECAL HP	Header Pak Junior Dispenser Decal 9" W X 7.5" H	\$5.95			
1304 8' Composite Green Telescopic Post \$69.95 \$ Check Number	1619	Maintenance Spray Paint	\$5.95		\$	
1302	1301-P	8' Galvanized Steel Telescopic Post	\$69.95			Payment Method:
1308 2" Rain Cap \$9.95 \$ Card Number 1307 1³/₄" Rain Cap \$9.95 \$ \$ 1306 Flat Concrete Post Base \$69.00 \$ Exp Date: CVS Code: 1310 Mobile Mounting Base \$359.99 \$ \$ 1305 Cast Iron Pedestal Post Base \$215.00 \$ \$	1304	8' Composite Green Telescopic Post	\$69.95		•	Check Number
1307 1³/₄" Rain Cap \$9.95 \$ 1306 Flat Concrete Post Base \$69.00 \$ 1310 Mobile Mounting Base \$359.99 \$ 1305 Cast Iron Pedestal Post Base \$215.00 \$ Header Pak Conversion Kit And Pieces Model # Product Name Price Ea Quantity Total 002HP-CK Header Pak Bag Dispener Conversion Kit \$65.00 \$ 1002HP-H Replacement 3-Prong Bag Holder \$21.00 \$ 1002HP-L Header Pak Jr Lid W/Decal, Lock And Set Of 2 Keys \$44.00 \$ Header Pak Litter Bags 2,000 Bags Per Case	1302		\$39.00			
1306 Flat Concrete Post Base \$69.00 \$ Ixp Date: CVS Code: 1310 Mobile Mounting Base \$359.99 \$ Ixp Date: CVS Code: 1315 Cast Iron Pedestal Post Base \$215.00 \$ Ixp Date: CVS Code: Header Pak Conversion Kit And Pieces	1308	2" Rain Cap	\$9.95		\$	Card Number
1310 Mobile Mounting Base \$359.99 \$ \$ 1305 Cast Iron Pedestal Post Base \$215.00 \$ \$ Header Pak Conversion Kit And Pieces	1307	1 ³ / ₄ " Rain Cap	\$9.95		\$	
1305 Cast Iron Pedestal Post Base \$215.00 \$ Header Pak Conversion Kit And Pieces Model # Product Name Price Ea Quantity Total 002HP-CK Header Pak Bag Dispener Conversion Kit \$65.00 \$ 1002HP-H Replacement 3-Prong Bag Holder \$21.00 \$ 1002HP-L Header Pak Jr Lid W/Decal, Lock And Set Of 2 Keys \$44.00 \$ Header Pak Litter Bags 2,000 Bags Per Case	1306	Flat Concrete Post Base	\$69.00			Exp Date: CVS Code:
Header Pak Conversion Kit And Pieces Model # Product Name Price Ea Quantity Total 002HP-CK Header Pak Bag Dispener Conversion Kit \$65.00 \$ 1002HP-H Replacement 3-Prong Bag Holder \$21.00 \$ 1002HP-L Header Pak Jr Lid W/Decal, Lock And Set Of 2 Keys \$44.00 \$ Header Pak Litter Bags 2,000 Bags Per Case	1310	Mobile Mounting Base	\$359.99			
Model # Product Name Price Ea Quantity Total 002HP-CK Header Pak Bag Dispener Conversion Kit \$65.00 \$ 1002HP-H Replacement 3-Prong Bag Holder \$21.00 \$ 1002HP-L Header Pak Jr Lid W/Decal, Lock And Set Of 2 Keys \$44.00 \$ Header Pak Litter Bags 2,000 Bags Per Case	1305	Cast Iron Pedestal Post Base	\$215.00		\$	
002HP-CK Header Pak Bag Dispener Conversion Kit \$65.00 \$ 1002HP-H Replacement 3-Prong Bag Holder \$21.00 \$ 1002HP-L Header Pak Jr Lid W/Decal, Lock And Set Of 2 Keys \$44.00 \$ Header Pak Litter Bags 2,000 Bags Per Case		Header Pak Conversion Kit And P	ieces			Notes:
1.002HP-H Replacement 3-Prong Bag Holder \$21.00 \$ 1.002HP-L Header Pak Jr Lid W/Decal, Lock And Set Of 2 Keys \$44.00 \$ Header Pak Litter Bags 2,000 Bags Per Case	Model #	Product Name	Price Ea	Quantity		
LOO2HP-L Header Pak Jr Lid W/Decal, Lock And Set Of 2 Keys \$44.00 \$ Header Pak Litter Bags 2,000 Bags Per Case	1002HP-CK	Header Pak Bag Dispener Conversion Kit	\$65.00			
Header Pak Litter Bags 2,000 Bags Per Case	1002HP-H	Replacement 3-Prong Bag Holder	\$21.00			
	1002HP-L	Header Pak Jr Lid W/Decal, Lock And Set Of 2 Keys	\$44.00		\$	
	Header Pak Litter Bags 2,000 Bags Per Case					
	1402HP	Header Pak Case (Quantity 1-6 Cases)	\$100.00		\$	_
T = = = = = = = = = = = = = = = = = = =	1402HP	·				_
	1402HP	·	\$78.00			
1402HP Header Pak Case (Quantity 90+ Cases) \$68.00 \$	1402HP	Header Pak Case (Quantity 90+ Cases)	\$68.00		\$	

Item Subtotal: \$





Shipping (Use Chart On Left) \$ **Shipping Cost** MO Sales Tax, If Applicable (7.613%) \$ Over 250 Lbs Must Be Quoted Shipping \$ Total: \$ Purchasing \$

> \$0 To \$10 \$3.00 \$10.01 To \$23 \$7.00 \$23.01 To \$100 \$12.00 \$100.01 To \$220 \$29.00 \$220.01 To \$300 \$40.00 \$300.01 To \$350 \$45.00 \$350.01 To \$400 \$55.00 \$400.01 To \$450 \$60.00 \$450.01 To \$500 \$70.00 \$500.01 To \$600 \$80.00 \$600.01 To \$700 \$90.00 \$700.01 To \$800 \$95.00 \$800.01 To \$900 \$100.00 \$900.01 To \$1000 \$110.00 \$1000.01 To \$1100 \$135.00 Over \$1100.01 \$160.00

Orders Outside Continental USA Must Be Quoted Seller Not Responsible For Customs Delays Clients Are Responsible For All Brokerage Fees And Custom Charges All Returns Are Subject To 20% Restocking Fee And All Shipping Paid By Purchaser

Poly Junior Dispenser #1007-2









Poly Junior Dispenser

- #1007-2
- 2.5 mm ABS/PP Polyethylene
- Forest Green
- Bottom Locking Access Panel
- Clear Instructions Posted
- Easy & Versatile Installation
- Measures 17" x 9.4" x 3.25"

2 Rolls Of Litter Bags

- #1402
- 200 Bags Per Roll (400 Bags)
- 8" Wide x 13" Tall
- Perforated Bag Separation
- Opaque Green



Set Of 2 Keys

#1109

Lock

#1107



Available Replacements:

- Poly Junior Outer Shell Only #1007-O
- Poly Junior Insert With Lock And Set Of Two Keys #1007-I
- Lock With Set Of Two Keys #1107
- Set Of Two Keys #1109

Replacement Keys, Locks, And Other Parts Available





POLY DOGIPOT® JUNIOR BAG DISPENSER (ITEM #1007-2)

SPECIFICATION, INSTALLATION AND OPERATION SHEET



YOUR POLY DOGIPOT® JUNIOR BAG DISPENSER INCLUDES:

- One (1) Poly **DOGIPOT**® JUNIOR Bag Dispenser
- Mounting hardware (one (1) 2¼" x ¼" shoulder bolt and one (1) 2½" x ¼" bolt, washers and locknuts)
- Two (2) keys for Dispenser locking bottom access tray / insert
- Two (2) rolls of **DOGIPOT**® Smart Litter Pick Up Bags™ (ITEM #1402) (200 count per roll), installed in **DOGIPOT**® Junior Bag Dispenser

PLEASE CHECK THE ABOVE INVENTORY AND CALL YOUR DISTRIBUTOR IF ANY PARTS ARE MISSING.

INSTALLATION AND OPERATION INSTRUCTIONS

- 1. Select a good visible spot in your community or park where you want to install the Poly **DOGIPOT®** JUNIOR Bag Dispenser, such as on a post, building wall, tree, fence post, street sign post, etc. **The recommended installation** height of the Poly **DOGIPOT®JUNIOR** Bag Dispenser is 66" (5'6").
- 2. Remove the two keys from the back of the Dispenser. Insert key into the universal cam lock on the bottom access panel and turn one quarter to the right or left. Carefully, pull the bottom compartment down to release it from the body of the Dispenser.
- 3. The Dispenser has two pre-drilled holes; one on top for installation with the 2¼" x ¼" shoulder bolt and one through the interior back wall for installation with the 2½" x ¼" regular bolt. These two holes and the mounting hardware included match with the holes of every standard channel or square telescopic mounting post. USE EXTERIOR WASHER BETWEEN SHOULDER BOLT HEAD AND DISPENSER WHEN INSTALLING. DO NOT OVER-TIGHTEN TO AVOID POSSIBLE CRACKING OF DISPENSER UNIT.
- 4. To refill the Dispenser with **DOGIPOT®** Smart Litter Pick Up Bags™, take two (2) boxed rolls, and tear off the perforated seal from each box. Place the two boxes on top of each other on the bottom compartment shelf with the opening of the boxes facing the front. Reinstall the bottom locking access tray / insert.
- 5. Reach through the two diamond shaped openings and find the raw edge of the first bag through each of the slots and pull until the **DOGIPOT®** logo is visible.
- 6. ENJOY WATCHING PET OWNERS PICK UP AFTER THEIR DOGS!





POLY DOGIPOT® JUNIOR BAG DISPENSER (ITEM #1007-2)

SPECIFICATION, INSTALLATION AND OPERATION SHEET

- POLY DOGIPOT® JUNIOR BAG DISPENSER (ITEM #1007-2)
 - H: 17" x W: 10" x D: 3"
 - 2.5 mm ABS / PP forest green polyethylene
 - Weight: 5 lbs.
 - 400 bag capacity
 - Two diamond shaped bag dispenser slots
 - Bottom locking access tray / insert
 - Clearly posted instructions
- DESIGNED TO MOUNT ON 2" X 2" POLY, STEEL SQUARE OR CHANNEL POST
 - Mounting hardware included
- CAN ALSO BE MOUNTED ON FENCE, WALL, WOOD AND CHANNEL POST
 - Hardware not included
- TWO (2) ROLLS OF DOGIPOT® SMART LITTER PICK UP BAGS™
 - 200 count per roll

TOTAL SHIP WEIGHT: 5 LBS.





3027 Charmbrook Lane Maryland Heights, MO 63043 yuckos@yuckos.com

Tel: 314-770-1500 Fax: 314-291-7667





Client Information Shipping Address:

Poly Junior Dispenser

	Poly Junior Dispenser	Billing Address: (If Different)			
Model #	Product Name	Price Ea	Quantity	Total	
1007-2	Poly Junior Dispenser Quantity Of 1-14	\$79.00			
1007-2	Poly Junior Dispenser Quantity Of 15-25	\$75.00			
1007-2	Poly Junior Dispenser Quantity Of 26-49	\$70.00			
1007-2	Poly Junior Dispenser Quantity Of 50+	\$65.00			
	Replacement Parts And Acce	ssories			Email Address:
Model #	Product Name	Price Ea	Quantity	Total	
1109	Poly Jr Set Of 2 Keys	\$3.00			
1107	Poly Jr Lock With 2 Keys	\$12.00			Contact Number:
1007-I	Poly Junior Insert With Lock And Set Of 2 Keys	\$44.00			
1007-O	Poly Junior Outer Shell Only	\$25.00			
1301-P	8' Galvanized Steel Telescopic Post	\$69.95			Payment Method:
1304	8' Composite Green Telescopic Post	\$69.95			Check Number
1302	4' Galvanized Steel Post	\$39.00			
1308	2" Rain Cap	\$9.95			Card Number
1307	1 ³ / ₄ " Rain Cap	\$9.95			
1306	Flat Concrete Post Base	\$69.00			Exp Date: CVS Code:
1310	Mobile Mounting Base	\$359.99			
1305	Cast Iron Pedestal Post Base	\$215.00			
Smart Litter Pick Up Bags - Rolled 200 Bags Per Roll					Notes:
Model #	Product Name	Price Ea	Quantity	Total	
1402-S	Single Roll	\$10.95		\$	
1402-10	10 Roll Case Of Litter Bags	\$81.00		\$	
1402-20	20 Roll Case Of Litter Bags	\$152.00		\$	_
1402-30	30 Roll Case (Quantity 1-4 Cases)	\$216.00		\$	_
1402-30	30 Roll Case (Quantity 5-10 Cases)	\$189.00		\$	_

\$177.00

\$168.00

MO Sales Tax, If Applicable (7.613%) \$

Shipping (Use Chart On Left) \$

Item Subtotal: \$

Total: \$



1402-30 30 Roll Case (Quantity 11-29 Cases)

1402-30 30 Roll Case (Quantity 30+ Cases)



OTC: 250 255 Mast Be Quotea				
Purchasing \$	Shipping \$			
\$0 To \$10	\$3.00			
\$10.01 To \$23	\$7.00			
\$23.01 To \$100	\$12.00			
\$100.01 To \$220	\$29.00			
\$220.01 To \$300	\$40.00			
\$300.01 To \$350	\$45.00			
\$350.01 To \$400	\$55.00			
\$400.01 To \$450	\$60.00			
\$450.01 To \$500	\$70.00			
\$500.01 To \$600	\$80.00			
\$600.01 To \$700	\$90.00			
\$700.01 To \$800	\$95.00			
\$800.01 To \$900	\$100.00			
\$900.01 To \$1000	\$110.00			
\$1000.01 To \$1100	\$135.00			
Over \$1100.01	\$160.00			

Shipping Cost

Over 250 Lbs Must Be Quoted

Orders Outside Continental USA Must Be Quoted
Seller Not Responsible For Customs Delays

Clients Are Responsible For All Brokerage Fees And Custom Charges All Returns Are Subject To 20% Restocking Fee And All Shipping Paid By Purchaser

Accessories

Replacement Parts 314-770-1500 9am-4pm Mon-Fri





www.yuckos.com



Lock Set With Keys

Aluminum Junior #1105 Aluminum Mini Junior #1105 Aluminum Header Pak Junior #1111 Poly Junior #1107 Aluminum DogValet #1106 Poly DogValet #1103

Posts

Set Of Two Keys

Aluminum Junior #1102 Aluminum Mini Junior #1102 Aluminum Header Pak Junior #1102 Poly Junior #1109 Aluminum DogValet #1102 Poly DogValet #1102

Maintenance Spray Paint



Forest Green #1619

Replacement **Decals**



Header Pak Junior Dispenser Decal 9" W X $7^{1}/_{2}$ " H



Aluminum DogValet Decal $16'' \text{ W X } 9^{1}/_{2}'' \text{ H}$



Junior Dispenser Decal 9" W X 8¹/₄" H



Aluminum DogValet Side Flaps #1509



On Leash Sign $18'' \text{ H x } 11^{1}/_{2}'' \text{ W}$ #1203



Off Leash Sign $18'' \text{ H x } 11^{1}/_{2}'' \text{ W}$ #1204



8' Composite Green Telescopic Square Post #1304



4' Galvanized Steel Square Post #1302



8' Galvanized Steel Telescopic Square Post #1301-P



Pyramid Post Caps $1^{3}/_{4}^{"} \times 1^{3}/_{4}^{"} #1307$ 2" x 2" #1308





Mobile Mounting Base Cast Iron Pedestal Post Base Flat Concrete Base #1310 #1305



#1306





Single Roll Dispensers Aluminum #1004-1 Poly #1008-1





Poly Trash Receptacle #1208-L



Aluminum Trash Receptacle #1206A-L



Steel Trash Receptacle #1206-L



Poly Trash Receptacle Replacement Lids New Style Old Style (Before 2008) #1210-N **#1210-0**

Conversion Kit

#1002HP-CK

Covers And **Inserts**

Aluminum Junior Cover With Lock Set #1002-L



Poly Junior Insert With Lock Set #1007-I



Poly Junior Shell #1007-I



Aluminum Header Pak Junior Cover With Lock Set #1002HP-L



Aluminum Header Pak Junior 3-Prong Bag Holder #1002HP-H



Tel: 314-770-1500 Fax: 314-291-7667





Client Information Shipping Address:

	Accessories And Replace	ement Pa	ırts			
Model #	Product Name	Price Ea	Quantity	Total	Billing Address: (If Dif	ferent)
1102	Set Of 2 Keys For Aluminum Junior	\$3.00		\$	7	
1105	Lock With 2 Keys For Aluminum Junior	\$12.00		\$	1	
1102	Set Of 2 Keys For Aluminum Mini Junior	\$3.00		\$	1	
1105	Lock With 2 Keys For Aluminum Mini Junior	\$12.00		\$	1	
1102	Set Of 2 Keys For Aluminum Header Pak Junior	\$3.00		\$	1	
1111	Lock With 2 Keys For Aluminum Header Pak Junio			\$	Email Address:	
1109	Set Of 2 Keys For Poly Junior	\$3.00		\$	1	
1107	Lock With 2 Keys For Poly Junior	\$12.00		\$	1	
1102	Set Of 2 Keys For Aluminum DogValet	\$3.00		\$	Contact Number:	
1106	Lock With 2 Keys For Aluminum DogValet	\$12.00		\$		
1102	Set Of 2 Keys For Poly DogValets	\$3.00		\$]	
1103	Lock With 2 Keys For Poly DogValets	\$12.00		\$	Payment Me	thod:
1619	Maintenance Spray Paint	\$5.95		\$	Check Number	
DECAL HP	Header Pak Junior Dispenser Decal 9" W X 7.5" H	\$5.95		\$]	
DECAL V	Aluminum DogValet Decal 16" W x 9.5" H	\$5.95		\$	Card Number	
DECAL J	Junior Dispenser Decal 9" W X 8.25" H	\$5.95		\$	1	
1509	Set Of Aluminum DogValet Rubber Side Flaps	\$10.00		\$	Exp Date:	CVS Code:
1203	On Leash Sign 18" H x 11.5" W	\$25.00		\$	1	
1204	Off Leash Sign 18" H x 11.5" W	\$25.00		\$	1	
1304	8' Composite Green Telescopic Post	\$69.95		\$	Notes:	
1302	4' Galvanized Steel Post	\$39.00		\$	1	
1301-P	8' Galvanized Steel Telescopic Post	\$69.95		\$	1	
1307	1 ³ / ₄ " Rain Cap	\$9.95		\$	1	
1307	2" Rain Cap	\$9.95		\$	4	
1310	Mobile Mounting Base	\$359.99		\$	4	
1305	Cast Iron Pedestal Post Base	\$215.00		\$	=	
1306	Flat Concrete Post Base	\$69.00		\$	╡	
1008-1	Poly Single Roll Dispenser	\$15.95		\$	╡	
1208	Poly Trash Receptacle Quantity Of 1-30	\$85.00		\$	┪	
1208	Poly Trash Receptacle Quantity Of 31-60	\$80.00		\$	1	
	<u> </u>			\$	Chinain - C	
1208	Poly Trash Receptacle Quantity Of 61+	\$75.00			Shipping C	
1004-1	Aluminum Single Roll Dispenser	\$19.95		\$	Over 250 Lbs Must	Be Quoted
1206A-L	Aluminum Trash Receptacle Quantity Of 1-30	\$199.00		\$	Purchasing \$	Shipping \$
1206A-L	Aluminum Trash Receptacle Quantity Of 31-60	\$189.00		\$	\$0 To \$10	\$3.00
1206A-L	Aluminum Trash Receptacle Quantity Of 61+	\$179.00		\$	\$10.01 To \$23	\$7.00
1206-L	Steel Trash Receptacle Quantity Of 1-30	\$179.00		\$	\$23.01 To \$100	\$12.00
1206-L	Steel Trash Receptacle Quantity Of 31-60	\$169.00		\$	\$100.01 To \$220	\$29.00
1206-L	Steel Trash Receptacle Quantity Of 61+	\$159.00		\$	\$220.01 To \$300	\$40.00
1210-N	Lid For New Style Trash Receptacle (Has Notch)	\$15.00		\$	\$300.01 To \$350	\$45.00
1210-O	Lid For Old Style Trash Receptacle (No Notch)	\$15.00		\$	\$350.01 To \$400	\$55.00
1002-L	Aluminum Jr Lid W/Decal, Lock And Set Of 2 Keys			\$	\$400.01 To \$450	\$60.00
1007-I	Poly Junior Insert With Lock And Set Of 2 Keys	\$44.00		\$	\$450.01 To \$500	\$70.00
1007-0	Poly Junior Outer Shell Only	\$25.00		\$	\$500.01 To \$600	\$80.00
	Header Pak Conversion Kit A	And Pieces			\$600.01 To \$700	\$90.00
1002HP-CK	Header Pak Bag Dispener Conversion Kit	\$65.00		\$	\$700.01 To \$800	\$95.00
	Header Pak Jr Lid W/Decal, Lock And Set Of 2 Key	ys \$44.00		\$	\$800.01 To \$900	\$100.00
	Replacement 3-Prong Bag Holder	\$21.00		\$	\$900.01 To \$1000	\$110.00
	ontinental USA Must Be Quoted	Ite	m Subtotal:	\$	\$1000.01 To \$1100	\$135.00
Seller Not Respor	ibl- F Cost D-l	Shipping (Use Ch	art On Left)	\$	Over \$1100.01	\$160.00
1	isible For Customs Delays	Stubbing (ose cu	urt On Lerty	<u> </u>	O V C I O T T T T T T T T T T T T T T T T T T	7100.00
Clients Are Respo	nsible For Customs Delays nsible For All Brokerage Fees And Custom Charges		le (7.613%)			\$100.00





DOGIPOT® Trash Receptacles



Aluminum Trash Receptacle

- #1206A-L
- 23" Tall 11¹/₂" Diameter
- 10 Gallon
- 9 Gauge
- Powdered Coated
- Forest Green
- Box Of 50 Trash Liners



Steel Trash Receptacle

- #1206-L
- 23" Tall $11^{1}/_{2}$ " Diameter
- 10 Gallon
- 16 Gauge
- Powdered Coated
- Forest Green
- Box Of 50 Trash Liners



Poly Trash Receptacle

- #1208-L
- 10 Gallon
- 21" x 13" x 12"
- A Snap-On Lid Holds Trash Liner In Place
- Not Meant For Channel Posts
 (Voids Warranty If Attached To Channel Post)
- Box Of 50 Trash Liners



Box Of Trash Liner Bags

- #1404
- 50 Bags Per Box
- Heavy-Duty, 10-15 Gallons

Poly Trash Receptacle Replacement Lids

New Style Poly Lid #1210-N

-Has Notch In Lid-







Old Style Poly Lid (Before 2008) #1210-O

-No Notch In Lid-



Maintenance Spray Paint Forest Green #1619





Pyramid Post Caps 1 3/4" x 1 3/4" #1307 2" x 2" #1308





DOGIPOT® TRASH RECEPTACLE (ITEM #1206-L AND ITEM 1206A-L)

SPECIFICATION, INSTALLATION AND OPERATION SHEET



YOUR STEEL OR ALUMINUM DOGIPOT® TRASH RECEPTACLE INCLUDES:

- 10 Gallon steel (ITEM 1206-L) or aluminum (ITEM 1206A-L) Trash Receptacle with attached hinged lid and trash liner bag retainer bands with mounting hardware (one (1) 2½" x ¼" and one (1) 2¾" x ¼" bolts, washers and locknuts)
- One (1) box DOGIPOT® Smart Liner Trash Bags™(ITEM #1404) (50 count)

PLEASE CHECK THE ABOVE INVENTORY AND CALL YOUR DISTRIBUTOR IF ANY PARTS ARE MISSING.

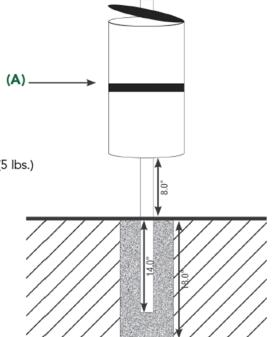
INSTALLATION AND OPERATION INSTRUCTIONS

- 1. Select a good visible spot in your community or park where you want to install the DOGIPOT® Trash Receptacle.
- 2. Insert the mounting post (2" x 2" x 4') approximately 14" into an 18" deep by 8" diameter hole filled with a 40 lb. bag of "ready to use" concrete mix. To stabilize the post while cementing, place a rod, bolt or other device through the two bottom holes, prior to inserting into the ground and cementing. Level the post in a straight vertical position and let concrete dry for at least 12 hours.
- 3. Install the Steel or Aluminum **DOGIPOT®** Trash Receptacle through the pre-drilled top oval holes in the back wall of the receptacle and through the square post with the bolts, washers and locknuts, using the 2¾" bolt on top and the 2½" bolt on bottom. The upper back wall of the trash receptacle is supposed to touch the head of the lower post bolt, which creates some space between the post and the receptacle allowing the receptacle lid to open from left to right without

touching the post.

- 4. Insert one of the enclosed **DOGIPOT®** Smart Liner Trash Bags™ into the trash receptacle, folding it over the interior retainer bands. Proper installation and general maintenance will help expand the life of the trash receptacle. **DOGIPOT®** offers Product Maintenance Paint to help cover any paint chips which may occur in the powder coating during the life of the product.
- 5. ENJOY WATCHING PET OWNERS PICK UP AFTER THEIR DOGS!
- STEEL (ITEM #1206-L) OR ALUMINUM (ITEM #1206A-L) TRASH RECEPTACLE WITH LID
 - H: 23" X 11.5" diameter
 - 16 gauge powder coated forest green steel (ITEM #1206-L)
 - 11 gauge powder coated forest green aluminum (ITEM #1206A-L)
 - Weight: 14.6 lbs. (ITEM #1206-L) Weight: 7 lbs. (ITEM #1206A-L)
 - Attached stainless steel hinged lid (ITEM #1206-L)
 - Attached stainless steel hinged lid (ITEM #1206A-L)
 - One (1) box 50 count **DOGIPOT®** Smart Liner Trash Bags™ (ITEM #1404) included (5 lbs.)
- SPACE BETWEEN GROUND AND RECEPTACLE:
 - 8.0"
- HOLE:
 - D: 18.0" x W: 8.0"
 - Fill with 40 lbs. "ready to use" cement

TOTAL SHIP WEIGHT: 23 LBS. (MOUNTING HARDWARE INCLUDED)



8.0'





POLY DOGIPOT® TRASH RECEPTACLE (ITEM #1208-L)

SPECIFICATION, INSTALLATION AND OPERATION SHEET



the post when it is fully opened.

YOUR POLY DOGIPOT® TRASH RECEPTACLE INCLUDES:

- 10 Gallon Poly DOGIPOT® Trash Receptacle with attached lid with mounting hardware (two (2) 2¾" x ¼" bolts, washers, fender washers and locknuts)
- One (1) box DOGIPOT® Smart Liner Trash Bags™ (ITEM #1404) (50 count)

PLEASE CHECK THE ABOVE INVENTORY AND CALL YOUR DISTRIBUTOR IF ANY PARTS ARE MISSING.

INSTALLATION AND OPERATION INSTRUCTIONS

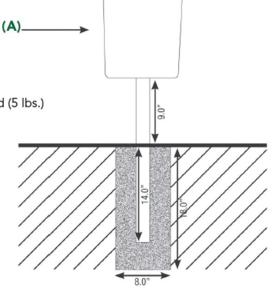
- 1. Select a good visible spot in your community or park where you want to install the Poly DOGIPOT® Trash Receptacle.
- 2. Insert the mounting post (2" \times 2" \times 4') approximately 14" into an 18" deep by 8" diameter hole filled with a 40 lb. bag of "ready to use" concrete mix. To stabilize the post while cementing, place a rod, bolt or other device through the two bottom holes, prior to inserting into the ground and cementing. Level the post in a straight vertical position and let concrete dry for at least 12 hours.
- 3. Install the Poly DOGIPOT® Trash Receptacle through the pre-drilled holes in the back wall of the receptacle and through the square post with the bolts, washers and locknuts. ATTACH THE LID TO THE TRASH RECEPTACLE PRIOR TO MOUNTING. Use the 2" fender washers for installation on the inside of the receptacle. The trash receptacle lid will open to pre-determined angle to prevent it from being overextended. The receptacle lid will hit

4. Insert one of the enclosed **DOGIPOT®** Smart Liner Trash Bags™ into the trash receptacle, folding it over the edge of the receptacle and close the trash receptacle lid.

5. ENJOY WATCHING PET OWNERS PICK UP AFTER THEIR DOGS!

- POLY TRASH RECEPTACLE WITH LID
 - H: 21" x W: 13" x D: 12"
 - 2.5 mm ABS / PP forest green polyethylene
 - Weight: 4 lbs.
 - 10 gallon capacity
 - Attachable hinged lid (ITEM #1210-N)
 - One (1) box 50 count**DOGIPOT®** Smart Liner Trash Bags™ (ITEM #1404) included (5 lbs.)
- SPACE BETWEEN GROUND AND RECEPTACLE:
 - 9.0"
- HOLE:
 - D: 18.0" x W: 8.0"
 - Fill with 40 lbs. "ready to use" cement

TOTAL SHIP WEIGHT: 13 LBS. (MOUNTING HARDWARE INCLUDED)







DOGIPOT® Mounting Posts #1301-P - #1302 - #1304



8' Telescoping Galvanized Steel Post

- #1301-P
- 2" W x 2" D x 4'-8' H
- 12 Gauge Galvanized Steel





4' Galvanized Steel Post

- #1302
- 2" W x 2" D x 4' H
- 12 Gauge Galvanized Steel



8' Telescoping Composite Green Post

- #1304
- 2" W x 2" D x 4'-8' H
- .125 Gauge PolyFiber Blend



Hole Placement Designed For Dogipot's® Poly Pet Station Components



Mobile Mounting Base Cast Iron Pedestal Post Base Flat Concrete Base #1310



#1305



#1306



Pyramid Post Caps $1^{3}/_{4}$ " x $1^{3}/_{4}$ " #1307 2" x 2" #1308





DOGIPOT® TELESCOPING POST (ITEM 1301-P)

SPECIFICATION & INSTALLATION SHEET

INSTALLATION INSTRUCTIONS

- Select a good visible spot where you want to install the DOGIPOT_® telescoping post.
- 2. Prior to installation, remove the 1.75" x 1.75" x 4' portion of the mounting post from the 2" x 2" x 4' portion of the mounting post before cementing. Insert the mounting post (2" x 2" x 4') approx. 12" into a 14" deep by 6" diameter hole filled with a 40 lb. bag of "ready to use" concrete mix. To stabilize the post while cementing, place a rod, bolt or other device through the two bottom holes, prior to inserting into the ground and cementing. Level the post in a straight vertical position and let concrete dry for at least 12 hours.
- 3. After concrete is dry, insert the smaller portion of the post (1.75" x 1.75" x 4') into the larger cemented portion of the post (2" x 2" x 4') until the first 4 holes are lined up between the two posts. Use (2) carriage bolts, washers and locknuts to fix the telescope post in position, the upper bolt in the top overlapping hole, pointing from right to left and the lower bolt in the bottom overlapping hole, pointing from front to back.

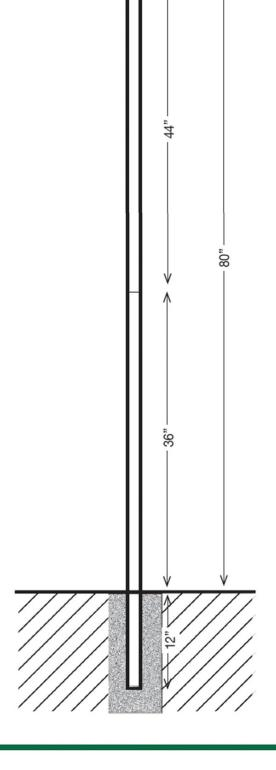
SPECIFICATIONS

- H: 8' X W: 2" X D: 2"
- 12 gauge galvanized steel
- · Weight: 15 lbs.
- Shipping carton: 2.25" x 2.25" x 48.25"

HOLE

- D: 14" x W: 7"
- · Fill with 40 lbs. "ready to use" cement

TOTAL SHIP WEIGHT: 15 LBS. (MOUNTING HARDWARE INCLUDED)







DOGIPOT_® MOUNTING POST (ITEM 1302)

SPECIFICATION & INSTALLATION SHEET

INSTALLATION INSTRUCTIONS

- 1. Select a good visible spot where you want to install the **DOGIPOT**_® mounting post.
- 2. Insert the mounting post (2" x 2" x 4') approx. 12" into a 14" deep by 6" diameter hole filled with a 40 lb. bag of "ready to use" concrete mix. To stabilize the post while cementing, place a rod, bolt or other device through the two bottom holes, prior to inserting into the ground and cementing. Level the post in a straight vertical position and let concrete dry for at least 12 hours.
- 3. After concrete is dry, post should be sturdy and sticking 36" out of the ground.

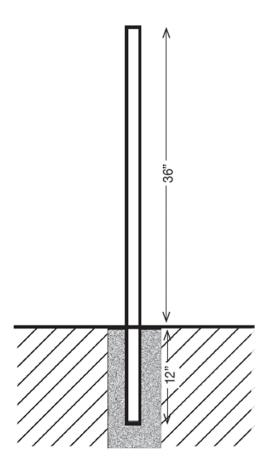
SPECIFICATIONS

- H: 4' X W: 2" X D: 2"
- 12 gauge galvanized steel
- · Weight: 9 lbs.
- Shipping carton: 2.25" x 2.25" x 48.25"

HOLE

- D: 14" x W: 7"
- Fill with 40 lbs. "ready to use" cement

TOTAL SHIP WEIGHT: 9 LBS.







DOGIPOT® Single Roll Dispensers



Aluminum Single Roll Dispenser

- #1004-1
- Measures 9" W x 3 ¼" H x 3 ¼" D
- For Indoor Use
- Forest Green
- 12 Gauge Powder Coated Aluminum
- One Roll Of Litter Bags #1402
- Mounting Hardware Of Two Screws And Anchors

Poly Single Roll Dispenser

- #1008-1
- Measures 9" W x 3 ¼" H x 3 ¼" D
- For Indoor Use
- Forest Green
- One Roll Of Litter Bags #1402
- Mounting Hardware Of Two Screws And Anchors



The Ideal Tool For Every Private Household Place Them Where You Need Them Garage - Motor Home - Right Next To Your Leash

Roll Of Litter Bags

- #1402
- 200 Bags Per Roll (400 Bags)
- 8" Wide x 13" Tall
- Perforated Bag Separation
- Opaque Green



Approximate Shelf Life: 1 Year Storage Recommendations[‡]:

- Keep In Original Packaging
- Keep In A Controlled Environment
- Do Not Exceed 86 °F (30 °C)
- Do Not Store In Direct Sunlight
- Use Prior To Use-By Date



Refill Litter Bags

- Single Roll #1402
- 10 Roll Case #1402-10
- 20 Roll Case #1402-20
- 30 Roll Case #1402-30





DOGIPOT® Pet Signs #1203 - #1204

On Leash Pet Sign

- #1203
- Pet Waste Transmits Disease
- Leash And Clean Up After Your Pet
- Please Keep This Area Clean
- Measures 18" H x 11.5" W
- Reflective 14 Gauge Aluminum
- Forest Green On White
- Mounting Hardware Not Included



#1203



Off Leash Pet Sign

- #1204
- Pet Exercise Area
- Pets Must Be Controlled At All Times
- Please Clean Up After Your Pet
- Measures 18" H x 11.5" W
- Reflective 14 Gauge Aluminum
- Forest Green On White
- Mounting Hardware Not Included



PET EXERCISE



#1204





Header Pak Bag Dispenser Conversion Kit #1002HP-CK









Conversion Kit #1002HP-CK

- Header Pak Lid With Decal, Lock And Two Keys #1002HP-L
- 3-Prong Bag Holder #1002HP-H













Tel: 314-770-1500 Fax: 314-291-7667





Client Information Shipping Address:

	Accessories And Replace	ement Pa	ırts			
Model #	Product Name	Price Ea	Quantity	Total	Billing Address: (If Dif	ferent)
1102	Set Of 2 Keys For Aluminum Junior	\$3.00		\$	7	
1105	Lock With 2 Keys For Aluminum Junior	\$12.00		\$	1	
1102	Set Of 2 Keys For Aluminum Mini Junior	\$3.00		\$	1	
1105	Lock With 2 Keys For Aluminum Mini Junior	\$12.00		\$	1	
1102	Set Of 2 Keys For Aluminum Header Pak Junior	\$3.00		\$	1	
1111	Lock With 2 Keys For Aluminum Header Pak Junio			\$	Email Address:	
1109	Set Of 2 Keys For Poly Junior	\$3.00		\$	1	
1107	Lock With 2 Keys For Poly Junior	\$12.00		\$	1	
1102	Set Of 2 Keys For Aluminum DogValet	\$3.00		\$	Contact Number:	
1106	Lock With 2 Keys For Aluminum DogValet	\$12.00		\$		
1102	Set Of 2 Keys For Poly DogValets	\$3.00		\$]	
1103	Lock With 2 Keys For Poly DogValets	\$12.00		\$	Payment Me	thod:
1619	Maintenance Spray Paint	\$5.95		\$	Check Number	
DECAL HP	Header Pak Junior Dispenser Decal 9" W X 7.5" H	\$5.95		\$]	
DECAL V	Aluminum DogValet Decal 16" W x 9.5" H	\$5.95		\$	Card Number	
DECAL J	Junior Dispenser Decal 9" W X 8.25" H	\$5.95		\$	1	
1509	Set Of Aluminum DogValet Rubber Side Flaps	\$10.00		\$	Exp Date:	CVS Code:
1203	On Leash Sign 18" H x 11.5" W	\$25.00		\$	1	
1204	Off Leash Sign 18" H x 11.5" W	\$25.00		\$	1	
1304	8' Composite Green Telescopic Post	\$69.95		\$	Notes:	
1302	4' Galvanized Steel Post	\$39.00		\$	1	
1301-P	8' Galvanized Steel Telescopic Post	\$69.95		\$	1	
1307	1 ³ / ₄ " Rain Cap	\$9.95		\$	1	
1307	2" Rain Cap	\$9.95		\$	4	
1310	Mobile Mounting Base	\$359.99		\$	4	
1305	Cast Iron Pedestal Post Base	\$215.00		\$	=	
1306	Flat Concrete Post Base	\$69.00		\$	╡	
1008-1	Poly Single Roll Dispenser	\$15.95		\$	1	
1208	Poly Trash Receptacle Quantity Of 1-30	\$85.00		\$	┪	
1208	Poly Trash Receptacle Quantity Of 31-60	\$80.00		\$	1	
	<u> </u>			\$	Chinain - C	
1208	Poly Trash Receptacle Quantity Of 61+	\$75.00			Shipping C	
1004-1	Aluminum Single Roll Dispenser	\$19.95		\$	Over 250 Lbs Must	Be Quoted
1206A-L	Aluminum Trash Receptacle Quantity Of 1-30	\$199.00		\$	Purchasing \$	Shipping \$
1206A-L	Aluminum Trash Receptacle Quantity Of 31-60	\$189.00		\$	\$0 To \$10	\$3.00
1206A-L	Aluminum Trash Receptacle Quantity Of 61+	\$179.00		\$	\$10.01 To \$23	\$7.00
1206-L	Steel Trash Receptacle Quantity Of 1-30	\$179.00		\$	\$23.01 To \$100	\$12.00
1206-L	Steel Trash Receptacle Quantity Of 31-60	\$169.00		\$	\$100.01 To \$220	\$29.00
1206-L	Steel Trash Receptacle Quantity Of 61+	\$159.00		\$	\$220.01 To \$300	\$40.00
1210-N	Lid For New Style Trash Receptacle (Has Notch)	\$15.00		\$	\$300.01 To \$350	\$45.00
1210-O	Lid For Old Style Trash Receptacle (No Notch)	\$15.00		\$	\$350.01 To \$400	\$55.00
1002-L	Aluminum Jr Lid W/Decal, Lock And Set Of 2 Keys			\$	\$400.01 To \$450	\$60.00
1007-I	Poly Junior Insert With Lock And Set Of 2 Keys	\$44.00		\$	\$450.01 To \$500	\$70.00
1007-0	Poly Junior Outer Shell Only	\$25.00		\$	\$500.01 To \$600	\$80.00
	Header Pak Conversion Kit A	And Pieces			\$600.01 To \$700	\$90.00
1002HP-CK	Header Pak Bag Dispener Conversion Kit	\$65.00		\$	\$700.01 To \$800	\$95.00
	Header Pak Jr Lid W/Decal, Lock And Set Of 2 Key	ys \$44.00		\$	\$800.01 To \$900	\$100.00
	Replacement 3-Prong Bag Holder	\$21.00		\$	\$900.01 To \$1000	\$110.00
	ontinental USA Must Be Quoted	Ite	m Subtotal:	\$	\$1000.01 To \$1100	\$135.00
Seller Not Respor	ibl- F Cost D-l	Shipping (Use Ch	art On Left)	\$	Over \$1100.01	\$160.00
1	isible For Customs Delays	Stubbing (ose cu	urt On Lerty	<u> </u>	O V C I O T T T T T T T T T T T T T T T T T T	7100.00
Clients Are Respo	nsible For Customs Delays nsible For All Brokerage Fees And Custom Charges		le (7.613%)			\$100.00





DOGIPOT® Pet Products



Adjustable Diner

- Three Sizes Available
- Chestnut/Russet Color
- Adjusts To Two Heights
- Tray Made With Durable Eco Flex® Material
- Two Stainless Steel Drop-In Bowls
- Entire Unit Dishwasher Safe

Small

- #1704-S
- Open 16.5" L x 8.1" W x 5.5" H
- Folded 3.125" H
- Bowls Hold 12 FL OZ

Medium

- #1704-M
- Open 19.7" L x 9.4" W x 7.5" H
- Folded 3.125" H
- Bowls Hold 24 FL OZ

Large

- #1704-L
- Open 22.4" L x 11.0" W x 10.6" H
- Folded 3.125" H
- Bowls Hold 48 FL OZ

Large

- #1703-L
- 38.5" L x 31" W x 35" H
- Recommended For Pets Up To 100 Lbs.
- Door Opening: 14" L x 18" W

Extra Large

- #1703-XL
- Recommended For Pets Up To 200 Lbs.
- Door Opening: 16" L x 19.5 W



Bunkhouse

- Two Sizes Available
- · Natural Color With Green Trimming
- Made Of Eco Flex ® 100% Recycled Non-Toxic, Wood Poly-Fiber Blend
- Weather-Resistant, Moisture-Proof
- Will Not Fade, Warp, Split Or Twist
- Elevated Floor With Adjustable Ventilation
 44" L x 35.5" W x 38" H
- Simple, No-Tool Assembly Construction
- 5 Year Warranty



Two-In-One Table Crate

- Two Sizes Available
- Expresso Color
- 5 Year Warranty
- Made Of Eco Flex ® 100% Recycled Non-Toxic, Wood Poly-Fiber Blend

Medium

- #1702-M
- 29.5" L x 21" W x 25" H

Large

- #1702-L
- 35.5" L x 24" W x 28" H



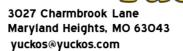
Large Dog Bowl

- #1702-L
- Green 'Bone' Print
- 10" Wide And 2.5" Deep
- Dishwasher Safe
- Non-Toxic Recycled Plastic
- Fade, Chip And Scratch Resistant
- Rubber Grips On Bottom
- Holds 32 FL OZ (1 QT)

Artificial Dog Poop

- #1901
- Each One Varies
- 3" W x 1.5" H





Tel: 314-770-1500 Fax: 314-291-7667





Client Information Shipping Address:

Pet Products Order Form

		• • • • • • • • • • • • • • • • • • • •			
	Bunk House	Billing Address: (If Different)			
Model #	Product Name	Price Ea	Quantity	Total	
1703-L	Large Bunkhouse	\$199.99		\$	
1703-XL	Extra Large Bunkhouse	\$249.99		\$	
	Two-In-One Table Crate				
Model #	Product Name	Price Ea	Quantity	Total	
1702-M	Medium Table Crate In Espresso	\$199.99		\$	Email Address:
1702-L	Large Table Crate In Espresso	\$249.99		\$	
	Adjustable Diner				
Model #	Product Name	Price Ea	Quantity	Total	Contact Number:
1704-S	Small Adjustable Diner In Chestnut	\$26.99		\$	
1704-M	Medium Adjustable Diner In Chestnut	\$32.99		\$	
1704-L	Large Adjustable Diner In Chestnut	\$39.99		\$	Payment Method:
	Dog Bowl				Check Number
Model #	Product Name	Price Ea	Quantity	Total	
1701-L	Large Dog Bowl - Green Bone Print	\$12.99		\$	Card Number
Artificial Dog Poop					
Model #	Product Name	Price Ea	Quantity	Total	Exp Date: CVS Code:
1901	Two Piles Of Artificial Dog Poop	\$6.00		\$	
		Ite	n Subtotal:	Ś	

Shipping (Use Chart On Left) SNotes:
MO Sales Tax, If Applicable (7.613%)

Total: \$







Shipping Cost				
Over 250 Lbs Must Be Quoted				
Purchasing \$	Shipping \$			
\$0 To \$10	\$3.00			
\$10.01 To \$23	\$7.00			
\$23.01 To \$100	\$12.00			
\$100.01 To \$220	\$29.00			
\$220.01 To \$300	\$40.00			
\$300.01 To \$350	\$45.00			
\$350.01 To \$400	\$55.00			
\$400.01 To \$450	\$60.00			
\$450.01 To \$500	\$70.00			
\$500.01 To \$600	\$80.00			
\$600.01 To \$700	\$90.00			
\$700.01 To \$800	\$95.00			
\$800.01 To \$900	\$100.00			
\$900.01 To \$1000	\$110.00			
\$1000.01 To \$1100	\$135.00			
Over \$1100.01	\$160.00			

Orders Outside Continental USA Must Be Quoted
Seller Not Responsible For Customs Delays
Clients Are Responsible For All Brokerage Fees And Custom Charges
All Returns Are Subject To 20% Restocking Fee And All Shipping Paid By Purchaser

Frequently Asked Questions

Pollution Questions

Q: Why Should You Pick Up Dog Waste?

First, It Is The Law In Virtually All Areas That Dog Owners Must Pick Up After Their Dogs. Both Litter Control Laws And Or "Pooper Scooper" Ordinances Require This And Most Require Fines To The Dog Owners For Non Compliance.

Second, The Presence Of Dog Waste That Is Not Picked Up Is A Nuisance To Other Dogs And People That Want To Use These Same Dog-Friendly Areas. No One Wants To See, Smell Or Step In Dog Waste.

Third And Most Importantly, Dog Waste Is A Serious Pollutant And Health Hazard. It Contains Numerous Pathogens Which Are Dangerous To Both Humans And Dogs Who Come In Direct Contact With It.

Dogipot® Product Questions

Q: What Is The Size Of The Dogipot® Smart Liter Pick Up Bags™?

Dogipot® Smart Litter Pick Up Bags™ Are 8" Wide By 13" Tall. This Size Is Large Enough To Handle Picking Up In Virtually All Situations But Not Too Large Where The Customer Is Paying For Unnecessary Material And Extra Product That Is Needlessly Disposed Of In Landfills.

Q: How Should I Store My Dogipot® Smart Liter Pick Up Bags™ And Smart Liter Trash Bags™?

- Keep In Original Dogipot® Box And Packaging
- Keep In Controlled Environment Prior To Use Not To Exceed 30°C Or 86°F
- Avoid Storage In Direct Sunlight
- Use Prior To "Use By"
- ‡ Failure Of The Above Will Reduce The Shelf-Life And May Adversely Impact The Performance Characteristics Of These Bags And Void Any Warranty.

Q: What Quantities Do Dogipot® Smart Litter Pick Up Bags™ Come In?

Dogipot® Smart Litter Pick Up Bags™ Come In Two Types: The Most Popular Boxed-Rolls And Our Header Paks (I.E., Hanging Bags). Each Boxed Roll Contains 200 Bags And Can Be Purchased In In Any Quantity, But Come In Convenient 10-Roll, 20-Roll And 30-Roll Cases. Each Case Of Header Pak Bags Contains 20 Cards Of 100 Bags Each.

Q: Is There More Waste With Roll Bags Than Hanging Bags?

Despite Some Claims From Companies Which Heavily Promote Hanging Bags, Numerous Observation And Usage Studies Have Shown That There Is No Additional Waste With Rolled Bags Over Hanging Bags. Most Studies Showed That Pick Up Rates Were Actually Better With Rolled Bags Because Dog Owners Who Happened To Take An Additional Bag From The Dispenser, Used It When They Were Not Conveniently Close To A Dispenser. Fortunately, Dogipot® Offers Both Rolled And Hanging Bags For Our Customers' Convenience And Preference.

Q: Do Dogipot® Bags Fit Other Brands Of Dispensers?

Dogipot® Was The First Major Brand On The Market Beginning In 1994. Most Competitors Have Modeled Their Dispensers And Products After Dogipot®. However, Though They Have Imitated Dogipot® They Certainly Have Not Duplicated Dogipot®. Thus, Dogipot's® Smart Litter Pick Bags™ Fit In All Major Brand Rolled And Hanging Dispensers.

Q: How Many Bags Do Dogipot® Dispensers Hold?

All Dogipot® Dispensers And DogValets® Conveniently Hold 400 Bags.

Q: How Many Dispensers/Pet Stations And Dogipot® Smart Litter Pick Up Bags™ Do I Need?

The Amount Of Dispenser Units And Associated Dogipot® Smart Litter Pick Bags™ Will Vary Depending On The Location And Expected Dog Traffic. Installing Enough Dispensers In The Right Locations Within In Dog-Friendly Areas Is Critical To Maximize Usage And Increase Pick Up Rates. The Locations Should Be In Places Where Most Dog Owners Will Walk By (E.G., Entrance To Park Area) And At Reasonable Distances Apart So A Dispenser Is Never Too Far Apart To Retrieve A Pick Up Bag. A Good Starting Estimate Of The Needed Litter Pick Up Bags Would Be At Least 1.5 Rolls Or 3 Header Paks Per Month Per Dispenser. Monitoring Usage From There Will Indicate Whether Usage Is Greater And More Bags Or Less Bags Are Needed Each Month. Never Hesitate To Contact Yucko's For Assistance In Determining Your Product Needs.

Ordering Questions

Q: What Is The Shipping Policy?

Orders Processed By 10:30 CST Will Usually Be Shipped Out That Day, Or By The Next Business Day.

Q: Where Does My Order Ship From?

Your Order Will Usually Be Shipped From Either Orlando, Florida, Or Phoenix, Arizona

Warranty

DOGIPOT, Inc 2 Year Limited Warranty

DOGIPOT. Warrants To The Original Consumer Purchaser That Our DOGIPOT. Brand Products Will Be Free From Defects In Material Workmanship Under Normal Use For A Period Of Two (2) Years From The Date Of Purchase.

DOGIPOT. May Elect To Repair Or Replace Any Defective DOGIPOT. Product Covered By Our Warranty. Our Warranty Does Not Cover Defects Caused By Misuse, Abuse, Vandalism, Negligence, Alterations, Environmental Conditions, Or Improper Installation, Storage And Handling.

This Warranty Is Only Valid In The United States Of America. Some States Do Not Allow Limitations On How Long An Implied Warranty Lasts Or The Exclusion Of Incidental Or Consequential Damages, So The Above Limitations Or Exclusions May Not Apply. This Warranty Gives You Specific Legal Rights, And You May Also Have Other Rights Which Vary From State To State.

To Obtain Performance Under This Warranty, The Purchaser Must Contact The DOGIPOT_® Distributor In From Whom They Purchased The Product And Report, In Writing, All Defects Claimed. If You Have Difficulty Obtaining Assistance, Write To: DOGIPOT 2100 Principal Row, Suite 405, Orlando, FL 32837.

Terms And Conditions

All Sales Are Final
All Orders Must Be Inspected Day Of Delivery For Damages/Loss/Etc
And

Reported By The Next Day For Claims To Be Filed With The Delivering Carrier Yucko's Is Not Responsible For Damages/Loss/Etc. Resulting From The Delivering Carrier

Your Order Will Usually Be Shipped From Either Orlando, Florida Or Phoenix, Arizona

Orders Processed By 10:30 AM CST Will Usually Be Shipped Out That Day Or By The Next Business Day



The Smart Solution to Dog Pollution.